
CEILING SOLUTIONS

USG MIDDLE EAST CEILINGS CATALOGUE 2023

©2023 Factory of USG Middle East LTD. Co. All rights reserved.








Our mission is to deliver innovation that helps you work smarter, do more, and build better. Architects and construction companies need safer, faster, and less costly ways to build. Building owners need better running buildings with lower operating costs. And the need for sustainable construction to address global environmental challenges is growing fast. That's why throughout USG Middle East's history, we have continually developed innovative wall and ceiling products and systems for our

With over 35 years of experience, we are a premier acoustic panel and specialty ceilings innovator that enhances the overall aesthetic of our customers' projects. Our portfolio includes Specialty Ceilings, Drywall Ceilings, Wood Wool Ceilings, Soft Fiber Ceilings, Mineral Fiber Ceilings, Gypsum Ceilings Tiles as well as both standard and seismically rated suspension systems.



WWW.USGME.COM

Visit USG Middle East's website for new system designs, solutions, and latest product offerings.

Now you can plan and visualize your project, get a quote, and place your order through USGme.com

Visit USG Middle East's social media and digital platforms to stay updated on all our solutions and designs. **Follow us on:**



6

, F

GYPSUM CEILING TILES SOFT FIBER CEILING Th_ 渕 -**MOOD WOOL CEILING**




TABLE OF CONTENTS

USG Middle East is the regional leader in manufacturing ceiling suspension systems and is a recognized innovator in developing acoustical and gypsum panels as well as specialty ceiling systems. At USG Middle East, we believe that Ceiling products should not only bring your vision to life but should also enhance and inspire while reducing the building industry's impact on the environment.

USG Middle East Ceiling Solutions offers an extensive line of acoustical panels, suspension systems, integrated ceiling systems, and specialty ceiling systems. All USG Middle East Ceiling products are built to provide flexible design, easy installation, and outstanding performance.

l	Page		Page						
Introduction	3	History of innovation							
Overview		Sustainable Ceilings Acoustical Performance Safe Systems							
Celebretto® Metal Ceiling Solutions	38 42 46	Hook-On Corridor System - Hook On Island Hook On Intersecto Linear Track Torsion Spring Strip Ceiling Paraline Baffles Crossing Baffles	54 58 62 68 70 74 78 80	Quadra Cell Metal Canopies Expanded Metal Mesh Ceiling Snap-In (Hinge Down) Geometrix Allure Lay-In Metal Ceiling Clip-In Metal Ceiling					
Acoustical Drywall Ceiling	92 96 100 104 106 108 110 112	Monosilent Monolithic Acous Skyrock® Ecoblock - R6 Skyrock® Ecoblock - R12 Skyrock® Ecoblock - R8-15-20 Skyrock® Ecoblock - Q3	insemble™ Monolithic Acoustical Ceiling Ionosilent Monolithic Acoustical Ceiling kyrock® Ecoblock - R6 kyrock® Ecoblock - R12 kyrock® Ecoblock - R8-15-20 kyrock® Ecoblock - Q3 kyrock® Ecoblock - Q9						
Skynest® Wood Wool	111 120 124 126	Skynest [®] Wood Wool Baffles Skynest [®] Wood Wool Canopi Skynest [®] Wood Wool Susper Skynest [®] Wood Wool Ceiling	ies nded Ce						
Soft Fiber Ceiling	134	Stone Wool Louna™ Baffle Louna™ Elegant Louna™ Elite Louna™ Natural	142 146 148	Louna™ Hygiene Louna™ Hi CAC Louna™ Hi CAC Black					
	150 156 158		162 166	Halcyon™ Healthcare Halcyon™ Black					
	168	Soft Fiber Ceiling Finish Opt	tions						

	Page		Page				
Mineral Fiber Ceiling	172 174 176 178 180 182 184 186 190 194 198	Athena Auratone Designer Series Clean Room™ Cross Fissured Favia Favia Acoustic Glacier™ Logix Olympia™ Olympia Micro™ Omni	200 204 206 208 210 212 214 216 218 222 224	Radar [™] Cer Sandrift [™] Skylite Aco Skylite Clea Sonata Sonata Hea Sparta Taiga Taiga Hygie Taiga Perfo	ustic an Ilthcare ene		
Gypsum Ceiling Tiles	230 232 234 236 238 240 242 242	Soundblock - R6 Soundblock - R8-15-20 Soundblock - Q3 Soundblock - Q9 Soundblock - Q12 Painted Shades Soundblock Perforation Pat	terns				
Suspended Ceiling Grid	250 252 254 256 258 260 262 264 266 268 269 270 272 273 275 277 278 286 287	Soundblock Perforation Patterns DONN® Brand DXF® FINELINE® Suspension System DONN® Brand DXI® IDENTITEE® Suspension System DONN® Brand DX®/DXL® T24 Fire Rated Suspension DONN® Brand DX®/DXL® T15 Centricitee Fire Rated DONN® Brand DX®/DXL® T35 Centricitee Fire Rated DONN® Brand DX®/DXH® 33 T24 Suspension System DONN® Brand Quadra T24 Safe Ceiling Carrier Suspension Accessories Rod Hangers and Adjustable Spring T for Clip-In Metal Ceiling Acoustical Ceiling Tiles Edge Details Installing DONN® Brand Acoustical Suspension System Installing DONN® Brand Acoustical Suspension System DONN® Suspension Ceiling Loadings DONN® Suspension Ceiling Seismic Solutions Category C Alternate Seismic Application Category C Standard Seismic Application					
Additional Resources	290 292 304 306 308 311 314	Ceilings Acoustical Performa Acoustical Ceiling Packaging Suspended Ceiling Grid Pack Warranty Terms and Conditions Ceiling Products 30-Year Lim Ceiling Panel Maintenance G	aging hited Wa	arranty			

Radar™ Radar™ Ceramic Sandrift™ Skylite Acoustic Skylite Clean Sonata Sonata Healthcare Sparta Taiga

ension System ension System ted Suspension System

tee Fire Rated Suspension System

pension System ng Carrier and Adjustable Butterfly Clips

spension System spension System, Lay-on spension System, Clip-in

GREAT SOLUTIONS START FROM HERE



environmental practices.

GREENGUARD

GREENGUARD Certification Program is for Products that have scientifically been proven to meet many of the world's most rigorous third-party chemical emissions standards, helping to improve indoor air quality. By choosing products with GREENGUARD Certification, you are creating a healthier indoor environment for your home, office, or institution and reducing chemical exposure. USG Middle East's Ceiling Systems are certified as GREENGUARD Gold as per the UL 2818 – 2013 Gold Standard for Chemical Emissions for Building Materials, Finishes, and Furnishings.

SUSTAINABLE CEILINGS

GREEN

MANUFACTURING

ENVIRONMENTAL

The Environmental Product Declaration (EPD) relies on the

business transactions with clients who are focused on sustainable

Since adhering to the ISO series 14040, we have improved our

goals for sustainability and demonstrated our commitment to

sound environmental practices and our customers.

assessment tool—following ISO series 14040—to provide information on a number of environmental impacts of a product over its life cycle. EPD's are primarily intended to facilitate

PRODUCT DECLARATION

Flexible and scalable production options with quicker delivery

chain costs, energy consumption and transportation. USG ME is

an excellent source of ceiling solutions for the regional community

helping the environment with lesser emissions and energy usage.

We care about earth: we provide green and sustainable products.

time. Our regional manufacturing facilities reduce the supply

HIGH RECYCLED

CONTENT

Classified as containing greater than 50% total recycled content. Total recycled content is based on product composition of post-consumer and pre-consumer (postindustrial) recycled content per Federal Trade Commission Environmental Marketing Guides (FTC guidelines).

Most of USG Middle East's Mineral Fiber products can be produced with HRC formulas for optimized recycled content to help maximize LEED[®] recycled content contribution.



Thermal Resistance is a material's resistance to the flow of heat. For insulation purposes, high "R" values are the most desirable. The R-value is measured at an average temperature of 24°C (75°F) for each panel. The R-Value of our ceiling panels is a combination of thermal conductivity, measured according to norms EN12667 & ASTM C518, and the thickness of the material.

The thermal conductivity of our Mineral Fiber Materials wet felted is up to λ =0.057 W/mK, λ = 0.034 W/mK for our Fiberglass base materials, λ = 0.036 W/mK for our Stonewool base materials, and λ = 0.066 W/mK for our Skynest* Woodwool base materials. The smaller the λ -value, the better the thermal insulation of the material.

The U-value (Thermal Transmittance) is the inverse of the R-value (Thermal Resistance). However, the U-value takes into account the whole system to evaluate heat loss and should not be calculated as a single component.

We produce and promote ceiling systems to help enhance thermal resistance performance reducing the overall energy consumption optimizing the LEED[®] contribution.



LIGHT REFLECTANCE

Ceiling systems are a key element of energy conservation. A well-designed ceiling with high light reflectance improves space illumination, which means fewer light fixtures, reduced electrical light output, lower maintenance costs, and reduced cooling costs. Ceilings with high light reflectance, which reflect up to 90% of the light back into space, can reduce energy consumption by up to 20%.

PEFC FSC CERTIFIED FSC FOR FSC AND PEFC

The Forest Stewardship Council (FSC) and The Programme for the Endorsement of Forest Certification (PEFC) set standards for responsible forest management. Both the FSC and PEFC aim to protect forests for future generations by ensuring sustainable harvest levels and regeneration after harvest, and through conservation initiatives that protect biodiversity, soil, and water quality. USG Middle East Wood Wool systems are FSC and PEFC certified.

ASSURING BALANCED ACOUSTICS SOLUTIONS



sound)

ACOUSTICAL

consider when designing a building:

ventilation equipment, etc.).

sound insulation.

parameters can be defined.

sound)/(incident sound)

sound absorption.

PERFORMANCE

A special acoustic design is needed to create a suitable space for

certain planned functions. There are two sound-related factors to

• Choose quiet equipment (e.g., elevators, pumps, heating, and

• Reduce sound in the building by means of room acoustics and

It is important not to confuse the terms sound insulation and

Sound may be absorbed, transmitted, or reflected, Within a

The proportion which is reflected, absorbed, or transmitted depends on the shape of the material hit by the sound wave and the frequency of the sound. Based on this, three acoustical

• Absorption coefficient, α_{u} = (absorbed sound + transmitted

• Reflection coefficient, α_{R} = (reflected sound)/(incident sound)

• Transmission coefficient, α_{τ} = (transmitted sound)/ (incident

absorbed, and some will be transmitted through it.

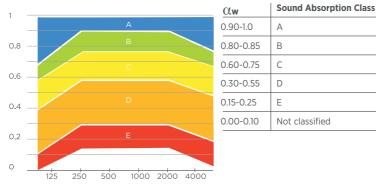
room's boundary-such as a roof, floor, or wall-is hit by a sound

wave, some of the sound's energy will be reflected, some will be

SOUND ABSORPTION (NRC, αw)

Noise Reduction Coefficient (NRC and $\alpha \textbf{w})$ measures sound absorption.

0.70 means the material absorbs 70% of sound waves transmitted to the ceiling panel. This is important to consider when planning acoustics within a confined area. NRC tests are conducted according to ASTM C423, which is the Standard Test Method for Sound Absorption and Sound Absorption Coefficients by the Reverberation Room Method.





Ceiling Attenuation Class (CAC) and Double Pass Sound Attenuation (Dnfw) apply to the sound attenuation of acoustical ceilings with a shared plenum between horizontally adjacent spaces and a common void above them.

A value of under 25dB is considered low, while a value of 35dB and above is exceptional. CAC tests are conducted per ASTM E1414 and classified per ASTM E413—the Standard Test Method for Airborne Sound Attenuation between rooms sharing a common ceiling plenum. ASTM E413 is a classification for rating Sound Insulation.

SOUND TRANSMISSION CLASS (STC) WEIGHTED SOUND REDUCTION INDEX (Rw)

Rw and STC are widely used to measure the level of soundinsulating abilities of walls, floors, windows, and doors. They are expressed in decibels (dB). The higher Rw or STC figures, the better the sound isolation.



REVERBERATION TIME

The length of time sound reverberates within a space indicates how long acoustic energy remains in it. It is usually defined as the time for the acoustic intensity to decrease by a factor of one million.

Sound absorption is directly related to reverberation time and is calculated using a formula called the Sabine formula. Reverberation time is dependent on the size and shape of the space and the amount, quality, and positioning of absorbing surfaces within the space. The more sound absorption in the room, the lower the reverberation time will be.

391



ADVANCED SOLUTIONS TO PROTECT YOU



SAFE SYSTEMS



Flame Spread Classification

Interior wall and ceiling materials are classified in accordance with ASTM E84 or UL 723. Such interior finishing materials are grouped according to their flame spread and smoke-development indexes.

Classification	Flame Spread Index (FSI)	Smoke Development Index (SD)
Class 1 or A	0-25	450 maximum
Class 2 or B	26-75	450 maximum
Class 3 or C	76-200	450 maximum

Reaction To Fire Classification

The material reaction to fire is defined by Euro classes A1 to F. Classification is based on the tendency of a material to avoid flashover or promote flashover. Non-combustible materials and products (A1 and A2) will not cause flashover.

USG ME Mineral Fiber products are classified in Euro class A2-s1, d0 (as per EN ISO 13501-1 classification), which means they do not contribute to fire. The reaction to fire performance is tested in accordance with EN 13501-1:2007+A1: 2009.

Fire Behavior	Example	Smoke Production	Flaming Droplets
A1, A2	Mineral Fiber, Stone wool,	s1 (least	d0 (no burning
	Mineral Wool, Gypsum board	smoke)	droplets)
В	Painted gypsum board		
С	Gypsum board with wallpaper	s2	d1
D	Wood	s3	d2
E	Fire-retardant EPS		
F	Non-tested materials, EPS		
٨٥ د	1 40		

AZ SI UU

1 2 3

1. Main class

2. Smoke production

3. Occurrence of flaming droplets/particles

Fire Resistance

Fire separating elements, such as fire walls and floor structures, are tested and evaluated in accordance with ASTM E 119 (Fire Tests of Building Construction and Materials).

ASTM E119 is an assembly test, not a product test carried out in full scale. The Fire-Resistance Rating of a Ceiling Assembly (ANSI UL 263 – ASTM E119 and NFPA 251) represents the degree to which (measured in hours) the entire assembly, not individual components, withstands fire and high temperatures.



USG ME's ceiling panels do not contain asbestos, carcinogens, mutagens, or toxic substances.

Our ceiling products are classified and certified to have low impact on indoor air quality. Even when installed in a fully furnished room with little fresh air, the concentration of VOCs and Formaldehyde are well below accepted standards.



Our ceiling panels support healthy environments in all healthcare facilities according to the most stringent international standards:

Antibacterial Coating

Antimicrobial coating will provide lasting protection against microbes, harmful bacteria, mold, and fungus—ultimately helping to minimize stains, bad odors, and material degradation. Antimicrobial coating is more durable and lasts longer by making your ceiling systems less susceptible to mold growth and associated odors.

Clean Room Classification*

We provide ceiling panels Classified as Clean Room ISO 4 and ISO 5 as per ISO 14644-1

* Clean Room™ Classification

FED STD 2	09D/209E	ISO 14644-1	Industry App	lication Areas		
English	Metric	ISO Class				
-	-	1				
-	-	2				
1	M1.5	3	Micro-			
10	M2.5	4	electronics			
100	M3.5	5				
1,000	M4.5	6		Pharmaceutical	Electronics	
10,000	M5.5	7			and Food	Auto
100,000	M6.5	8				and S
-	-	9				



Water Absorbance

As per a project request, we provide a layer of absorbent material on our ceiling panels to resist a moderate amount of dripping water for up to 2 hours.

FGI Guidelines

The Facility Guidelines Institute (FGI) is a non-profit organization that works to develop guidelines for designing and building hospitals and other healthcare facilities. USG Middle East has developed a selected ceiling systems that follow the latest FGI requirements.

Mold Prevention

Almost all of USG Middle East's ceiling panels are rated a 10 as per the ASTM D3273 scale for mold prevention applications.





The Celebretto® product line offers an extensive array of acoustical panels, suspension systems, and integrated ceiling systems. All USG ME metal ceiling solutions are manufactured to provide flexible design, easy installation, and outstanding performance. The Celebretto[®] line aims to bring visions to life while reducing the building industry's impact on the environment.

options!

CELEBRETTO[®] METAL CEILING SOLUTIONS

Turn your visions into reality with the Celebretto product line. Immerse yourself in a world of unparalleled design





- Concealed suspension ceiling system with a variety of configurations that can fit any contemporary interior design.
- All panels are demountable without the need for special tools, allowing easy access to plenum for simple maintenance.
- Configurable panel sizes and layouts offer the designer more freedom with their design.

APPLICATIONS

- Airports
- Train stations
- Commercial spaces
- Offices
- Lounges
- Open halls

A1 Pattern** with Acoustic 0.70 0.95 0.75 0.75 0.80 0.80 0.75 Fleece A1 Pattern** with Infill*** 0.70 0.90 1.0 1.0 1.0 1.0 1.0 1.0

Calculated to ASTM C 423-01
 A1 Pattern: Diagonal Pattern. Hole Size Dia: 1.8mm, Open Area: 20%
 Infill: Acoustic Fleece and 30mm Soft Fiber with Aluminium Foil





HOOK-ON



HOOK-ON



HOOK-ON METAL CEILING ACOUSTICAL PERFORMANCE USG Middle East supplies metal ceiling panels with a range of acoustical performance to meet the needs of all kinds of projects. A variety of sound-absorbing backing options are available with performance up to 1.0 NRC and 34dB CAC. Consult with the USG Middle East technical team for further guidance.

PATTERN	OPEN AREA%	CELEBRETTO [®] METAL CEILING INFILL OPTIONS	CAC	
A1	20%	Acoustic fleece	-	0.75
A1	20%	19mm Soft Fiber infill	-	0.90
A1	20%	15mm Mineral Fiber infill	32	-
A1	20%	Acoustic fleece with 30mm Stone Wool & 19mm Mineral Fiber infill	32	0.90
A1	20%	Acoustic fleece with 25mm Glass Wool & 12mm Gypsum infill	30	0.85
A1	20%	Acoustic fleece with 30mm Stone Wool & Aluminum Foil	34	1.00
B2	16%	Acoustic fleece	-	0.60
15D	22%	Acoustic fleece	-	0.60
15D	22%	Acoustic fleece with 30mm Stone Wool & Aluminum Foil	30	0.80
15E	11%	Acoustic fleece	-	0.65
15E	11%	Celebretto Metal Ceiling with acoustic fleece and 30mm Stone Wool & Aluminum Foil	27	0.80
7E	1%	Celebretto Metal Ceiling with acoustic fleece	-	0.65
7E	1%	Celebretto Metal Ceiling with acoustic fleece and 30mm Stone Wool & Aluminum Foil	26	0.90

• A1 Pattern: Diagonal Pattern, Hole Size Dia 1.8mm

B2 Pattern: Even Pattern, Hole Size Dia 2.5mm
15D Pattern: Diagonal Pattern, Hole Size Dia 1.5mm

INFILL OPTIONS*

Plain



* Additional backer options available for NRC and CAC enhanced total acoustical performance



15E Pattern: Even Pattern, Hole Size Dia 1.5mm
7E Pattern: Even Pattern, Hole Size Dia 0.75mm

CELEBRETTO[®] CORRIDOR SYSTEM - HOOK ON



VISIT USGME.COM TO ORDER SAMPLES



FEATURES AND BENEFITS

- Free span solution eliminates the need for threaded rods and vertical hangers.
- Quick installation.
- Ideal for corridors that have condensed MEP fixtures.
- Total access to ceiling void allowing easy maintenance.

APPLICATIONS

- Airports
- Hospitals
- Schools
- Business & residential towers
- Hotels

						2000		NRC*	
Absorption	A1 Pattern** with Acoustic Fleece	0.70	0.95	0.75	0.75	0.80	0.80	0.75	
Absol	A1 Pattern** with Infill***	0.70	0.90	1.0	1.0	1.0	1.0	1.0	
onnd	* Calculated to ASTM C 42								

** AI Pattern: Diagonal Pattern. Hole Size Dia: 1.8mm, Open Area: 20% *** Infill: Acoustic Fleece and 30mm Soft Fiber with Aluminium Foil





CORRIDOR SYSTEM - HOOK ON

CORRIDOR CEILING SYSTEM COMPONENTS



SYSTEM DRAWINGS



1 Corridor Ceiling Panel 2 Angle Bar 3 J profile 4 Z Profile

SYSTEM SPECIFICATION

Galvanized Steel: Type V Aluminium: Type VII Stainless Steel: Type VI Pattern: A, C, G Thickness Powder coat finish: 0.6mm – 1.4mm Wooden finish: 0.6mm Panel Height 40mm up to 200mm Panel Width 200 to 600mm Panel Length Up to 2400mm

Material Classification

Edge (optional) 3mm black gasket Light Reflectance Coefficient [LR] Based on the finish color and perforation

pattern, LR up to 0.82 Color Standard colors are RAL 9016, RAL 9006 and RAL 9010.

upon request

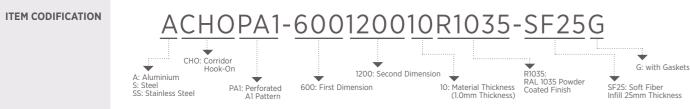
Other RAL colors are available upon

request. Wooden patterns are available

Surface Burning Characteristics per ASTM E 84 Class A

Additional Information • Thickness depends on panel sizes and

- project requirements
- Consult USG ME for other panel widths



CORRIDOR SYSTEM - HOOK ON



CORRIDOR SYSTEM-HOOK ON METAL **CEILING ACOUSTICAL** PERFORMANCE


USG Middle East supplies metal ceiling panels with a range of acoustical performance to meet the needs of all kinds of projects. A variety of sound-absorbing backing options are available with performance up to 1.0 NRC and 34dB CAC. Consult with the USG Middle East technical team for further guidance.

PATTERN	OPEN AREA%	CELEBRETTO [®] METAL CEILING INFILL OPTIONS	CAC	
A1	20%	Acoustic fleece	-	0.75
A1	20%	19mm Soft Fiber infill	-	0.90
A1	20%	15mm Mineral Fiber infill	32	-
A1	20%	Acoustic fleece with 30mm Stone Wool & 19mm Mineral Fiber infill	32	0.90
A1	20%	Acoustic fleece with 25mm Glass Wool & 12mm Gypsum infill	30	0.85
A1	20%	Acoustic fleece with 30mm Stone Wool & Aluminum Foil	34	1.00
B2	16%	Acoustic fleece	-	0.60
15D	22%	Acoustic fleece	-	0.60
15D	22%	Acoustic fleece with 30mm Stone Wool & Aluminum Foil	30	0.80
15E	11%	Acoustic fleece	-	0.65
15E	11%	Celebretto Metal Ceiling with acoustic fleece and 30mm Stone Wool & Aluminum Foil	27	0.80
7E	1%	Celebretto Metal Ceiling with acoustic fleece	-	0.65
7E	1%	Celebretto Metal Ceiling with acoustic fleece and 30mm Stone Wool & Aluminum Foil	26	0.90

A1 Pattern: Diagonal Pattern, Hole Size Dia 1.8mm
B2 Pattern: Even Pattern, Hole Size Dia 2.5mm
15D Pattern: Diagonal Pattern, Hole Size Dia 1.5mm

INFILL OPTIONS*

Plain




* Additional backer options available for NRC and CAC enhanced total acoustical performance



• 15E Pattern: Even Pattern, Hole Size Dia 1.5mm • 7E Pattern: Even Pattern, Hole Size Dia 0.75mm





FEATURES AND BENEFITS


- Featuring a concealed island suspension ceiling system with special design configurations.
- All island panels are demountable without the need for special tools, allowing easy access to plenum for simple maintenance.
 Configurable panel sizes and layouts offer the designer more
- freedom with their design.

APPLICATIONS

- Airports
- Train stations
- Commercial spaces
- Offices
- Lounges
- Open halls
- Hotel lobbies

A1 Pattern** with Acoustic 0.70 0.95 0.75 0.75 0.80 0.80 0.75 Fleece
 Freece
 A1 Pattern** with Infill***
 0.70
 0.90
 1.0
 1.0
 1.0
 1.0
 1.0

Calculated to ASTM C 423-01
 A1 Pattern: Diagonal Pattern. Hole Size Dia: 1.8mm, Open Area: 20%
 Infill: Acoustic Fleece and 30mm Soft Fiber with Aluminium Foil



CELEBRETTO®-ISLAND HOOK-ON

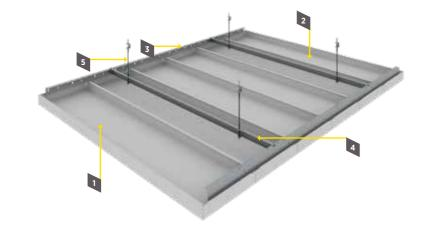
ISLAND HOOK-ON



ISLAND HOOK-ON CEILING SYSTEM COMPONENTS



SYSTEM DRAWINGS



1 Island Hook on panel 2 Island Hook on Panel End 3 J Profile 4 Primary Channel 5 Hanging System

SYSTEM SPECIFICATION

ITEM CODIFICATION

Galvanized Steel: Type V Aluminium: Type VII Stainless Steel: Type VI Pattern: A, C, G **Thickness** Powder coat finish: 0.6mm – 1.4mm Wooden finish: 0.6mm **Panel Height** 40mm up to 200mm **Panel Width** 200mm to 600mm

Material Classification

Panel Length Up to 2400mm Edge (optional) 3mm black gasket Color

Standard colors are RAL 9005, RAL 9006, RAL 9016. Other RAL colors are available upon

request. Light Reflectance Coefficient [LR] Based on the finish color and perforation

Surface Burning Characteristics per ASTM E 84

• Thickness depends on panel sizes and


Consult USG ME for other panel widths

Additional Information

project requirements

Class A

pattern, LR up to 0.82



ISLAND HOOK-ON



ISLAND HOOK-ON METAL CEILING ACOUSTICAL PERFORMANCE USG Middle East supplies metal ceiling panels with a range of acoustical performance to meet the needs of all kinds of projects. A variety of sound-absorbing backing options are available with performance up to 1.0 NRC and 34dB CAC. Consult with the USG Middle East technical team for further guidance.


PATTERN	OPEN AREA%	CELEBRETTO* METAL CEILING INFILL OPTIONS	CAC	
A1	20%	Acoustic fleece	-	0.75
A1	20%	19mm Soft Fiber infill	-	0.90
A1	20%	15mm Mineral Fiber infill	32	-
A1	20%	Acoustic fleece with 30mm Stone Wool & 19mm Mineral Fiber infill	32	0.90
A1	20%	Acoustic fleece with 25mm Glass Wool & 12mm Gypsum infill	30	0.85
A1	20%	Acoustic fleece with 30mm Stone Wool & Aluminum Foil	34	1.00
B2	16%	Acoustic fleece	-	0.60
15D	22%	Acoustic fleece	-	0.60
15D	22%	Acoustic fleece with 30mm Stone Wool & Aluminum Foil	30	0.80
15E	11%	Acoustic fleece	-	0.65
15E	11%	Celebretto Metal Ceiling with acoustic fleece and 30mm Stone Wool & Aluminum Foil	27	0.80
7E	1%	Celebretto Metal Ceiling with acoustic fleece	-	0.65
7E	1%	Celebretto Metal Ceiling with acoustic fleece and 30mm Stone Wool & Aluminum Foil	26	0.90

A1 Pattern: Diagonal Pattern, Hole Size Dia 1.8mm
B2 Pattern: Even Pattern, Hole Size Dia 2.5mm

• 15D Pattern: Diagonal Pattern, Hole Size Dia 1.5mm

INFILL OPTIONS*


Plain



* Additional backer options available for NRC and CAC enhanced total acoustical performance




15E Pattern: Even Pattern, Hole Size Dia 1.5mm
7E Pattern: Even Pattern, Hole Size Dia 0.75mm











- Modern modular design, configurable options.
- Crossing panel can be aligned with partitions.
- Crossing Panel width is adjustable from narrow to wide.
- The crossing box adds continuity and a special appearance to the ceiling design.
- All panels are demountable allowing easy access to plenum. • Easy service integration.

APPLICATIONS

- Public areas
- Reception
- Lobbies
- Office spaces
- Libraries
- Lecture halls
- Airports

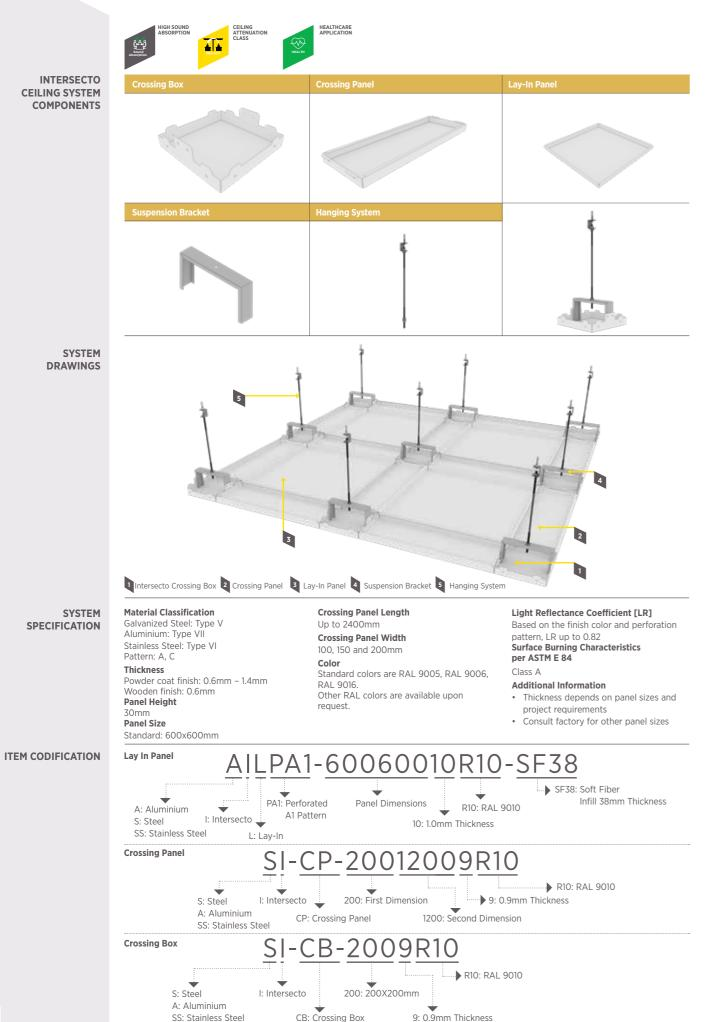
A1 Pattern** with Infill*** 0.50 0.60 0.65 0.75 0.70 0.70 0.70

Calculated to ASTM C 423-01
 A1 Pattern: Diagonal Pattern. Hole Size Dia: 1.8mm, Open Area: 20%
 Infill: Acoustic Fleece and 30mm Soft Fiber

30



INTERSECTO



INTERSECTO

INTERSECTO METAL

PERFORMANCE

INFILL OPTIONS*

CEILING ACOUSTICAL



technical team for further guidance.



* Additional backer options available for NRC and CAC enhanced total acoustical performance



USG Middle East supplies metal ceiling panels with a range of acoustical performance to meet the needs of all kinds of projects. A variety of sound-absorbing backing options are available. Consult with the USG Middle East

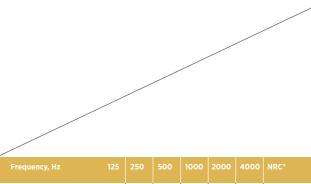
ορτιο			CAC	
			35	0.70
	Acoustic Fleece and Soft Fiber	Acoustic Fleece and Mineral Fib		
		<		











180,

(D)

asorption	A1 Pattern** with Acoustic Fleece	0.70	0.95	0.75	0.75	0.80	0.80	0.75
ADSO	A1 Pattern** with Infill***	0.70	0.90	1.0	1.0	1.0	1.0	1.0

Calculated to ASTM C 423-01
 A1 Pattern: Diagonal Pattern. Hole Size Dia: 1.8mm, Open Area: 20%
 Infill: Acoustic Fleece and 30mm Soft Fiber with Aluminium Foil

FEATURES AND BENEFITS

- Modular design, configurable options.
- Linear track channel can be aligned with partitions.
- Linear track channel width is adjustable from narrow to wide. • All panels are demountable without the need for special tools,
- allowing easy access to plenum.
- Easy service integration.

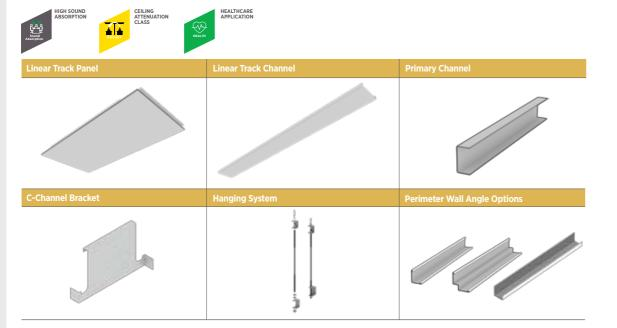
APPLICATIONS

- Large office spaces
- Train stations
- Universities Airports
- Executive offices




LINEAR TRACK

LINEAR TRACK SYSTEM COMPONENTS



SYSTEM DRAWINGS



1 Linear Track Panel 2 Linear Track Channel 3 C-Channel Bracket 4 Primary Channel 5 Hanging System 6 Perimeter Wall Angle

SYSTEM SPECIFICATION

Aluminium: Type VII Stainless Steel: Type VI Pattern: A, C, G Thickness Powder coat finish: 0.6mm - 1.4mm Wooden finish: 0.6mm Panel Height 30mm to 50mm Linear Track Width 100mm/150mm/200mm/250mm/300mm

Material Classification

Panel Width

200mm to 600mm

Galvanized Steel: Type V

Panel Length Up to 2400mm Edge (optional) 3mm black gasket

Light Reflectance Coefficient [LR] Based on the finish color and perforation pattern, LR up to 0.82 Color Standard colors are RAL 9016, RAL9006 and RAL9010. Other RAL colors are available upon request

Wooden patterns are available upon

request

Surface Burning Characteristics per ASTM E 84

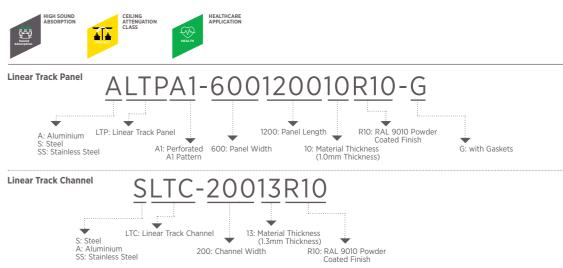
Additional Information

- and project requirements

Class A

- Thickness depends on panel sizes
- Consult factory for other panel widths

LINEAR TRACK



LINEAR TRACK METAL CEILING ACOUSTICAL PERFORMANCE


ITEM CODIFICATION

USG Middle East supplies metal ceiling panels with a range of acoustical performance to meet the needs of all kinds of projects. A variety of sound-absorbing backing options are available with performance up to 1.0 NRC and 34dB CAC. Consult with the USG Middle East technical team for further guidance.

PATTERN	OPEN AREA%	CELEBRETTO [®] METAL CEILING INFILL OPTIONS	CAC	
A1	20%	Acoustic fleece	-	0.75
A1	20%	19mm Soft Fiber infill	-	0.90
A1	20%	15mm Mineral Fiber infill	32	-
A1	20%	Acoustic fleece with 30mm Stone Wool & 19mm Mineral Fiber infill	32	0.90
A1	20%	Acoustic fleece with 25mm Glass Wool & 12mm Gypsum infill	30	0.85
A1	20%	Acoustic fleece with 30mm Stone Wool & Aluminum Foil	34	1.00
B2	16%	Acoustic fleece	-	0.60
15D	22%	Acoustic fleece	-	0.60
15D	22%	Acoustic fleece with 30mm Stone Wool & Aluminum Foil	30	0.80
15E	11%	Acoustic fleece	-	0.65
15E	11%	Celebretto Metal Ceiling with acoustic fleece and 30mm Stone Wool & Aluminum Foil	27	0.80
7E	1%	Celebretto Metal Ceiling with acoustic fleece	-	0.65
7E	1%	Celebretto Metal Ceiling with acoustic fleece and 30mm Stone Wool & Aluminum Foil	26	0.90

• B2 Pattern: Even Pattern, Hole Size Dia 2.5mm • 15D Pattern: Diagonal Pattern, Hole Size Dia 1.5mm

INFILL OPTIONS*




* Additional backer options available for NRC and CAC enhanced total acoustical performance



• 7E Pattern: Even Pattern, Hole Size Dia 0.75mm

Acoustic Fleece and Soft Fiber	Acoustic Fleece and Mineral Fiber





FEATURES AND BENEFITS

- Featuring a concealed suspension ceiling system with a variety of configurations that can fit any contemporary interior design. • All panels are demountable allowing easy access to plenum for
- easy maintenance.
- Configurable panel sizes and layouts, allowing the designers flexibility in their design.
- Available in two standard designs: triangular and rectangular.

APPLICATIONS

- Airports
- Train stations
- Commercial spaces
- Offices
- Lounges
- Open halls
- Restaurants

	/						
Frequency, Hz	125	250	500	1000	2000	4000	NRC*
A1 Pattern** with Acoustic Fleece	0.70	0.95	0.75	0.75	0.80	0.80	0.75
A1 Pattern** with Infill***	0.70	0.90	1.0	1.0	1.0	1.0	1.0
* Calculated to ASTM C 12	7 01						

Calculated to ASTM C 423-01
 AI Pattern: Diagonal Pattern. Hole Size Dia: 1.8mm, Open Area: 20%
 Infill: Acoustic Fleece and 30mm Soft Fiber with Aluminium Foil



TORSION SPRING





TORSION SPRING SYSTEM COMPONENTS



SYSTEM SPECIFICATION

SYSTEM

DRAWINGS

ITEM CODIFICATION

ATSPA1-TR-1100100010R10 A: Aluminium TS: Torsion Spring TR: Triangular 1000: Triangle Height S: Steel PA1: Perforated 1100: Triangle Base 10: AI Pattern 1100: Triangle Base 10: R10: RAL 9010 Powder Coated Finish • 10: Material Thickness (1.0mm Thickness)

TORSION SPRING




TORSION SPRING METAL CEILING ACOUSTICAL PERFORMANCE

USG Middle East supplies metal ceiling panels with a range of acoustical performance to meet the needs of all kinds of projects. A variety of sound-absorbing backing options are available with performance up to 1.0 NRC and 34dB CAC. Consult with the USG Middle East technical team for further guidance.

PATTERN	OPEN AREA%	CELEBRETTO [®] METAL CEILING INFILL OPTIONS	CAC	
A1	20%	Acoustic fleece	-	0.75
A1	20%	19mm Soft Fiber infill	-	0.90
A1	20%	15mm Mineral Fiber infill	32	-
A1	20%	Acoustic fleece with 30mm Stone Wool & 19mm Mineral Fiber infill	32	0.90
A1	20%	Acoustic fleece with 25mm Glass Wool & 12mm Gypsum infill	30	0.85
A1	20%	Acoustic fleece with 30mm Stone Wool & Aluminum Foil	34	1.00
B2	16%	Acoustic fleece	-	0.60
15D	22%	Acoustic fleece	-	0.60
15D	22%	Acoustic fleece with 30mm Stone Wool & Aluminum Foil	30	0.80
15E	11%	Acoustic fleece	-	0.65
15E	11%	Celebretto Metal Ceiling with acoustic fleece and 30mm Stone Wool & Aluminum Foil	27	0.80
7E	1%	Celebretto Metal Ceiling with acoustic fleece	-	0.65
7E	1%	Celebretto Metal Ceiling with acoustic fleece and 30mm Stone Wool & Aluminum Foil	26	0.90

A1 Pattern: Diagonal Pattern, Hole Size Dia 1.8mm
B2 Pattern: Even Pattern, Hole Size Dia 2.5mm
15D Pattern: Diagonal Pattern, Hole Size Dia 1.5mm


INFILL OPTIONS*



* Additional backer options available for NRC and CAC enhanced total acoustical performance



15E Pattern: Even Pattern, Hole Size Dia 1.5mm
7E Pattern: Even Pattern, Hole Size Dia 0.75mm




A1 Pattern** with Acoustic 0.70 0.95 0.75 0.75 0.80 0.80 0.75 Fleece A1 Pattern** with Infill*** 0.70 0.90 1.0 1.0 1.0 1.0 1.0 1.0 Calculated to ASTM C 423-01 A1 Pattern: Diagonal Pattern. Hole Size Dia: 1.8mm, Open Area: 20% Infill: Acoustic Fleece and 30mm Soft Fiber with Aluminium Foil

FEATURES AND BENEFITS

- New strip panels offer beautiful aesthetics and acoustics.
- Enhanced NRC performance with added acoustical backer. • Standard and customizable perforations are available to create numerous visual patterns and to help with acoustical performance.
- A variety of mounting arrangements are available to accommodate any installation requirements and conditions; concealed, closed gap and curved edges with filler strip

APPLICATIONS

- Corridors
- Commercial offices
- Public areas
- Reception
- Airport
- Restrooms



CELEBRETTO[®]

STRIP CEILING



Refer to Colors, Fi and Perforation Patterns Section




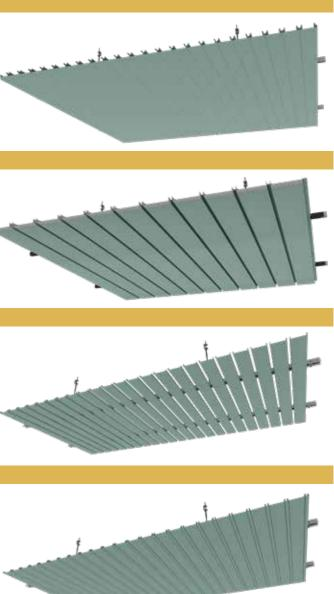
STRIP CEILING STRIP CEILING STRIP SYSTEM INFILL OPTIONS* Acoustic Fleece Diain COMPONENTS * Additional backer options available for NRC and CAC enhanced total acoustical performance SYSTEM STRIP DESIGNS DRAWINGS 80, 100, 150, 200mm 1 Panel 2 Carrying Channel 3 Hanging system CG20: CLOSED GAP 20MM SYSTEM Material Classification Panel Length Surface Burning Characteristics per ASTM E 84 SPECIFICATION Galvanized Steel: Type V Powder Coated: Up to 3.5M Aluminium: Type VII Prepainted and Wood Finish: Up to 6M Class A Stainless Steel: Type VI Panel Height Additional Information Pattern: G Refer to strip design drawing Thickness depends on panel sizes 80, 100, 150, 200mm Thickness Light Reflectance Coefficient [LR] and project requirements Prepainted Galvanized Steel: 0.5mm -Based on the finish color and perforation Consult factory for other panel widths 0.7mm pattern, LR up to 0.82 Prepainted Aluminium: 0.6mm - 1.0mm Color Powder Coated: 0.6mm – 1.0mm Standard colors are RAL 9016, RAL 9006 Wooden Finish: 0.6mm and RAL 9010. Panel Width Closed Gap 20mm Other RAL colors are available upon 80mm to 200mm request **CVD: CURVED EDGES ITEM CODIFICATION** AS-CG20-2007R16 200: Module Width Closed Gap 20mm A: Aluminium S: Steel m CLU: Conceased S: Strip Ceiling CVD: Curved Edges CVDF: Curved Edges with Filler (0.7mm Thickness) R16: RAL 9016 Powder Coated Finish 100mm STRIP METAL USG Middle East supplies metal ceiling panels with a range of acoustical performance to meet the needs of all CEILING ACOUSTICAL kinds of projects. A variety of sound-absorbing backing options are available with performance up to 1.0 NRC PERFORMANCE and 34dB CAC. Consult with the USG Middle East technical team for further guidance. **CVDF: CURVED EDGES WITH FILLER STRIP** A1 20% Acoustic fleece 0.75 A1 20% 19mm Soft Fiber infill 0.90 32 A1 20% 15mm Mineral Fiber infill -A1 20% Acoustic fleece with 30mm Stone Wool & 19mm Mineral Fiber infill 32 0.90 30 A1 Acoustic fleece with 25mm Glass Wool & 12mm Gypsum infill 0.85 20% A1 20% Acoustic fleece with 30mm Stone Wool & Aluminum Foil 34 1.00 B2 16% 0.60 Acoustic fleece 15D 22% Acoustic fleece 0.60 100mm 30 15D 22% Acoustic fleece with 30mm Stone Wool & Aluminum Foil 0.80 15E 11% 0.65 Acoustic fleece 27 15E 11% Celebretto Metal Ceiling with acoustic fleece and 30mm Stone Wool & Aluminum Foil 0.80 7E 0.65 1% Celebretto Metal Ceiling with acoustic fleece 7E 1% Celebretto Metal Ceiling with acoustic fleece and 30mm Stone Wool & Aluminum Foil 26 0.90 • A1 Pattern: Diagonal Pattern, Hole Size Dia 1.8mm • 15E Pattern: Even Pattern, Hole Size Dia 1.5mm

B2 Pattern: Even Pattern, Hole Size Dia 2.5mm

• 7E Pattern: Even Pattern, Hole Size Dia 0.75mm

• 15D Pattern: Diagonal Pattern, Hole Size Dia 1.5mm





CELEBRETTO[®] PARALINE BAFFLES



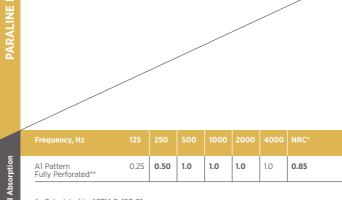
FEATURES AND BENEFITS

- Paraline baffles are metal baffles with easy access to enclosed plenum.
- Available in a wide range of system sizes with different baffles dimensions and finishes, as per a project's requirements.
- Unique modern look that fits any interior design concept.
- Available with an optional closing strip.
- Available in plain and perforated pattern for acoustic performance.
 Special design metal baffle integrated with linear strip ceiling to
- improve the space aesthetic and acoustic performance.
- Can be installed directly onto the existing ceiling or with hanging suspension system.


APPLICATIONS

- Entertainment
- Lobbies
- Restaurants
- Offices
- Transportation





* Calculated to ASTM C 423-01 ** Acoustic Fleece and 38mm Soft Fiber Infill







PARALINE BAFFLES



PARALINE BAFFLES **CEILING SYSTEM** COMPONENTS



SYSTEM DRAWINGS



Paraline Baffles 2 Metal Carrying Channel 3 Baffle Connecting Splice 4 Carrying Channel Connecting Splice 5 End Cap 6 Hanging System

SYSTEM SPECIFICATION

Aluminium: Type VII Stainless Steel: Type VI Pattern: A, C, G

Material Classification

Galvanized Steel: Type V

Thickness Powder coat finish: 0.6mm - 1.4mm Wooden finish: 0.6mm

Baffle Width 30mm/40mm/50mm/80mm/100mm/

150mm **Baffle Height**

50mm/80mm/100mm/150mm/200mm

ITEM CODIFICATION

Baffle Length Up to 2400mm Baffle Spacing (clear gap)

Min 30mm Light Reflectance Coefficient [LR]

Based on the finish color and perforation pattern, LR up to 0.82 Color Standard colors are RAL 9016, RAL 9006

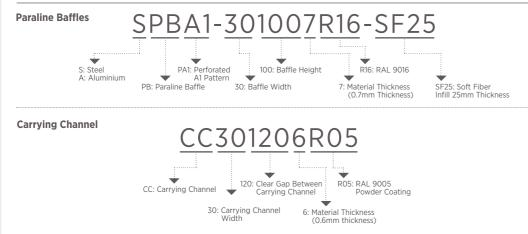
and RAL 9010. Other RAL colors are available upon

request

Surface Burning Characteristics per ASTM E 84

Class A Additional Information

- Recommended spacing is to be equal to the height of the baffle
- Thickness depends on panel sizes and project requirements
- Consult factory for other panel widths



PARALINE BAFFLES



PARALINE BAFFLES METAL CEILING ACOUSTICAL PERFORMANCE

INFILL OPTIONS*

WITH PLAIN BORDER


STANDARD

OPTIONAL FULLY PERFORATED


technical team for further guidance.

PATTERN	OPEN AREA%	CELEBRETTO [®] METAL CE	ILING INFILL
A1	20%	Paraline Baffles with 3	38mm Soft
A1 Patt	ern: Diagonal	Pattern, Hole Size Dia 1.8	3mm
Plain			Acoustic Fl

* Additional backer options available for NRC and CAC enhanced total acoustical performance



USG Middle East supplies metal ceiling panels with a range of acoustical performance to meet the needs of all kinds of projects. A variety of sound-absorbing backing options are available. Consult with the USG Middle East





CELEBRETTO[®] CROSSING BAFFLES





FEATURES AND BENEFITS


- Available in a wide range of system sizes with different baffles dimensions and finishes, as per a project's requirements.
- Unique modern look that fits any interior design concept.
- Available in plain and perforated pattern for acoustic performance.
- Special design metal baffle integrated with metal lay-in ceiling or mineral fiber ceiling to improve the space aesthetic and acoustic performance.

APPLICATIONS

- Airports
- Business & residential towers
- HotelsEntertainment Hallways
- Restaurants

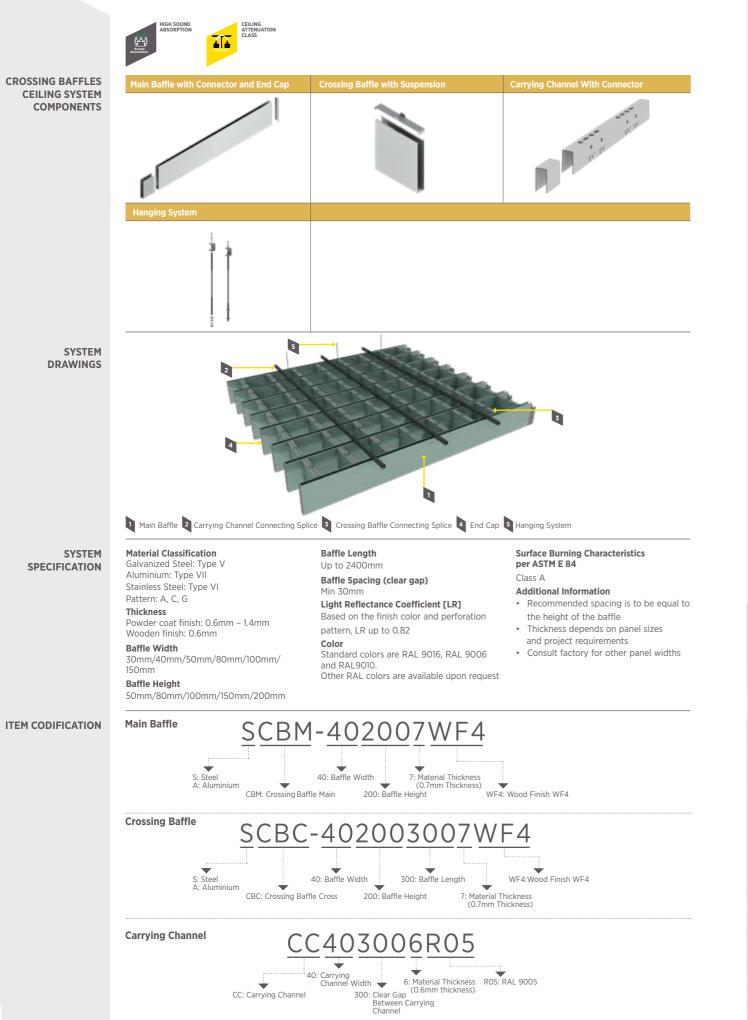
Frequency, Hz	125	250	500	1000	2000	4000	NRC*
A1 Pattern Fully Perforated**	0.25	0.50	1.0	1.0	1.0	1.0	0.85

* Calculated to ASTM C 423-01 ** Acoustic Fleece and 38mm Soft Fiber Infill





CROSSING BAFFLES



CROSSING BAFFLES




CROSSING BAFFLES METAL CEILING ACOUSTICAL PERFORMANCE

INFILL OPTIONS*

WITH PLAIN BORDER

STANDARD

OPTIONAL FULLY PERFORATED technical team for further guidance.



* Additional backer options available for NRC and CAC enhanced total acoustical performance



USG Middle East supplies Metal Ceiling panels with a range of acoustical performance to meet the needs of all kinds of projects. A variety of sound-absorbing backing options are available. Consult with the USG Middle East

L OPTIONS	CAC	NRC
t Fiber infill	-	0.85

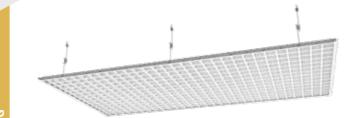


FEATURES AND BENEFITS

- Available in two main designs: T15 Lay-in ceiling and Trackless ceiling systems.
- Economical grade ceiling solution that meets all commercial design concepts.
- Easy integration with MEP services.Quick installation.
- Accessible ceiling panel for the T15 Lay-in.
- Wide variety of modules and sizes.
- Available in Y (pyramid) and U shape designs.

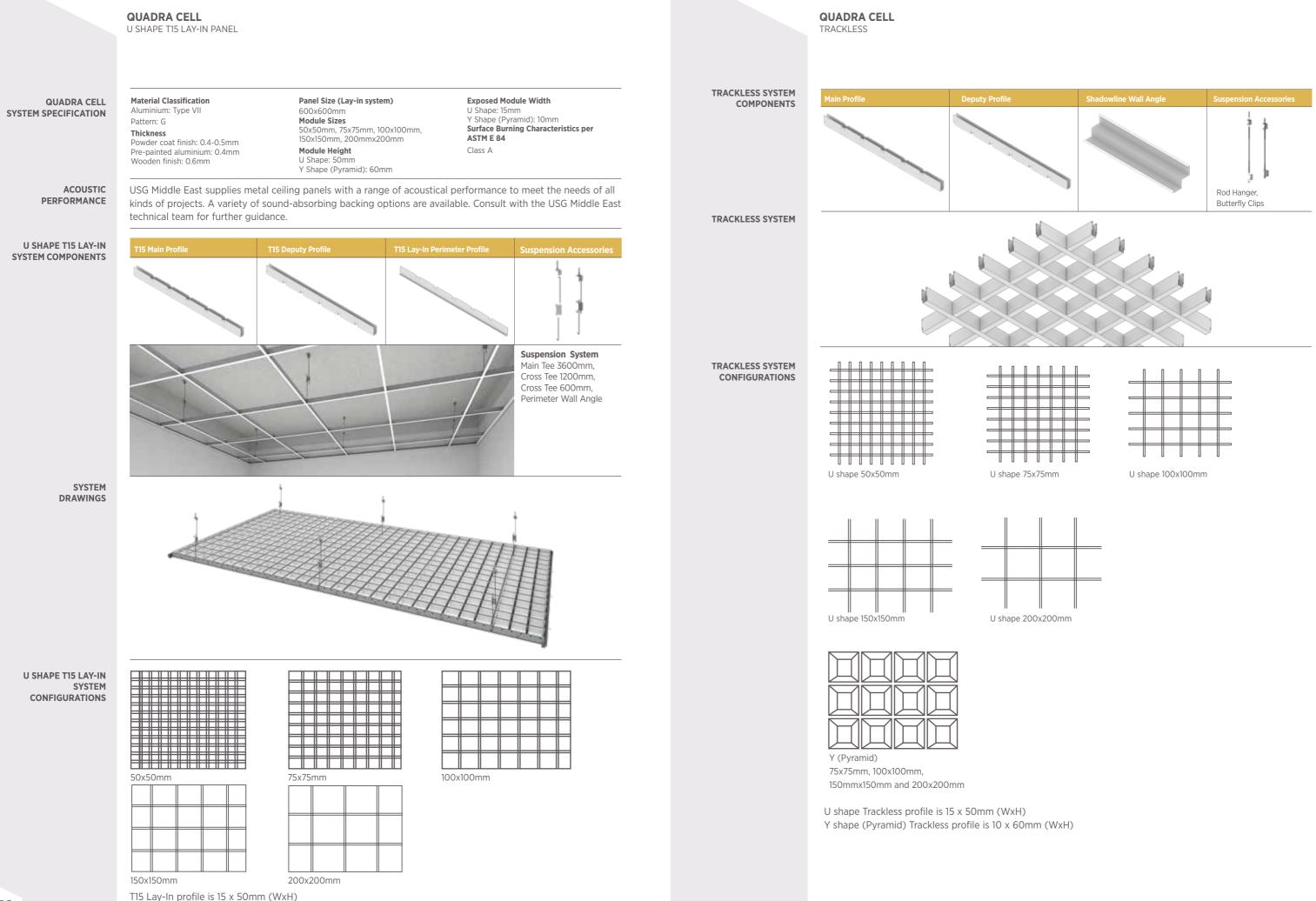
APPLICATIONS

- Airports
- Entertainment
- Restaurants
- Retail
- Shopping malls
- Electrical Rooms



Refer to Colors, and Perforation Patterns Section







muvi

FEATURES & BENEFITS


- Decorative floating elements, which can be configured to various shapes and sizes.
- Exceptional sound absorption with NRC values up to 0.90.
- Wide range of colors and finishes.
- Ideal for providing both visual accents and acoustical control.
- Easy to install.

APPLICATIONS


- Open-plenum areas
- Convention halls and concourses
- Reception and lobby areas
- Offices with indirect lighting
- Media rooms
- Libraries
- Restaurants
- Retail
- Hospitality

VISIT USGME.COM TO ORDER SAMPLES









ano in

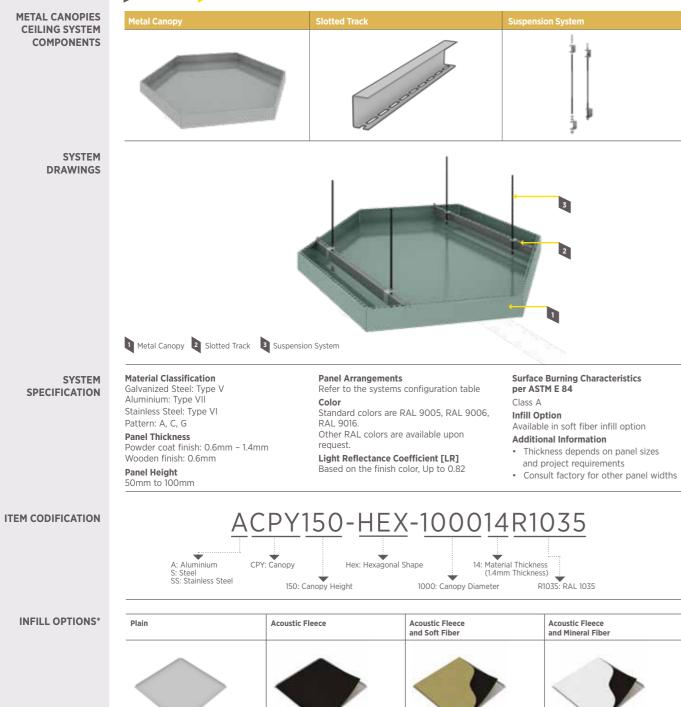
mawi

686

METAL CANOPIES



METAL CANOPIES **CEILING SYSTEM** COMPONENTS

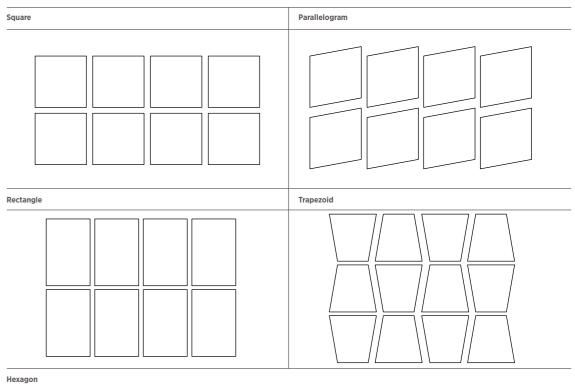


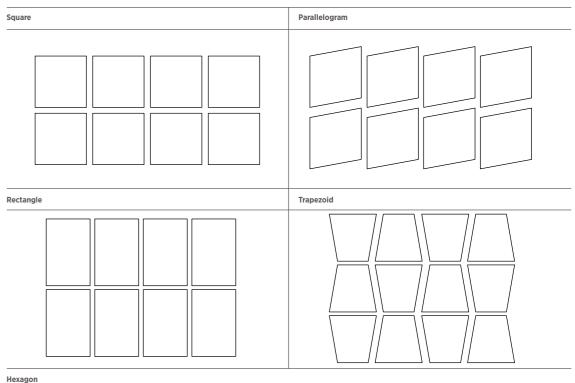
* Additional backer options available for NRC and CAC enhanced total acoustical performance

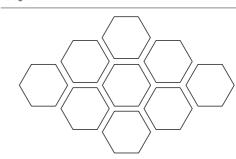
METAL CANOPIES



SYSTEMS **CONFIGURATIONS***







* Refer to USG Middle East technical team for size limitation and suspension accessories. Other configurations are available upon request.



CELEBRETTO[®] EXPANDED METAL MESH CEILING

Ø

FEATURES AND BENEFITS

• Expanded Metal Mesh ceilings are becoming widely popular amongst designers due to their raw industrial appearance.

R

- Improves the smoke extraction requirements.
- Mainly available in lay-on and hook-on systems.
- Available in many mesh patterns, colors, and with an optional acoustic infill to improve acoustic requirements.
- The mesh ceiling allows a more refined industrial look as well as an alternative option to exposed soffit.

APPLICATIONS

- Restaurant
- Public areas
- Reception
- Lobbies
- Office spaces
- Airport

VISIT USGME.COM TO ORDER SAMPLES





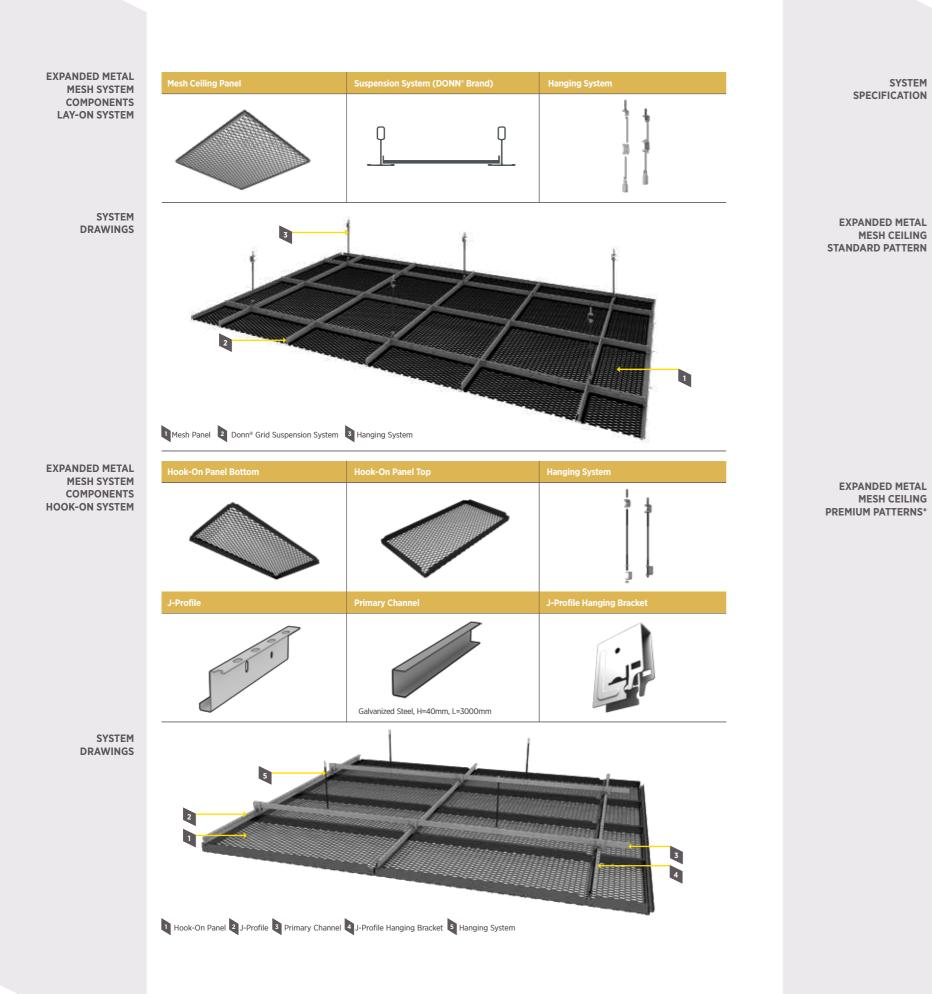




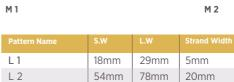
EXPANDED METAL MESH CEILING


EXPANDED METAL MESH CEILING

Material Classification



luminium: Type V attern: Z anel Size 00 x 300mm, 300 00 x 1500mm, 60 00 x 1200mm hickness 5mm-3mm) x 1200mm,		Lay Hoo Star RAL Oth requ Infil Soft
Pattern Name	S.W	L.W	Strand
S 1	17mm	35mm	5mm
S 2	25mm	62mm	5mm
\$1			S
S 1 Pattern Name	S.W	LW	
	s.w 30mm	L.W 31mm	Strand
Pattern Name			Strand 5mm 20mr





L 2

-

Height Lay-on: 20mm-30mm Hook-on: 40mm up to 200mm

rd colors are RAL 9005, RAL 9006,

AL colors are available upon

Additional Information • Thickness depends on panel sizes and project requirements


Class A

Consult factory for other panel sizes

Surface Burning Characteristics per ASTM E 84

fiber (optional) er Infill (optional)

Thickness	Open Area
1.5mm	54%
1.5mm	72%



S Mesh Pattern


Thickness	Open Area
2mm	61.30%
3mm	72.87%


the second s
AND AND ADD ADD ADD ADD
THEFT THE TAXABLE TO
AND REAL PROPERTY AND ADDRESS.
and the second se
the second se
NOT THREE TRACE THREE
the second se
and the second se
The second second second
the second se
the second se
the second s
the second contract the second
AND THE PARTY OF T
COMPANY AND ADDRESS OF ADDRESS OF ADDRESS ADDR
the second se
The second secon
and the second sec

 	_	
 _		

M Mesh Pattern

2mm 48.25%	
3mm 48.26%	





L Mesh Pattern

EXPANDED METAL MESH CEILING

EXPANDED METAL MESH CEILING


Pattern Name R 1	s.w 60mm	L.W 90mm	Strand Width 20mm	Thickness 3mm	Open Area 58.66%	
000	∞	$\overline{\mathbf{X}}$		2		
ÖÖÖ	ðð	81				
000	00	\sim		1		
∞	00	\sim		\leq		
∞	00	\propto	-2			
QQQ	QQ	24		\square		
	XX	531				
XXX	XX	XX.		1		
\times	$\times \times$	\mathbf{X}		<		
R 1			R Mesh Pa	attern		
Pattern Name	S.W	L.W	Strand Width	Thickness	Open Area	
G 1	10mm	35mm	5mm	2mm	64.93%	
G 2	20mm	70mm	10mm	2mm	54.73%	
G 3	30mm	105mm	20mm	3mm	51.10%	
						2223
			333			
			200			
			2323			
G 1			G 2			G 3
2		-				
	-					
G Mesh Pattern						
G Mesh Pattern Available upon rea	quest. Check v	with our teci	hnical team for l	ead time de	elivery.	
	quest. Check v	with our tec	hnical team for l	ead time de	livery.	

L.W / S.W ILLUSTRATION



ITEM CODIFICATION



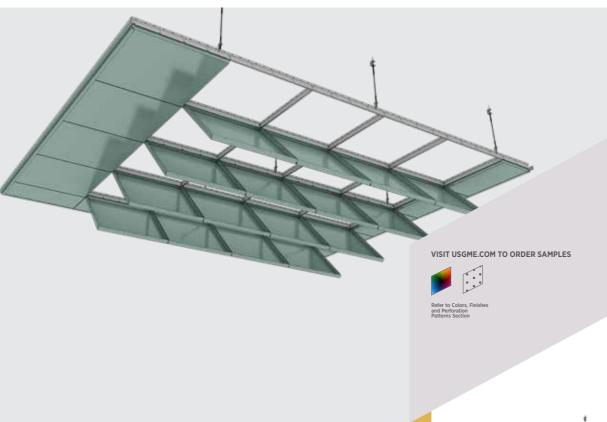


INFILL



Expanded Metal Mesh with Infill







A1 Pattern** with Acoustic 0.70 0.95 0.75 0.76 0.80 0.80 0.75

1.0 **1.0**

A1 Pattern** with Infill*** 0.70 0.90 1.0 1.0 1.0

** A1 Pattern: Diagonal Pattern. Hole Size Dia: 1.8mm, Open Area: 20% *** Infill: Acoustic Fleece and 30mm Soft Fiber with Aluminium Foil

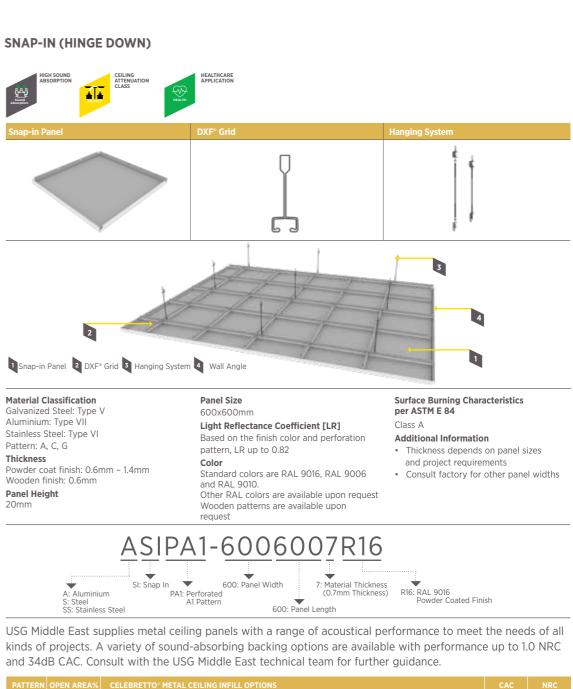
Calculated to ASTM C 423-01

FEATURES AND BENEFITS

- Fully accessible panelized cassette system.
- Acoustical performance utilizing perforations and sound absorbing infill materials.
- Standard and customizable perforations available to create visual patterns.
- Varied mounting arrangements available for various installation requirements.
- System to be installed with USG DONN® Brand DXF® FINELINE® acoustical suspension system.
- Class A per ASTM E84.

APPLICATIONS

- Interior ceilings applications
- Wall to wall ceilings
- Renovation and restoration projects
- New construction
- Downward accessible



PATTERN	OPEN AREA%	CELEBRETTO® METAL CEILING INFILL OPTIONS	CAC	
A1	20%	Acoustic fleece	-	0.75
A1	20%	19mm Soft Fiber infill	-	0.90
A1	20%	15mm Mineral Fiber infill	32	-
A1	20%	Acoustic fleece with 30mm Stone Wool & 19mm Mineral Fiber infill	32	0.90
A1	20%	Acoustic fleece with 25mm Glass Wool & 12mm Gypsum infill	30	0.85
A1	20%	Acoustic fleece with 30mm Stone Wool & Aluminum Foil	34	1.00
B2	16%	Acoustic fleece	-	0.60
15D	22%	Acoustic fleece	-	0.60
15D	22%	Acoustic fleece with 30mm Stone Wool & Aluminum Foil	30	0.80
15E	11%	Acoustic fleece	-	0.65
15E	11%	Celebretto Metal Ceiling with acoustic fleece and 30mm Stone Wool & Aluminum Foil	27	0.80
7E	1%	Celebretto Metal Ceiling with acoustic fleece	-	0.65
7E	1%	Celebretto Metal Ceiling with acoustic fleece and 30mm Stone Wool & Aluminum Foil	26	0.90

• A1 Pattern: Diagonal Pattern, Hole Size Dia 1.8mm B2 Pattern: Even Pattern. Hole Size Dia 2.5mm • 15D Pattern: Diagonal Pattern, Hole Size Dia 1.5mm

SNAP-IN SYSTEM COMPONENTS

> SYSTEM DRAWINGS

> > SYSTEM

SPECIFICATION


ITEM CODIFICATION

SNAP-IN METAL

PERFORMANCE

CEILING ACOUSTICAL





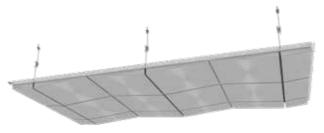
* Additional backer options available for NRC and CAC enhanced total acoustical performance

• 15E Pattern: Even Pattern, Hole Size Dia 1.5mm • 7E Pattern: Even Pattern. Hole Size Dia 0.75mm





VISIT USGME.COM TO ORDER SAMPLES



FEATURES AND BENEFITS

- Multiple panels depths lend new dimension to ceiling design • Panel depths of 7mm-200mm provide an array of possibilities for the architect.
- 600x600mm lay-in panels are compatible with USG Middle East DONN[®] brand suspension systems for T24 or T15.
- Plain or perforated panels.
- Available in custom colors for design versatility.
- Panel configuration available in flat panel and wedge panel.

APPLICATIONS

- All commercial applications
- Wall to wall ceilings
- Schools
- Executive offices
- Reception and lobby areas
- New construction or renovation

	Frequency, Hz	125	250	500	1000	2000	4000	NRC*
Absorption	A1 Pattern** with Acoustic Fleece	0.70	0.95	0.75	0.75	0.80	0.80	0.75
Absol	A1 Pattern** with Infill***	0.70	0.90	1.0	1.0	1.0	1.0	1.0
Ţ,								

Calculated to ASTM C 423-01
 A1 Pattern: Diagonal Pattern. Hole Size Dia: 1.8mm, Open Area: 20%
 Infill: Acoustic Fleece and 30mm Soft Fiber with Aluminium Foil



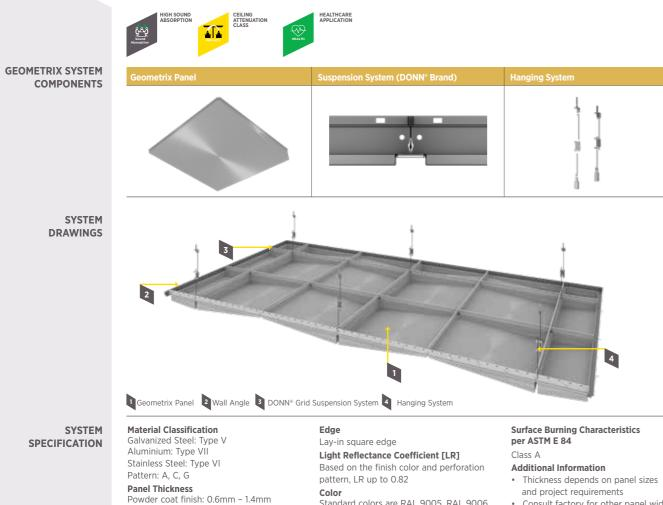
GEOMETRIX

Wooden finish: 0.6mm

Panel Depth (Height) 7mm - 200mm

Panel Size

600x600mm



RAL 9016.

request.

Consult factory for other panel widths

GEOMETRIX METAL CEILING ACOUSTICAL PERFORMANCE

USG Middle East supplies metal ceiling panels with a range of acoustical performance to meet the needs of all kinds of projects. A variety of sound-absorbing backing options are available with performance up to 1.0 NRC and 34dB CAC. Consult with the USG Middle East technical team for further guidance.


Standard colors are RAL 9005, RAL 9006,

Other RAL colors are available upon

PATTERN	OPEN AREA%	CELEBRETTO [®] METAL CEILING INFILL OPTIONS	CAC	
A1	20%	Acoustic fleece	-	0.75
A1	20%	19mm Soft Fiber infill	-	0.90
A1	20%	15mm Mineral Fiber infill	32	-
A1	20%	Acoustic fleece with 30mm Stone Wool & 19mm Mineral Fiber infill	32	0.90
A1	20%	Acoustic fleece with 25mm Glass Wool & 12mm Gypsum infill	30	0.85
A1	20%	Acoustic fleece with 30mm Stone Wool & Aluminum Foil	34	1.00
B2	16%	Acoustic fleece	-	0.60
15D	22%	Acoustic fleece	-	0.60
15D	22%	Acoustic fleece with 30mm Stone Wool & Aluminum Foil	30	0.80
15E	11%	Acoustic fleece	-	0.65
15E	11%	Celebretto Metal Ceiling with acoustic fleece and 30mm Stone Wool & Aluminum Foil	27	0.80
7E	1%	Celebretto Metal Ceiling with acoustic fleece	-	0.65
7E	1%	Celebretto Metal Ceiling with acoustic fleece and 30mm Stone Wool & Aluminum Foil	26	0.90

A1 Pattern: Diagonal Pattern, Hole Size Dia 1.8mm
B2 Pattern: Even Pattern, Hole Size Dia 2.5mm
15D Pattern: Diagonal Pattern, Hole Size Dia 1.5mm

15E Pattern: Even Pattern, Hole Size Dia 1.5mm
7E Pattern: Even Pattern, Hole Size Dia 0.75mm

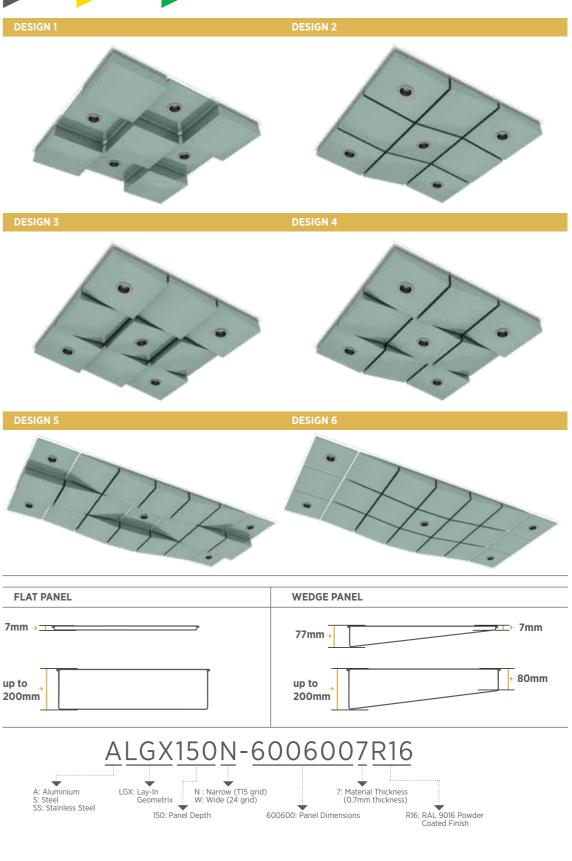


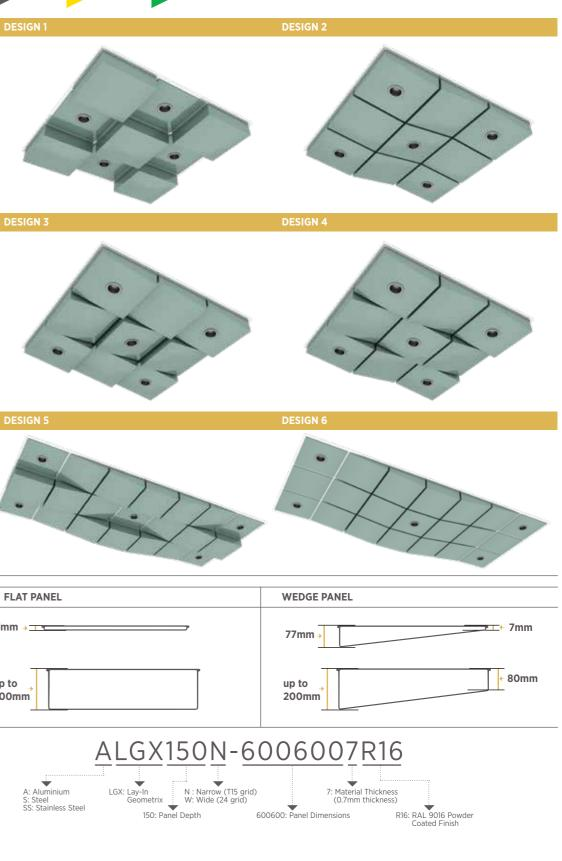
GEOMETRIX

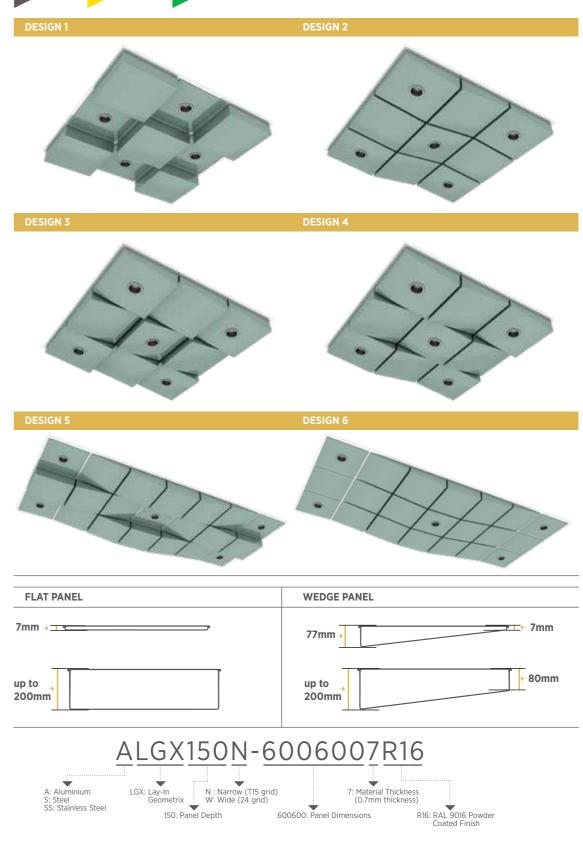
GEOMETRIX

DESIGNS









ITEM CODIFICATION

PANELS

CONFIGURATIONS

* Additional backer options available for NRC and CAC enhanced total acoustical performance





FEATURES & BENEFITS

- Allure is a distinctive ceiling solution that unlocks innovative design capabilities like multilayered solutions, impressive curvilinear designs, and multicolored options.
- Fashion your ceiling design into organic, complicated, and uninterrupted shapes that lie beyond the scope of any preconfigured architectural pattern and imprint it across your space.
- Scalable and seamless panel solutions.
- Growing range of patterns or customizable unique designs.

APPLICATIONS

- Hotel lobbies
- Restaurants
- Commercial spaces
- Offices
- Lounges
- Open halls
- Reception
- Corridors






USGME





ALLURE



SYSTEMS **CONFIGURATIONS***

LATCH




PANEL TYPES



LATCH Panel A Panel Width: 600 mm Panel Length: 1000mm

BRAID



PANEL TYPES

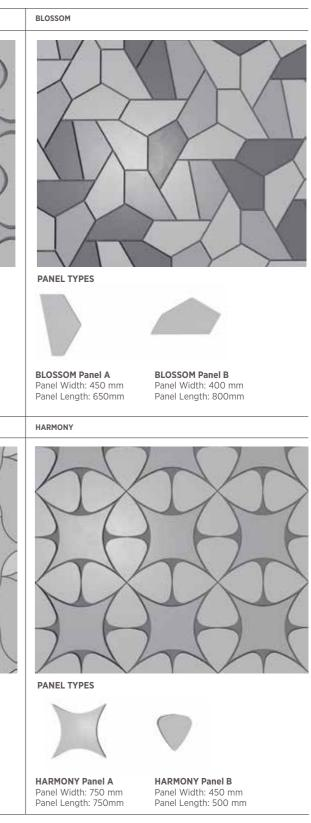


BRAID Panel A Panel Width: 900 mm Panel Length: 1100mm


BRAID Panel B Panel Width: 350 mm Panel Length: 400mm


All dimensions are customizable to fit the client's requirements.

76



CELEBRETTO[®] LAY-IN METAL CEILING





Calculated to ASTM C 423-01
 A1 Pattern: Diagonal Pattern. Hole Size Dia: 1.8mm, Open Area: 20%
 Infill: Acoustic Fleece and 30mm Soft Fiber with Aluminium Foil

LAY-IN METAL CEILING

Real Band Band Band	SORPTION CELLIN SORPTION	IUATION APPLICATION	HIGH RECYCLED CONTENT			
GRID PROFILE DX/DXL OPTIONS SL Edge		DXT/DXF FL Edge	DXF FL Edge	DXI FL Edge		
T24 LAY II	N PANEL DETAIL	T24 LAY 0	ON PANEL DETAIL	T15 LAY IN PANEL DETAIL	_	
[595 mm	0 1 	595 mm 24 mm	5995]
DETAILS requirement E1264 Mai Galvanized Aluminium Stainless S Pattern: A Panel Size	Steel: Type VI , C, G))mm, 600 x 600mm, :kness nm ght	th ASTM Reveal [S Light Rei Based or pattern, I Color Standard and RAL 600 x Other RA request. Wooden request	SL, FL] flectance Coefficient [LR] In the finish color and perforation LR up to 0.82 I colors are RAL 9016, RAL9006 9010. AL colors are available upon patterns are available upon Burning Characteristics	Infill Options Plain Acoustical Fleece Acoustical Fleece ar Acoustical Fleece ar Washability / Scrub D4828 & D2486 Exceeds 1000 Wash, surface break or the Relevant LED® Cre EA Credit 1 MR Cre MR Credit 6 IEQ Cr 3.2 IEQ Credit 4.6 Credit 9	d Mineral Fik bability as p /Scrub Cycle extent of ab dit dit 4 MR Cre edit 3 IEQ (ber ber ASTN es withou prasion edit 5 Credit
TEM CODIFICATION	A: Aluminium S: Galvanized St SS: Stainless Ste	eel el L: Lay-In W: V		terial Thickness 6mm thickness)		
PERFORMANCE kinds of and 34d	projects. A varie B CAC. Consult v	s metal ceiling panels ty of sound-absorbin with the USG Middle I	with a range of acoustical g backing options are avail East technical team for furt	able with performan	ice up to 1.	.0 NR
		BRETTO® METAL CEILING INFIL	L OPTIONS		CAC	NRC
A1 A1		stic fleece Soft Fiber infill			-	0.75
A1		Mineral Fiber infill			32	- 0.50
A1			ne Wool & 19mm Mineral Fiber inf		32	0.90
A1			ss Wool & 12mm Gypsum infill		30	0.8
A1		stic fleece with 30mm Sto			34	1.00
B2		stic fleece			-	0.6
		stic fleece			-	0.6
		stic fleece with 30mm Sto	ne Wool & Aluminum Foil		30	0.8
		stic fleece			-	0.6
 15E			coustic fleece and 30mm Stone W	ool & Aluminum Foil	27	0.8
		pretto Metal Ceiling with a			-	0.6
7E		_	coustic fleece and 30mm Stone W	ool & Aluminum Foil	26	0.9
• A1 Patte • B2 Patte	rn: Diagonal Pattern, ern: Even Pattern, Hol	Hole Size Dia 1.8mm le Size Dia 2.5mm	• 15E Pattern: Even	Pattern, Hole Size Dia 1.5 Pattern, Hole Size Dia 0.75	 mm	
	ci i. Diagolidi Pallell	n, Hole Size Dia 1.5mm				


* Additional backer options available for NRC and CAC enhanced total acoustical performance


FEATURES & BENEFITS

- Durable and washable polyester powder finish.
- Wide range of standard perforation patterns.
- Wide range of optional wooden patterns.
- Easy access for service maintenance.
- Robust and easy to clean.
- High sound absorption and sound attenuation.
- Environmentally friendly and recyclable.

APPLICATIONS

- Transportation & airports
- Educational
- Healthcare
- Commercial buildings
- Hi-Rise & offices
- Financial & banking
- Malls & residential
- Kitchen & dietary
- Laundry
- Utility rooms





CELEBRETTO®-LAY-IN METAL CEILING

CELEBRETTO[®] CLIP-IN METAL CEILING



FEATURES & BENEFITS

- Concealed ceiling design.
- Wide range of standard perforation patterns.
- Wide range of optional wooden patterns.
- Durable and washable polyester powder finish.
- Robust and easy to clean.
- High sound absorption and sound attenuation.
- Environmentally friendly and recyclable.

APPLICATIONS

- Interior and exterior applications
- Transportation & airports
- Educational
- Healthcare
- Commercial buildings
- Hi-Rise & offices
- Financial & banking
- Malls & residential Kitchen & dietary
- Laundry

80

OPTIONS

Spring T

SPECIFICATION DETAILS

GRID PROFILE

requirements in accordance with ASTM C635, ASTM C636, ASTM C423 and ASTM E84. Material Classification

Pattern: A, C, G

1500mm, 600 x 600mm, 600 x 1200mm, 1200 x 1200mm Panel Thickness

ITEM CODIFICATION

PA1: Perforated


CLIP-IN METAL **CEILING ACOUSTICAL** PERFORMANCE

PATTERN	OPEN AREA%	CELEBRETTO® METAL CEILING INFILL OPTIONS	CAC	
A1	20%	Acoustic fleece	-	0.75
A1	20%	19mm Soft Fiber infill	-	0.90
A1	20%	15mm Mineral Fiber infill	32	-
A1	20%	Acoustic fleece with 30mm Stone Wool & 19mm Mineral Fiber infill	32	0.90
A1	20%	Acoustic fleece with 25mm Glass Wool & 12mm Gypsum infill	30	0.85
A1	20%	Acoustic fleece with 30mm Stone Wool & Aluminum Foil	34	1.00
B2	16%	Acoustic fleece	-	0.60
15D	22%	Acoustic fleece	-	0.60
15D	22%	Acoustic fleece with 30mm Stone Wool & Aluminum Foil	30	0.80
15E	11%	Acoustic fleece	-	0.65
15E	11%	Celebretto Metal Ceiling with acoustic fleece and 30mm Stone Wool & Aluminum Foil	27	0.80
7E	1%	Celebretto Metal Ceiling with acoustic fleece	-	0.65
7E	1%	Celebretto Metal Ceiling with acoustic fleece and 30mm Stone Wool & Aluminum Foil	26	0.90

• B2 Pattern: Even Pattern, Hole Size Dia 2.5mm

• 15D Pattern: Diagonal Pattern, Hole Size Dia 1.5mm

INFILL OPTIONS*



* Additional backer options available for NRC and CAC enhanced total acoustical performance


A1 Pattern** with Acoustic 0.70 0.95 0.75 0.76 0.80 0.80 0.75 A1 Pattern** with Infill*** 0.70 0.90 1.0 1.0 1.0 1.0 1.0 Calculated to ASTM C 423-01

** A1 Pattern: Diagonal Pattern. Hole Size Dia: 1.8mm, Open Area: 20% *** Infill: Acoustic Fleece and 30mm Soft Fiber with Aluminium Foil



CLIP-IN METAL CEILING





Clip-in Metal Ceiling by USG ME meets the

Galvanized Steel: Type V Aluminium: Type VII Stainless Steel: Type VI

Panel Size

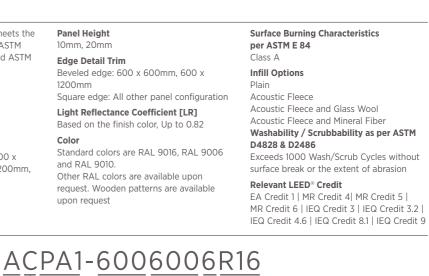
300 x 300mm, 300 x 1200mm, 300 x

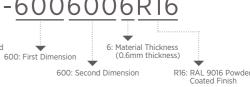
0.6 to 1.4mm



1200mm

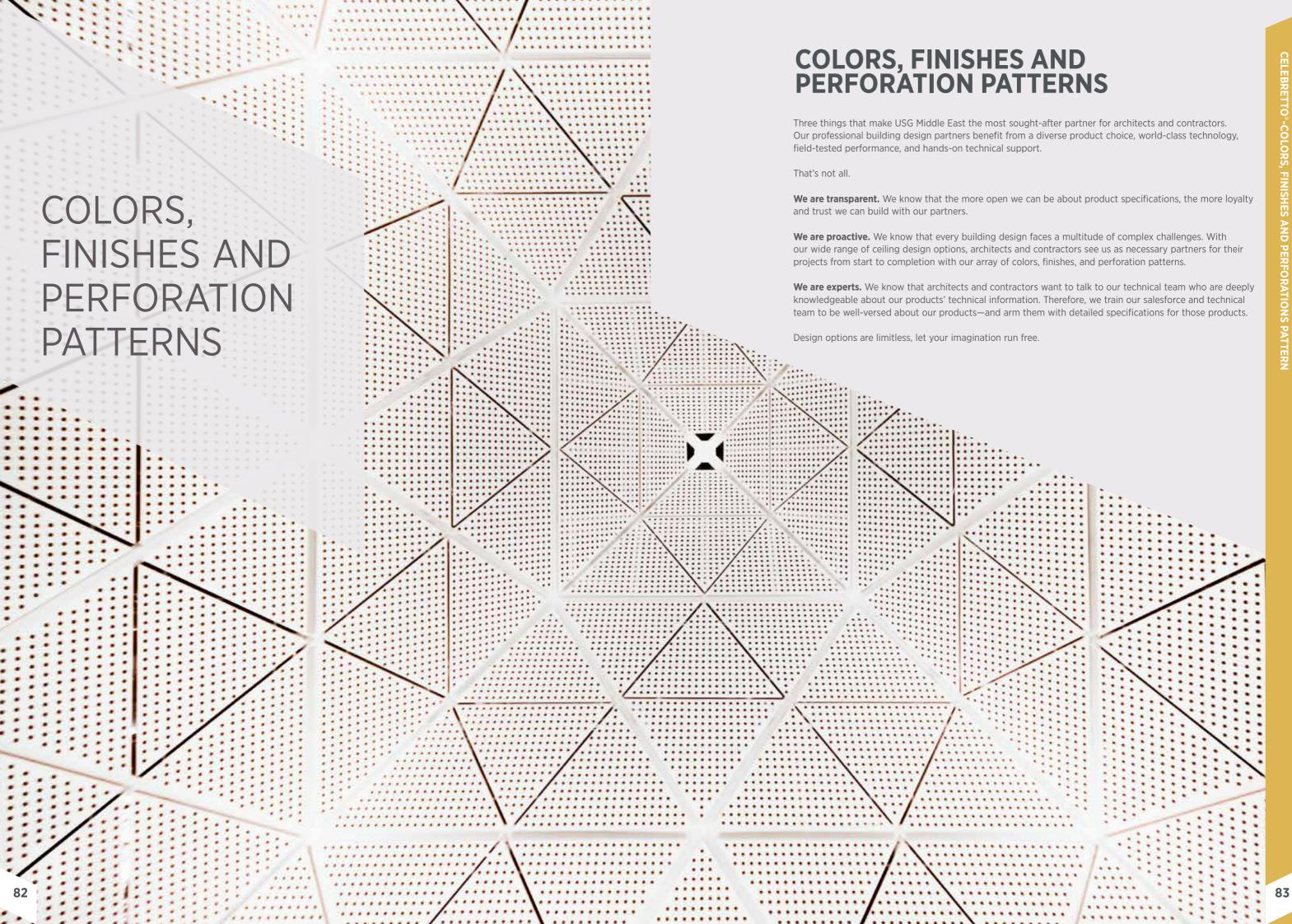
Color





USG Middle East supplies metal ceiling panels with a range of acoustical performance to meet the needs of all kinds of projects. A variety of sound-absorbing backing options are available with performance up to 1.0 NRC and 34dB CAC. Consult with the USG Middle East technical team for further guidance.

• 7E Pattern: Even Pattern, Hole Size Dia 0.75mm




COLORS, FINISHES AND PERFORATION PATTERNS

COLORS, FINISHES AND PERFORATION PATTERNS



PREMIUM FINISHES*





WF4

PF25 PF26 PF27 PF28 Beige JF 1301 Black Sparkle Gold (Bonded) RAL 1036 Mettalic (Bonded) JF 1303 JF 1303 JF 1308 1027743PX20 1210630PX20 1038505PX20 PF33 PF34 PF35 PF36 Lustre JF 1303 1038516PX20 Allure JF 1303 1038505PX20 Sunlit JF 1303 JF 303 1038508PX20 PF41 PF43 PF44 PF42 Firestone JF 1301 RAL 2013 RAL 3032 JF 1308 JF 1308 JF 1301 1006988PX20 1007307PX20 1006970 PF49 PF50 PF51 PF52 RAL 4012 RAL 5025 Aqua Blue JF 1308 JF 1308 JF 1301 1207619PX20 1007121PX20 1007102 PF57 PF58 PF59 PF60 RAL 6036 Hypnotic JF 1303 RAL 8014 JF 1308 JF 130 JF 1301 1212647 1007394PX20 1038515PX20 1006929 $\langle M \rangle$ ANTI BACTERIAL FINISH UD1 Available for Standard RAL Colors only Ultra Durable For Exterior Application

SPECIAL COAT

* Available upon request. Check with our technical team for lead time delivery.



Lagoon Blue JF 1301 1007263



JF 1308 1007008PX20

JF 1301 1006932

JF 1307 1007306PX20



Ebony Black



POLYVINYLIDENE FLUORIDE (PVDF) COATING


PVDF is a custom formulated system that provides extra durability, excellent weatherability, and high formability for exterior applications. Available in RAL standard colors. Other colors may be available upon request.


COLORS, FINISHES AND PERFORATION PATTERNS

COLORS, FINISHES AND PERFORATION PATTERNS




STANDARD PERFORATION PATTERNS









PREMIUM PERFORATION PATTERNS

METAL CEILING ACOUSTICAL PERFORMANCE USG Middle East supplies metal ceiling panels with a range of acoustical performance to meet the needs of all kinds of projects. A variety of sound-absorbing backing options are available with performance up to 1.0 NRC and 35dB CAC depending on ceiling type and infill option. Consult with the USG Middle East technical team for

urther	guidance.							Freque	ncy Hz		
PATTERN	OPEN AREA%	CELEBRETTO® METAL CEILING INFILL OPTIONS	CAC	NRC	Class		250			2000	400
A1	20%	Acoustic fleece	-	0.75	В	0.70	0.95	0.75	0.75	0.80	0.8
A1	20%	19mm Soft Fiber infill	-	0.90	А	0.65	0.85	0.80	1.00	1.00	1.00
A1	20%	15mm Mineral Fiber infill	32	-	-	-	-	-	-	-	-
A1	20%	Acoustic fleece & 30mm Stone Wool & 19mm Mineral Fiber infill	32	0.90	В	0.50	0.55	0.85	1.00	1.00	1.00
A1	20%	Acoustic fleece & 25mm Glass Wool & 12mm Gypsum infill	30	0.85	С	0.55	0.45	0.75	1.00	1.00	1.00
A1	20%	Acoustic fleece & 30mm Stone Wool & Aluminum Foil	34	1.00	Α	0.70	0.90	1.00	1.00	1.00	1.00
B2	16%	Acoustic fleece	-	0.60	С	0.65	0.75	0.55	0.55	0.60	0.6
15D	22%	Acoustic fleece	-	0.60	С	0.70	0.65	0.55	0.55	0.60	0.55
15D	22%	Acoustic fleece & 30mm Stone Wool & Aluminum Foil	30	0.80	В	0.70	0.85	0.75	0.75	0.80	0.70
15E	11%	Acoustic fleece	-	0.65	С	0.60	0.80	0.60	0.60	0.70	0.70
15E	11%	Acoustic fleece & 30mm Stone Wool & Aluminum Foil	27	0.80	В	0.80	0.80	0.75	0.80	0.85	0.70
7E	1%	Acoustic fleece	-	0.65	С	0.80	0.75	0.65	0.65	0.60	0.50
7E	1%	Acoustic fleece & 30mm Stone Wool & Aluminum Foil	26	0.90	С	0.80	0.85	0.85	0.95	0.85	0.5
A1	20%	Intersecto Metal Ceiling with Infill	35	0.70	С	0.50	0.60	0.65	0.75	0.70	0.70
A1	20%	Paraline Baffles 40X120 C120 with 38mm Soft Fiber infill	-	0.85	-	0.25	0.50	1.00	1.00	1.00	1.00
A1	20%	Paraline Baffles 50X100 C100 with 50mm Soft Fiber infill	-	0.60	D	0.15	0.35	0.50	0.75	0.70	0.6

LIGHT REFLECTANCE

Plain Metal Ceiling Perforated Metal Ceiling, 1.8mm diameter hole, Dia Perforation (20%)

LR results as per ASTM E1477

	RAL 9006	RAL 9016	RAL 9010	RAL 7047
	LR	LR	LR	LR
	32%	74%	82%	56%
agonal				
	27%	59%	64%	45%



11ii

(TECT 100 100

医发育成为发展和自己的引导的的的。

THE TOP AND A TOP AND A DESCRIPTION OF

44

Bart Mar Michael

ACOUSTICAL DRYWALL CEILING

ENSEMBLE[™] MONOLITHIC ACOUSTICAL CEILING

VISIT USGME.COM TO ORDER SAMPLES



*Check with our technical team for lead time delivery

FEATURES & BENEFITS

10.16

- Seamless plasterboard look with fine texture and true acoustical performance of up to 0.9 NRC.
- Special acoustical perforated USG Ensemble[™] panels to optimize sound performance.
- Class 1 surface burning as per BS 476, Part 7.
- Fire propagation index, I = 5.0 as per BS 476, Part 6.
- VOC <0.1 mg/m²/hr as per ASTM D5116.
- High light-reflective finish (LR-0.85 for white finish) reduces fixture & energy use.
- Acoustically transparent spray-applied finish.

APPLICATIONS

- Hotels
- Luxurious spaces
- Lobby areas
- Executive or boardrooms
- Conference rooms







ENSEMBLE™ MONOLITHIC ACOUSTICAL CEILING



DESCRIPTION USG Ensemble[™] Acoustical Plasterboard Ceiling offers a seamless plasterboard look with true acoustical performance of up to 0.9 NRC. Installation is similar to standard plasterboard and plasterboard suspension systems.

> USG Ensemble™ Ceiling Panels are highly engineered, made of gypsum, and perform like acoustical ceiling panels. The Ensemble[™] board perforation pattern has 12mm round holes with 20% open area.


USG Ensemble™ Ceiling Panels 12.5mm-thick, 1200mm-wide, and 2400mm in length, with tapered edges as LINING supplied by USG. Identified by a translucent veil on the front facer and a translucent veil on the back facer, as well as an R12-1 pattern with 20% open area.

SYSTEM SUMMARY

	USG Ensemble™			
Framing	USG Middle East Suspension System			
Application	Hotels, luxurious spaces, lobby areas, executive or boardrooms, conference rooms			
Performance	Mass	≈ 6.7kg/m ²		
	Acoustic rating*	Up to NRC 0.9		
	Light reflectance	0.85 for white finish		
	Fire Hazard properties	Fire propagation index, I = 5.0 (BS 476 Part 6)		
		Surface spread of flame = Class 1 (BS 476 Part 7)		
	Finish	Standard white or black. Other RAL colors are available upon request. Seamless and		
		spray-applied fine texture with low VOC-emitting material		
Specification	Board Size	1200x2400x12.5mm		
	Framing	USG ME Suspension System		
	Insulation	Glass Wool 90mm-thick 14kg/m³ or		
		Stone Wool 50mm-thick 40kg/m ³		
	Fastener	25mm Type "S" Needle Point Screws		
	Joint Tape	USG Sheetrock [®] Brand Paper Joint Tape		
	Joint Compound	USG ME Monosilent Compound		
	Final Finish	USG Ensemble™ Spray-Applied Finish		
Acoustic	0.9 NRC	Insulation: Stone Wool 50mm thick, 40 kg/m ³		
Performance**		100mm Suspension mounting from plenum		
	0.9 NRC	Insulation: Glass Wool 90mm thick, 14kg/m ³		
		100mm Suspension mounting from plenum		
	0.7 NRC	No Insulation, 200mm Suspension mounting from plenum		
	0.6 NRC	No Insulation, 400mm Suspension mounting from plenum		
Warranty		, mance of this system meets USG ME's Warranty requirements, USG ME products are to ly in accordance with our specifications and recommendations.		
	l			


* NRC values for panels with factory applied acoustical backer

** Additional acoustical backer options available for enhanced total acoustics NRC and CAC performance




SYSTEM COMPONANTS

- USG Ensemble[™] Ceiling Panels
- USG ME Monosilent Compound
- USG Ensemble[™] Spray-Applied Finish
- 50mm-thick 40kg/m³ Stone Wool or 90mm-thick 14kg/m³ Glass Wool • USG Middle East drywall ceiling suspension system
- USG Middle East jointing and tape solution



MONOSILENT MONOLITHIC ACOUSTICAL CEILING

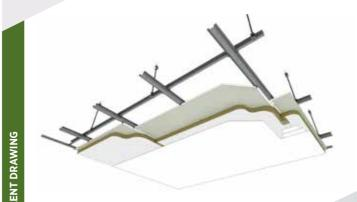


FEATURES & BENEFITS

- Seamless plasterboard look with acoustic performance of up to 0.95 NRC and 43 CAC.
- Class A fire rating.
- Class 1 surface burning as per BS 476, Part 7.
- High light-reflective finish (LR-0.85 for white finish) reduces fixture & energy use.
- Acoustically transparent spray-applied finish.
- Ideal for renovation when low room reverberation time is desired.

APPLICATIONS

- Lobbies
- Commercial offices
- Atriums
- Museums
- Executive/board rooms
- Conference rooms
- Corridors





MONOSILENT MONOLITHIC ACOUSTICAL CEILING



DESCRIPTION

USG Middle East's Acoustical System Monolithic Acoustical Ceiling System is a lightweight, non-combustible, high acoustic, seamless ceiling system consisting of 12.5mm thick screws fixed to frame system with a Spray Applied Paint Finish.

SYSTEM SUMMARY

	Monosilent					
Application	Lobbies, Commercial	obbies, Commercial offices, Atriums, Museums, Executive/Board Rooms, Conference Rooms, Corridors				
Mass	12 kg/m²	2 kg/m ²				
Acoustic Performance	Up to: NRC 0.95 and	CAC 43dB				
Substrate	25mm or 38mm glass	wool substrate attached to 12.5mm gypsum board on the rear side				
Light Reflectance	0.85 for white finish					
Fire Rated	Class A					
Surface Finish	White, seamless, spray-applied fine texture with low VOC-emitting material. Custom finishes are available					
	upon request					
Specification	Framing	USG Middle East Primary Channel				
		USG Middle East Furring Channel				
		USG Middle East Connecting clip				
		USG Middle East Primary C Bracket				
		USG Middle East Suspension Rod				
	Lining	USG Middle East gypsum board 12.5mm thick panel				
	Insulation	25mm or 38mm glass wool 100 kg/m³				
	Joint Tape	Fiber glass mesh tape 50mm width				
	Joint Compound	USG ME Monosilent Compound				
	Final Finish	USG ME Monosilent Spray-Applied Finish				
Warranty		mance of this system meets USG ME's Warranty requirements, e to be used and installed only in accordance with our specifications and recommendations.				

LINING


USG Middle East Plasterboard 12.5mm thickness, 1200mm width and 2400mm length, with soft panel recessed edges as supplied by USG Middle East.




50 mm (NRC 0.95)



38 mm (NRC 0.75)





SKYROCK[®] **ECOBLOCK - R6 ROUND PERFORATION**



SKYROCK® ECOBLOCK - R6 ROUND PERFORATION

DESCRIPTION



Skyrock® Ecoblock Round Perforation R6 is manufactured from a specially formulated core encased in recycled face and back liner papers. The panels have long recessed edges for easy application when used with USG Middle East's Acoustical Sealant and EASYJOINT™ 60 Setting-Type Premium-Jointing Powder. The acoustic gypsum boards are punched to specification with precision engineering before being laminated with a non-woven acoustic mat on the back. These Acoustical Gypsum Boards are ideal for various sound absorption applications with an enhanced aesthetical look.

FINISHING AND DECORATING

- construction.
- Powder to achieve the best jointing strength.
- mat on the back face.
- Avoid spray painting as it may block holes, thus affecting acoustic performance.

Performance: Manufactured in a range of configurations to satisfy a multitude of desired aesthetic designs. Acoustic Performance: Superior NRC Capabilities up-to 0.85. Easy to Install: Scores and snaps easily. Similar installation to conventional Plasterboard.

COMPLIANCE Skyrock[®] Ecoblock Round Perforation R6

ADVANTAGES

- ASTM C423 for Noise Reduction Coefficient
- E84 for classification for fire propagation and surface flame spread

PRODUCT DATA

Property	R6, 10% ¹	R6, 11.1% Borderless ²
Weight (kg/m²)	6.75 kg/m ²	6.65 kg/m ²
Density	600 kg/m ³	600 kg/m ³
Thickness	12.5 mm	12.5 mm
Actual Board Length	2384 mm	2365 mm
Actual Board Width	1200 mm	1069 mm
Hole Type	Round	Round
Hole Diameter	6 mm	6 mm
Border	45 mm	Borderless
Pitch (center to center spacing between holes)	16 mm	16 mm
Layout	One Group 70 X 144 Holes	One Group 67 X 148 Holes
Perforation Rate (%)	10%	11.1%
Noise Reduction Coefficient (NRC)	0.7	0.7
Noise Reduction Coefficient (NRC*) with Insulation	0.85	0.85
*Insulation (Optional) 24kg/m³, 75mm glass wool as ba	cker panel for higher acoustic values	1
	6 8	
1 1200mm x 2384mm Gypsum Board R6, 10% 70 X 144 Holes	Borderless 1069mm x 2365 Gypsum Board R6, 11.1% 67 X 148 Holes	mm

Refer to Skyrock Ecoblock R6 additional layout designs for more board perforation options

• It is essential that the level of finish is determined at the design stage since each level has specific requirements for substrate tolerances and gypsum board installation jointing and finishing. The desired level of finish may not be achieved unless all of these requirements are met through various stages of

• USG recommends the use of Acoustical Sealant and EASYJOINT™ 60 Setting-Type Premium-Jointing


For priming and decorating with paint, USG recommends using roller applications.

• Roller application ensures a uniform texture over the entire surface and protects the non-woven acoustic

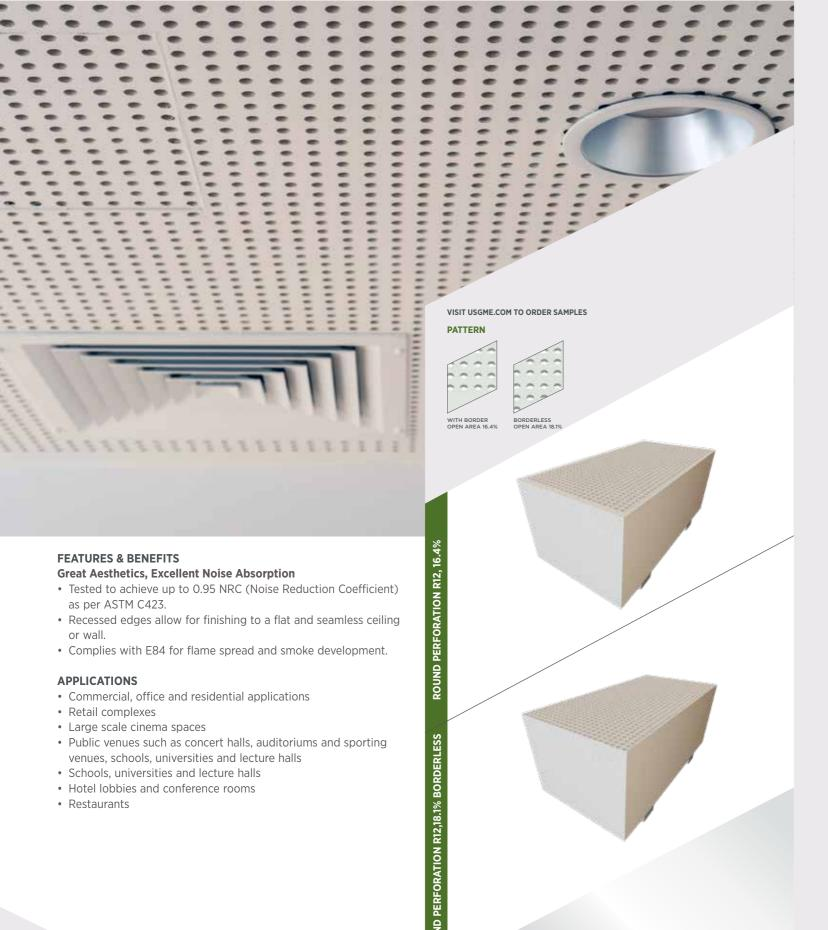
SKYROCK® ECOBLOCK - R6 LAYOUT DESIGNS

SKYROCK® ECOBLOCK - R6 LAYOUT DESIGNS

GLOBE-8 LAYOUT DESIGNS	PATTERN G-1	PATTERN G8-	5
	PATTERN G8-2	PATTERN G8-	
	PATTERN G8-3	PATTERN G8-	
	PATTERN G8-4	PATTERN G8-	8



SKYROCK[®] **ECOBLOCK - R12 ROUND PERFORATION**



SKYROCK® ECOBLOCK - R12 ROUND PERFORATION

DESCRIPTION

FINISHING AND

DECORATING

ADVANTAGES

Skyrock* Ecoblock Round Perforation R12 is manufactured from a specially formulated core encased in recycled face and back liner papers. The panels have long recessed edges for easy application when used with USG Middle East's Acoustical Sealant and EASYJOINT™ 60 Setting-Type Premium-Jointing Powder. The acoustic gypsum boards are punched to specification with precision engineering before being laminated with a non-woven acoustic mat on the back.

- Powder to achieve the best jointing strength.
- For priming and decorating with paint, USG recommends using roller applications.
- mat on the back face.
- Avoid spray painting as it may block holes, thus affecting acoustic performance.

Performance: Manufactured in a range of configurations to satisfy a multitude of desired aesthetic designs. Acoustic Performance: Superior NRC Capabilities up-to 0.95. Easy to Install: Scores and snaps easily. Similar installation to conventional Plasterboard.

Comply with: COMPLIANCE

- ASTM C423 for Noise Reduction Coefficient
- E84 for classification for fire propagation and surface flame spread

PRODUCT DATA

R12 LAYOUT

DESIGNS


	R12,16.4 % ¹	R12,18.1% ²
Weight (kg/m²)	6.27 kg/m ²	6.15 kg/m ²
Density	600 kg/m ³	600 kg/m ³
hickness	12.5 mm	12.5 mm
Actual Board Length	2400 mm	2400 mm
Actual Board Width	1200 mm	1200 mm
łole Type	Round	Round
lole Diameter	12 mm	12 mm
Border	70 mm	Borderless
Pitch (center to center spacing between holes)	25 mm	25 mm
Layout	One Group 46 x 91 Holes	One Group 48 x 96 Holes
Perforation Rate (%)	16.4%	18.1%
Noise Reduction Coefficient (NRC)	0.70	0.70
oise Reduction Coefficient (NRC*) with Insulation	up to 0.95	up to 0.95
0 0	0 0	0 0
1 1200mm x 2400mm Gypsum Board R12,16.4%	Borderless 1200mm x 240 Gypsum Board R12,18.1%	0mm

3 Strip design

104

• It is essential that the level of finish is determined at the design stage since each level has specific requirements for substrate tolerances and board installation jointing and finishing. The desired level of finish may not be achieved unless all of these requirements are met through various stages of construction. • USG recommends the use of Acoustical Sealant and EASYJOINT™ 60 Setting-Type Premium-Jointing

• Roller application ensures a uniform texture over the entire surface and protects the non-woven acoustic



SKYROCK ECOBLOCK - R8-15-20

RANDOM PERFORATION

FEATURES & BENEFITS

- **Great Aesthetics, Excellent Noise Absorption** Tested to achieve 0.75 NRC (Noise Reduction Coefficient) as per
- ASTM C423.
- Recessed edges allow for finishing to a flat and seamless ceiling or wall.
- Complies with E84 for flame spread and smoke development.

APPLICATIONS

- Commercial, office and residential applications
- Retail complexes
- Large scale cinema spaces
- Public venues such as concert halls, auditoriums and sporting venues, schools, universities and lecture halls
- Schools, universities and lecture halls
- Hotel lobbies and conference rooms
- Restaurants

VISIT USGME.COM TO ORDER SAMPLES



OPEN AREA 175

PERFORATION R8-15-20, 17



SKYROCK® ECOBLOCK - R8-15-20 RANDOM PERFORATION

DESCRIPTION

in recycled face and back liner papers. The panels have long recessed edges for easy application when used with USG Middle East's Acoustical Sealant and EASYJOINT™ 60 Setting-Type Premium-Jointing Powder. The acoustic gypsum boards are punched to specification with precision engineering before being laminated with a non-woven acoustic mat on the back. These Acoustical Gypsum Boards are ideal for various sound absorption applications with an enhanced aesthetical look.

- FINISHING AND DECORATING
 - construction.
 - Powder to achieve the best jointing strength.
 - Roller application ensures a uniform texture over the entire surface and protects the non-woven acoustic mat on the back face.
 - Avoid spray painting as it may block holes, thus affecting acoustic performance.

ADVANTAGES


Performance: Manufactured in a range of configurations to satisfy a multitude of desired aesthetic designs. Acoustic Performance: Superior NRC capabilities up-to 0.75. Easy to Install: Scores and snaps easily. Similar installation to conventional plasterboard.

Comply with: COMPLIANCE

- ASTM C423 for Noise Reduction Coefficient
- E84 for classification for fire propagation and surface flame spread

PRODUCT DATA

Property	R8-15-20, 17%
Weight (kg/m²)	6.76 kg/m ²
Thickness (mm)	12.5
Length (mm)	2400
Width (mm)	1200
Hole Type	Round
Hole Diameter (mm)	8, 15, 20
Layout Drawing	As per the below drawing
Perforation Rate (%)	17% with black acoustic tissue at the back
Noise Reduction Coefficient (NRC*)	0.75
Mounting	E-400



2400 mm

Skyrock® Ecoblock Random Perforation R8-15-20 is manufactured from a specially formulated core encased

• It is essential that the level of finish is determined at the design stage since each level has specific requirements for substrate tolerances and gypsum board installation jointing and finishing. The desired level of finish may not be achieved unless all of these requirements are met through various stages of

• USG recommends the use of Acoustical Sealant and EASYJOINT[™] 60 Setting-Type Premium-Jointing

• For priming and decorating with paint, USG recommends using roller applications.



SKYROCK[®] **ECOBLOCK - Q3 SQUARE PERFORATION**



DESCRIPTION

FINISHING AND DECORATING Skyrock® Ecoblock Square Perforation Q3 is manufactured from a specially formulated core encased in recycled face and back liner papers. The panels have long recessed edges for easy application when used with USG Middle East's Acoustical Sealant and EASYJOINT™ 60 Setting-Type Premium-Jointing Powder. The acoustic gypsum boards are punched to specification with precision engineering before being laminated with a non-woven acoustic mat on the back.

- Powder to achieve the best jointing strength.
- For priming and decorating with paint, USG recommends using roller applications.
- mat on the back face.
- Avoid spray painting as it may block holes, thus affecting acoustic performance.

Performance: Manufactured in a range of configurations to satisfy a multitude of desired aesthetic designs. Acoustic Performance: Superior NRC capabilities up-to 0.75. Easy to Install: Scores and snaps easily. Similar installation to conventional plasterboard.

- Skyrock[®] Ecoblock Square Perforation Q3, 11.1%
- ASTM C423 for Noise Reduction Coefficient
- E84 for classification for fire propagation and surface flame spread

PRODUCT DATA

Q3 LAYOUT

DESIGNS

Property

ADVANTAGES

COMPLIANCE

Weight (kg/m²) Thickness (mm) Length (mm) Width (mm) Hole Type Hole Size (mm) Border (mm) Pitch (center to center spacing between holes){mm} Halls layout (L x W) Layout Drawing Perforation Rate (%) Noise Reduction Coefficient (NRC*) Mounting *Insulation (Optional) 24kg/m³, 75mm glass wool as backer panel for higher acoustic values 1 Fully perforated

3 Globe 8 design

FEATURES & BENEFITS Great Aesthetics, Excellent Noise Absorption

- Tested to achieve 0.75 NRC (Noise Reduction Coefficient) as per ASTM C423.
- Recessed edges allow for finishing to a flat and seamless ceiling or wall.
- Complies with E84 for flame spread and smoke development.

APPLICATIONS

- Commercial, office and residential applications
- Retail complexes
- Large scale cinema spaces
- Public venues such as concert halls, auditoriums and sporting venues, schools, universities and lecture halls
- Schools, universities and lecture halls
- Hotel lobbies and conference rooms

VISIT USGME.COM TO ORDER SAMPLES



OPEN AREA 11

Q3, 11.1

ORATION



• It is essential that the level of finish is determined at the design stage since each level has specific requirements for substrate tolerances and board installation jointing and finishing. The desired level of finish may not be achieved unless all of these requirements are met through various stages of construction. • USG recommends the use of Acoustical Sealant and EASYJOINT™ 60 Setting-Type Premium-Jointing

• Roller application ensures a uniform texture over the entire surface and protects the non-woven acoustic

Q3, 11.1%
6.67 kg/m ²
12.5
2400
1200
Square
 3 x 3
24.87
 8.33
 283 x 139
As per the below drawing
 11.1%
 0.75
E-400
 I

2 Strip design



SKYROCK® ECOBLOCK - Q9 SQUARE PERFORATION



DESCRIPTION

FINISHING AND DECORATING Skyrock® Ecoblock Square Perforation Q9 is manufactured from a specially formulated core encased in recycled face and back liner papers. The panels have long recessed edges for easy application when used with USG Middle East's Acoustical Sealant and EASYJOINT™ 60 Setting-Type Premium-Jointing Powder. The acoustic gypsum boards are punched to specification with precision engineering before being laminated with a non-woven acoustic mat on the back.

- Powder to achieve the best jointing strength.
- For priming and decorating with paint, USG recommends using roller applications.
- mat on the back face.
- Avoid spray painting as it may block holes, thus affecting acoustic performance.

Performance: Manufactured in a range of configurations to satisfy a multitude of desired aesthetic designs. Acoustic Performance: Superior NRC capabilities up-to 0.70. Easy to Install: Scores and snaps easily. Similar installation to conventional plasterboard.

- Skyrock[®] Ecoblock Square Perforation Q9, 22.6%
- ASTM C423 for Noise Reduction Coefficient
- E84 for classification for fire propagation and surface flame spread

PRODUCT DATA

Q9 LAYOUT

DESIGNS

Property

COMPLIANCE

ADVANTAGES

Weight (kg/m²)
Thickness (mm)
Length (mm)
Width (mm)
Hole Type
Hole Size (mm)
Border (mm)
Pitch (center to center spacing between holes){mm}
Halls layout (L x W)
Layout Drawing
Perforation Rate (%)
Noise Reduction Coefficient (NRC*)
Mounting
*Insulation (Optional) 24kg/m ³ , 75mm glass wool as backe
Fully perforated

3 Globe 8 design



ORATION

VISIT USGME.COM TO ORDER SAMPLES



FEATURES & BENEFITS

Great Aesthetics, Excellent Noise Absorption

- Tested to achieve 0.70 NRC (Noise Reduction Coefficient) as per ASTM C423.
- Recessed edges allow for finishing to a flat and seamless ceiling or wall.
- Complies with E84 for flame spread and smoke development.

APPLICATIONS

- Commercial, office and residential applications
- Retail complexes
- Large scale cinema spaces
- Public venues such as concert halls, auditoriums and sporting venues, schools, universities and lecture halls
- Schools, universities and lecture halls
- Hotel lobbies and conference rooms





• It is essential that the level of finish is determined at the design stage since each level has specific requirements for substrate tolerances and board installation jointing and finishing. The desired level of finish may not be achieved unless all of these requirements are met through various stages of construction. • USG recommends the use of Acoustical Sealant and EASYJOINT™ 60 Setting-Type Premium-Jointing

• Roller application ensures a uniform texture over the entire surface and protects the non-woven acoustic

Q9, 22.6% 5.8 kg/m² 12.5 2400 1200 Square 9 x 9 20 21 114 x 57 As per the below drawing 22.6% 0.70 E-400

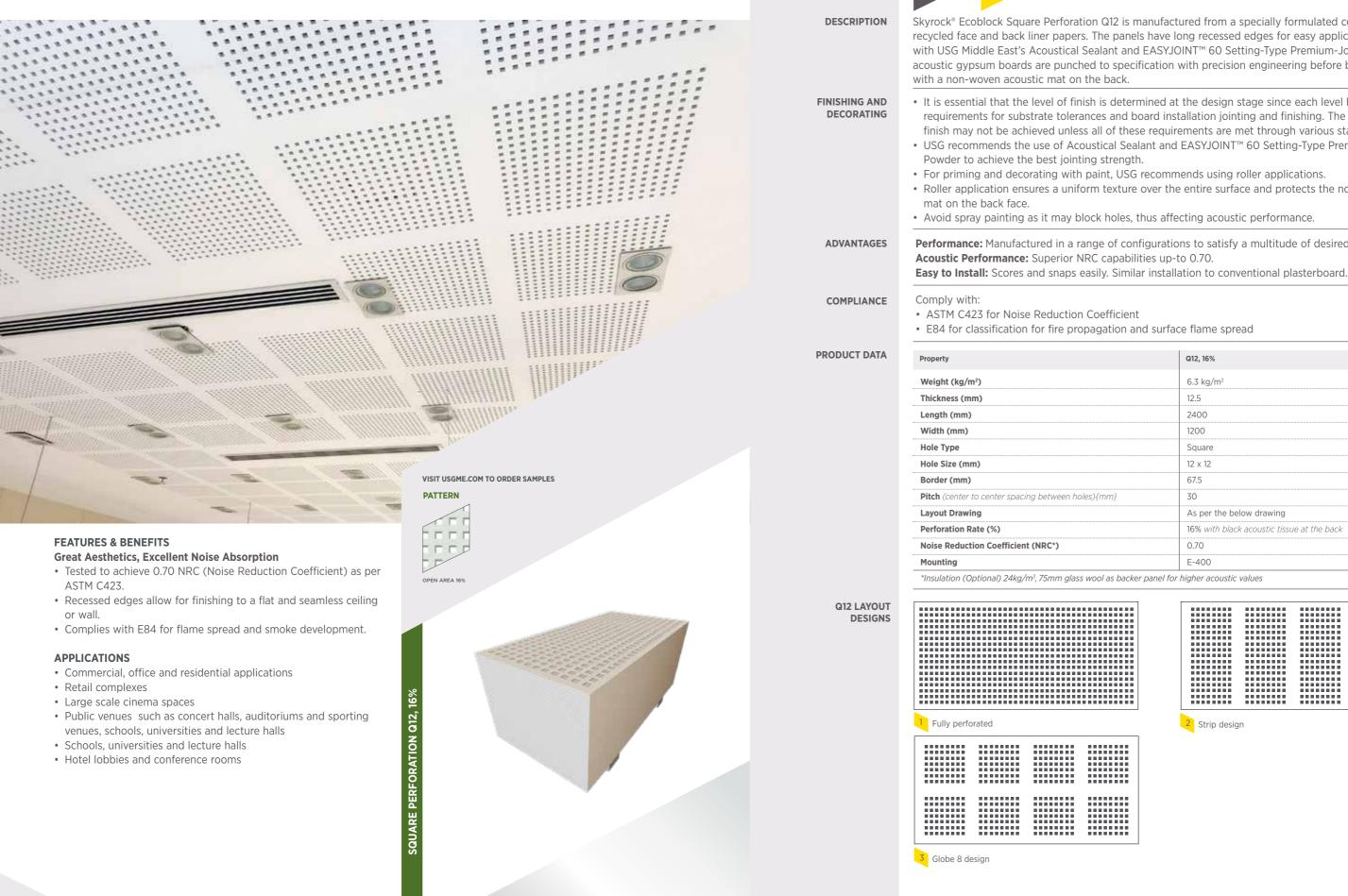
er panel for higher acoustic values



2 Strip design

SKYROCK ECOBLOCK - Q12

SQUARE PERFORATION




Skyrock® Ecoblock Square Perforation Q12 is manufactured from a specially formulated core encased in recycled face and back liner papers. The panels have long recessed edges for easy application when used with USG Middle East's Acoustical Sealant and EASYJOINT™ 60 Setting-Type Premium-Jointing Powder. The acoustic gypsum boards are punched to specification with precision engineering before being laminated

• It is essential that the level of finish is determined at the design stage since each level has specific requirements for substrate tolerances and board installation jointing and finishing. The desired level of finish may not be achieved unless all of these requirements are met through various stages of construction. USG recommends the use of Acoustical Sealant and EASYJOINT[™] 60 Setting-Type Premium-Jointing

• Roller application ensures a uniform texture over the entire surface and protects the non-woven acoustic


Performance: Manufactured in a range of configurations to satisfy a multitude of desired aesthetic designs.

Q12, 16%
6.3 kg/m ²
12.5
2400
 1200
Square
 12 x 12
67.5
 30
As per the below drawing
16% with black acoustic tissue at the back
0.70
E-400



2 Strip design





SKYNEST® WOOD WOOL





FEATURES & BENEFITS

- Skynest[®] acoustic baffles are a durable and nature friendly material made of top quality wood wool and cement.
- Certified for FSC and the Programme for the Endorsement of Forest Certification (PEFC).
- By combining fire safety with good acoustic and heat insulation properties, this product offers the widest variety of design solutions.
- Can achieve various required sound absorption parameters. The extended sound absorption coefficient can reach up to 0.65 NRC.
- Not only provides sound insulation but also absorbs excess moisture in rooms. Does not change shape or warp in high humidity rooms.

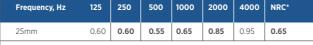
APPLICATIONS

- Public and office premises
- Recording studios, radio and TV studios
- Schools and kindergartens
- Concert halls, theaters, cinemas
- Industrial and production premises
- Restaurant

VISIT USGME.COM TO ORDER SAMPLES







* Calculated to ASTM C 423-01

WOOD

SKYNEST®



SKYNEST® WOOD WOOL BAFFLES

SKYNEST[®] WOOD WOOL BAFFLES





Consists of a stainless-steel screw eye hook dropping from the soffit that is fixed on the tiles through helicoidal rotation. Screw hook accessories are adjustable to suit different plenum heights. The Screw hook is designed to safely hold the tile weight of a floated ceiling.

Materials Classification Stainless Steel 1.5mm screw diameter with breaking force of 2.10 KN with eye diameter of 12mm and total height of 40mm

Product Specs Suspension Rope with Cable Gripper & Hook 1.5mm wire diameter

ASTM & Code Standards Stainless Steel Wire: ASTM A 580/A 580M, Type 304, nonmagnetic

Stainless Steel Wire that exceeds design load requirements of ASTM C635

SPECIFICATION DETAILS

meets the specifications in accordance with EN 13964. Material Classification Type: XIV Pattern: L

Benefits The panels are suitable for use in premises with a wide range of temperatures and air humidity and provide aesthetic value. With original surface texture, there is an unlimited choice of colors. Due to the natural ingredients, the panels ensure a comfortable micro-climate, typical of premises constructed from wood. Substrate and Surface Finish Wood Wool substrate finished with factory applied paint finish Wood Wool 0.5mm, 1mm, 1.5mm, 3mm* Panel Thickness 25mm

Skynest[®] Wood Wool Acoustical Ceiling

Edge Detail Trim Square blade Weight

1mm Wood Wool: 25mm: 10.5 kg/m² 1.5mm Wood Wool: 25mm: 9.8 kg/m² Noise Reduction Coefficient [NRC]

[0.60] [0.65] [1.0] Color Natural, white, black, grey, or painted according to RAL color chart. Reaction to Fire as per EN 13501-1 Imm Wood Wool: A2-s1, d0 1.5mm Wood Wool: B-s1, d0 Thermal conductivity λ = 0.066 W/mK Maintenance

Can be cleaned easily with a soft brush or vacuum. To clean panel, use a clean, white cloth with warm water and wipe surface

* 3mm Wood Wool are available upon request, refer to our technical team for more information



Superfine 1 mm Wood Wool Strand Width



1.5 mm Wood Wool Strand Width



Regular 3 mm Wood Wool Strand Width

Additional Information

increase this variance.

airflow within a space.

sales office.

• USG Middle East's Skynest® Wood

Wool Baffles are flat. However, they will

may be more apparent as the proximity

deflection should be no more than 5mm.

exhibit an inherent deflection, which

to adjacent surfaces is reduced. This

Local environmental conditions may

· Take care to minimize movement due to

request. Consult your USG Middle East

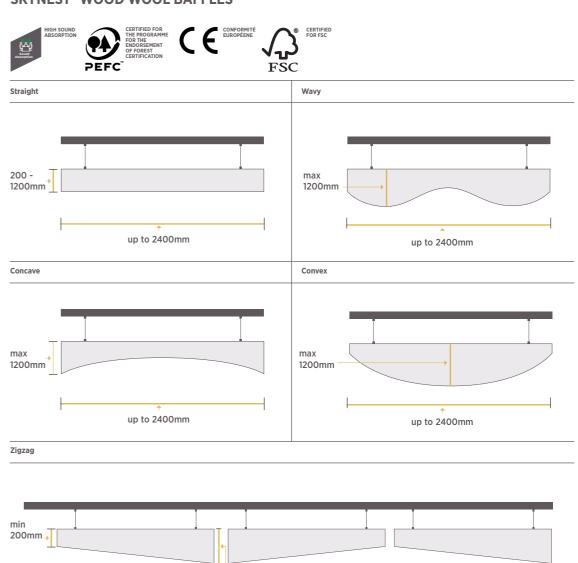
3mm Wood Wool is available upon

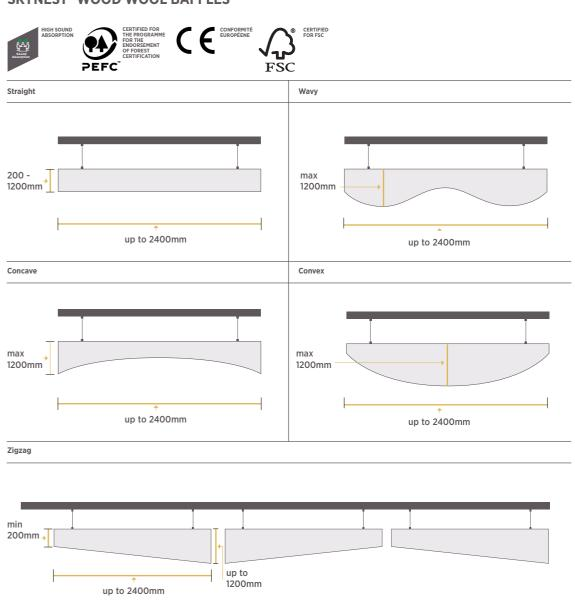




SYSTEMS

CONFIGURATIONS*





* Refer to USG Middle East technical team for the size limitation and suspension accessories. Other configurations are available upon request.







FEATURES & BENEFITS

- Skynest[®] acoustic canopies are a durable and environmentally friendly material made of top-quality wood wool and cement.
- Certified for FSC and the Programme for the Endorsement of Forest Certification (PEFC).
- By combining fire safety with good acoustic and heat insulation properties, this product offers the widest variety of design solutions.
- Can achieve various required sound absorption parameters. The extended sound absorption coefficient can reach up to 0.65 NRC.
- Not only provides sound insulation but also absorbs excess moisture in rooms. Does not change shape or warp in high humidity rooms.
- Featuring endless shapes, system configuration and layouts allowing the designers for freedom in design.

APPLICATIONS

- Public and office premises
- Recording studios, radio and TV studios
- Schools and kindergartens
- Concert halls, theaters, cinemas
- Industrial and production premises
- Restaurants

Frequency, Hz 125 250 500 1000 2000 4000 NRC* 0.60 **0.60 0.55 0.65 0.85** 0.95 **0.65** 25mm

* Calculated to ASTM C 423-01





SKYNEST® WOOD WOOL CANOPIES





Consists of a stainless-steel Screw eye hook dropping from the soffit that is fixed on the tiles through helicoidal rotation. Screw hook accessories are adjustable to suit different plenum heights. The Screw hook is designed to safely hold the tile weight of a floated ceiling.

Materials Classification Stainless Steel 1.5mm screw diameter with breaking force of 2.10 KN with eye diameter of 12mm and total height of 40mm

Product Specs Suspension Rope with Cable Gripper & Hook 1.5mm wire diameter

ASTM & Code Standards Stainless Steel Wire: ASTM A 580/A 580M, Type 304, nonmagnetic

Stainless Steel Wire that exceeds design load requirements of ASTM C635

SPECIFICATION DETAILS

EN 13964. Material Classification Type: XIV Pattern: L

Benefits

The panels are suitable for use in premises with a wide range of temperatures and air humidity and provide aesthetic value. With original surface texture, there is an unlimited choice of colors. Due to the natural ingredients, the panels ensure a comfortable micro-climate, typical of premises constructed from wood. Substrate and Surface Finish

Skynest® Wood Wool Acoustical Ceiling

meets the specifications in accordance with

Wood Wool substrate finished with factory applied paint finish Wood Wool 0.5mm, 1mm, 1.5mm, 3mm*

Panel Thickness 25mm

Edge Detail Trim Square blade Weight

1mm Wood Wool: 25mm: 10.5 kg/m² 1.5mm Wood Wool: 25mm: 9.8 kg/m² Noise Reduction Coefficient [NRC] [0.60] [0.65] [1.0]

Color Natural, white, black, grey, or painted according to RAL color chart. Reaction to Fire as per EN 13501-1 1mm Wood Wool: A2-s1, d0 1.5mm Wood Wool: B-s1, d0

Thermal conductivity λ = 0.066 W/mK

Maintenance

Can be cleaned easily with a soft brush or vacuum. To clean panel, use a clean, white cloth with warm water and wipe surface

* 3mm Wood Wool are available upon request, refer to our technical team for more information



Superfine 1 mm Wood Wool Strand Width



1.5 mm Wood Wool Strand Width



Additional Information

increase this variance

airflow within a space.

two.

sales office.

configuration.

Canopies are flat. However, they will

exhibit an inherent deflection, which

to adjacent surfaces is reduced. This

Local environmental conditions may

• Panels must be ordered in multiples of

• Take care to minimize movement due to

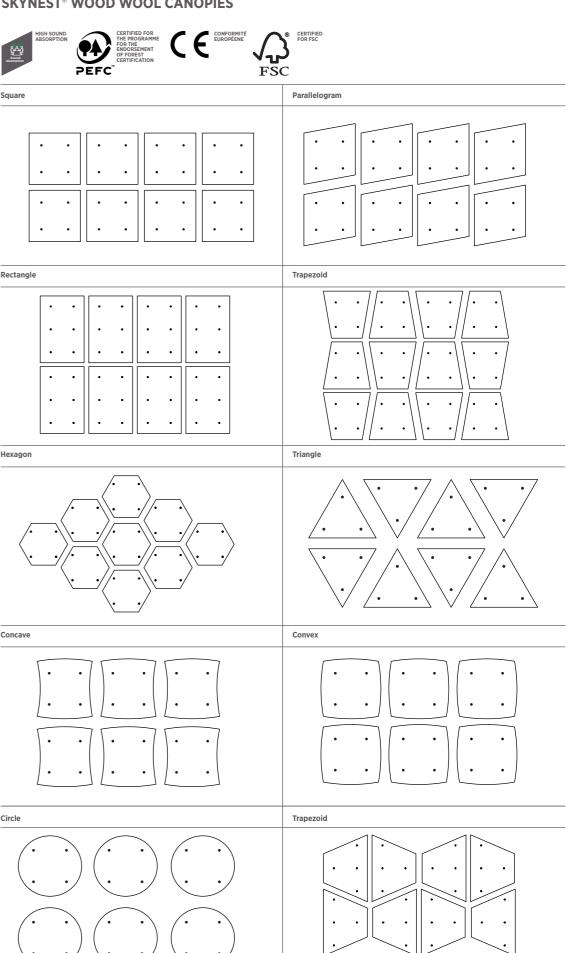
request. Consult your USG Middle East

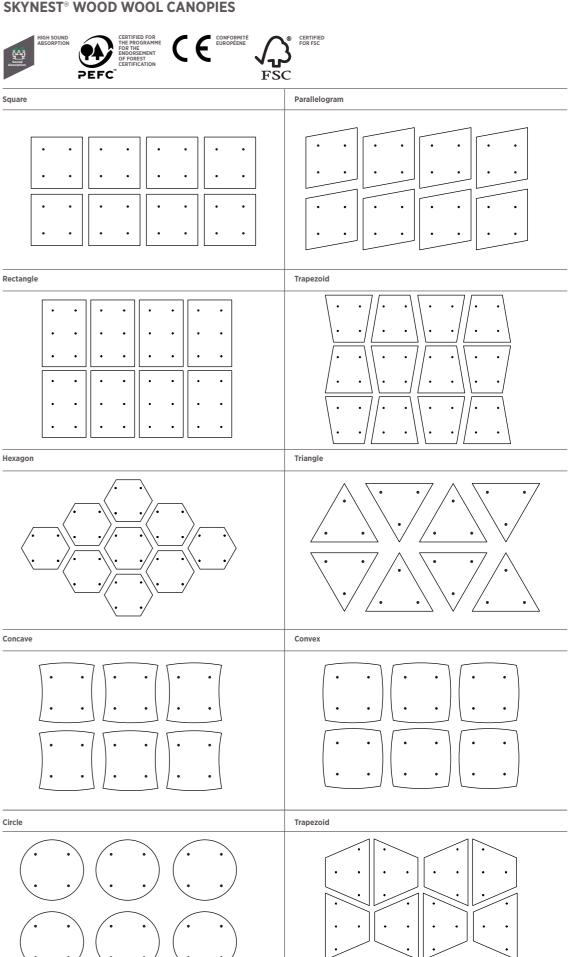
• 3mm Wood Wool is available upon

Available in different shapes &

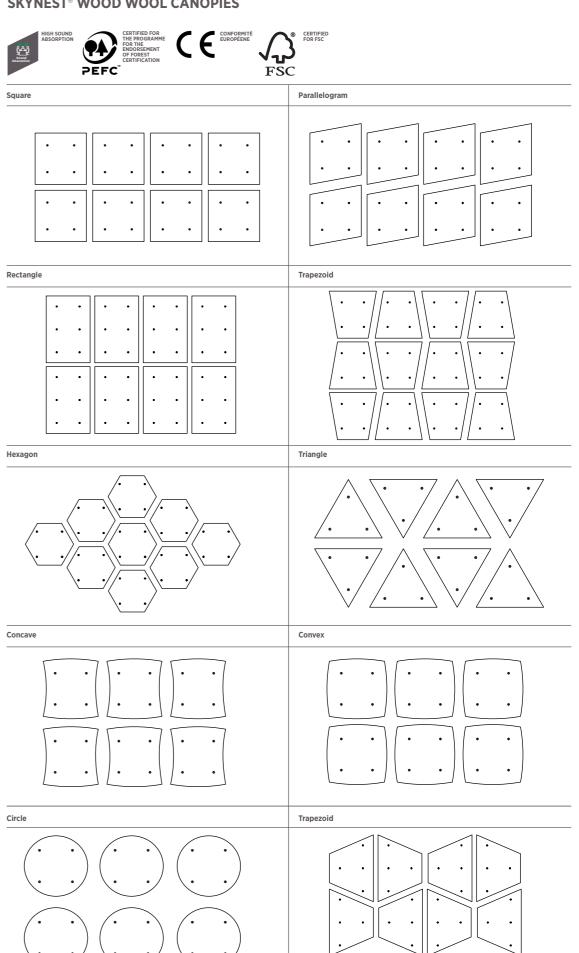
Regular 3 mm Wood Wool Strand Width

SYSTEMS

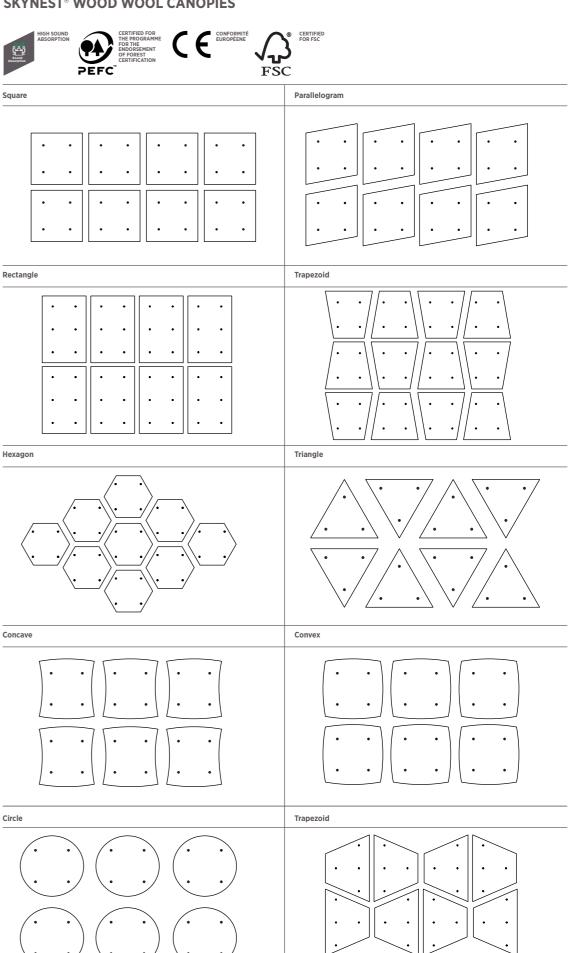


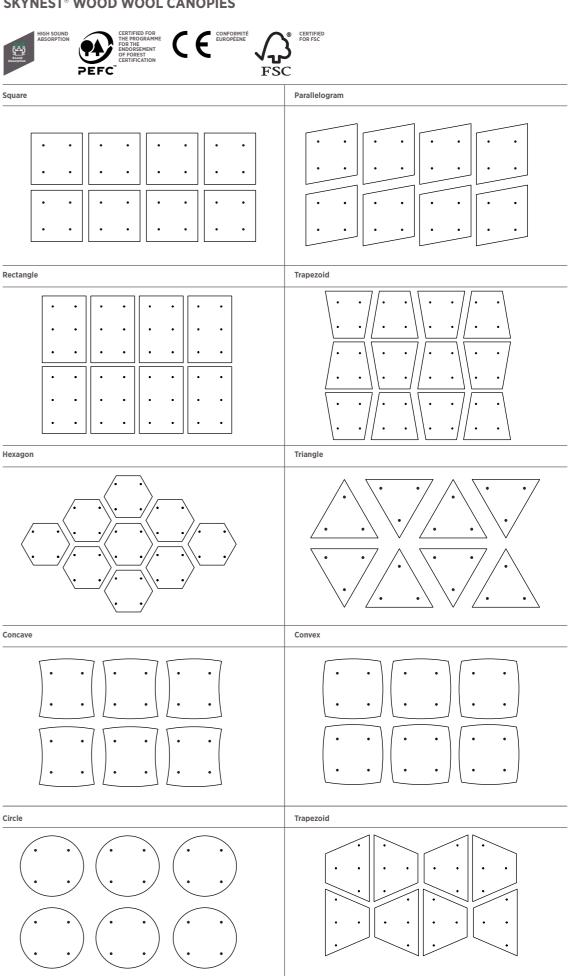






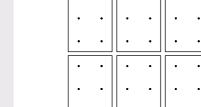






 USG Middle East's Skynest[®] Wood Wool may be more apparent as the proximity deflection should be no more than 5mm.

CONFIGURATIONS*



SKYNEST[®] WOOD WOOL SUSPENDED CEILING

VISIT USGME.COM TO ORDER SAMPLES

Grey Black RAL 7004 RAL 9005

FINISH OPTIONS

White Natural RAL 9003 RAL 1015

SYSTEM DRAWIN

MOOD WOOL

SKYNEST[®]

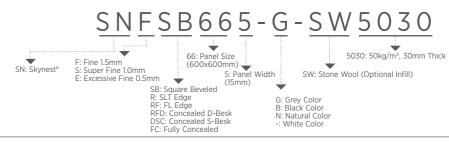
SKYNEST® WOOD WOOL SUSPENDED CEILING

Sound Absorption	PEFC	ENDORSEME OF FOREST CERTIFICATI
DX/DXL SQ Edge	DXT SQ Edge	DX/DXL SLT Edge
Skynest [®] Wood Wool A meets the specification EN 13964. Material Classification		Weight 1mm W
Type: XIV Pattern: L		1.5mm
Benefits The panels are suitable with a wide range of te air humidity and provid With original surface te unlimited choice of cold natural ingredients, the a comfortable micro-cli premises constructed fi	mperatures and e aesthetic value. xture, there is an ors. Due to the panels ensure mate, typical of	Noise F [0.60] Color Natural accordi Reactio 1mm W
Substrate and Surface Wood Wool substrate f applied paint finish		1.5mm Therma λ = 0.0 Mainte
Wood Wool		manne

15mm, 25mm

Square [SQ, SB], Reveal [SLT, FL]

* 3mm Wood Wool are available upon request, refer to our technical team for more information





Excessive Fine 0.5 mm Wood Wool Strand Width

Wood Wool 0.5mm, 1mm, 1.5mm, 3mm*

Panel Thickness

Edge Detail Trim

Concealed [Besk, D-Besk, S-Besk]

ITEM CODIFICATION

GRID PROFILE

SPECIFICATION

OPTIONS

DETAILS




Frequency, Hz	125	250	500	1000	2000	4000	NRC*
15mm	0.55	0.60	0.45	0.60	0.70	0.75	0.60
15mm**	0.80	1.0	1.0	1.0	1.0	1.0	1.0
25mm	0.60	0.60	0.55	0.65	0.85	0.95	0.65
25mm**	0.85	1.0	1.0	1.0	1.0	1.0	1.0
* Calculated to A. ** With acoustical		3-01					

FEATURES & BENEFITS

- Durable and environmentally-friendly decorative acoustical wood wool panels for indoor use.
- Can achieve various required sound absorption parameters. The extended sound absorption coefficient can reach up to 1.0 NRC
- Available in concealed and lay-in options.
- Made from high-quality wood wool and cement.
- Class A Firecode material with great acoustic and thermal insulation capacities.
- Perfectly suitable for the widest range of interior solutions.
- Certified for FSC and the Programme for the Endorsement of Forest Certification (PEFC).
- M1 Formaldehyde emission class.
- Available in 0.5mm, 1.0mm and 1.5mm wood wool strip.
- Available in different colors and panels size configurations.
- Featuring concealed suspension ceiling system with many design configurations for a modern interior design.

APPLICATIONS

- Public and office premises
- Recording studios, radio and TV studios
- Schools and kindergartens
- · Concert halls, theaters, cinemas
- Industrial and production premises Restaurant







1.0 mm Wood Wool Strand Width

1.5 mm Wood Wool Strand Width

SKYNEST[®] WOOD WOOL DIRECT MOUNTING





FEATURES & BENEFITS

- Directly fixed to the ceiling plenum using the drywall suspension system.
- Durable and environmentally-friendly decorative acoustical wood wool panels for indoor use.
- Made from high-quality wood wool and cement.
- Can achieve various required sound absorption parameters. The extended sound absorption coefficient can reach up to 1.0 NRC.
- Class A Firecode material with great acoustic and thermal insulation capacities.
- Perfectly suitable for the widest range of interior solutions.
- Certified for FSC and the Programme for the Endorsement of Forest Certification (PEFC).
- M1 Formaldehvde emission class.
- Available in 0.5mm, 1.0mm and 1.5mm wood wool strip.
- Available in different colors and panel size configurations.

APPLICATIONS

- Public and office premises
- Recording studios, radio and TV studios Schools and kindergartens
- · Concert halls, theaters, cinemas
- Industrial and production premises
- Restaurant



0.85 **1.0 1.0 1.0 1.0 1.0 1.0**

25mm*

* Calculated to ASTM C 423-01

** With acoustical infill

SKYNEST® WOOD WOOL DIRECT MOUNTING



SPECIFICATION DETAILS

Skynest[®] Wood Wool Acoustical Ceiling meets the specifications in accordance with FN 13964 Material Classification Type: XIV Pattern: L Benefits The panels are suitable for use in premises

with a wide range of temperatures and air humidity and provide aesthetic value. With original surface texture, there is an unlimited choice of colors. Due to the natural ingredients, the panels ensure a comfortable micro-climate, typical of premises constructed from wood. Substrate and Surface Finish Wood Wool substrate finished with factory applied paint finish Wood Wool 0.5mm, 1mm, 1.5mm, 3mm* Panel Thickness 15mm, 25mn Edge Detail Trim

Square [SQ, SB], Reveal [SLT, FL], Concealed [Besk, D-Besk, S-Besk]

* 3mm Wood Wool are available upon request, refer to our technical department for more information

ITEM CODIFICATION

SKYNEST® WOOD

MOUNTING SYSTEM COMPONENTS

WOOL DIRECT

SYSTEM

DRAWINGS



SKYNEST® WOOD WOOL DIRECT MOUNTING

Weight

Color



1mm Wood Wool: 15mm: 6.3 kg/m² 25mm: 10.5 kg/m² 15mm Wood Wool 15mm: 5.9 kg/m² 25mm: 9.8 kg/m² Infill Option

30mm to 75mm Noise Reduction Coefficient [NRC] [0.60] [0.65] [1.0]

Natural, white, black, grey, or painted according to RAL color chart. Reaction to Fire as per EN 13501-1 1mm Wood Wool: A2-s1, d0, 1.5mm Wood Wool: B-s1. d0 Thermal conductivity $\lambda = 0.066 \text{ W/mK}$

Maintenance

Can be cleaned easily with a soft brush or vacuum. To clean panel, use a clean, white cloth with warm water and wipe surface

Additional Information

- USG Middle East's Skynest[®] Wood Wool Direct Mounting Ceiling Panels are flat. However, they will exhibit an inherent deflection, which may be more apparent as the proximity to adjacent surfaces is reduced. This deflection should be no more than 5mm. Local environmental conditions may increase this variance.
- Take care to minimize movement due to airflow within a space.
- Installation of wood wool acoustic panels are for interior use in an environment with carefully-controlled humidity and temperature.
- Installation should take place in a clean, dust-free environment.
- · Panels should be stored flat to protect against moisture and dirt.
- Panel surface color may vary from edge color as these are natural materials.

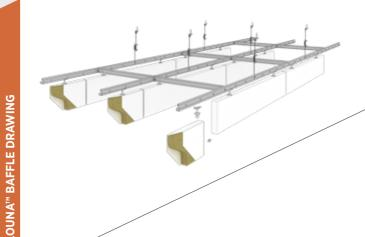


SOFT FIBER CEILING

LOUNA[™] BAFFLE



VISIT USGME.COM TO ORDER SAMPLES

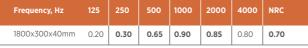


FEATURES & BENEFITS

- An elegant acoustic solution made from stone wool for any space
- Creates spacing in ceiling designs.
- Louna[™] Baffle is a vertical hanging acoustic board encapsulated edges.
- Soft Fiber substrate with monolithic visual reduces installation time.
- Improved acoustic properties at exposed workplaces with NRC values of up to 0.90 (depending on baffle spacing from each other).
- Can accommodate existing elements such as lighting and air conditioning.
- Allows chilled beams or thermal mass heating to function as intended.
- Available in custom sizes and colors upon request.

APPLICATIONS

- Hotels
- Leisure centers
- Restaurants and cafes
- Open-plan areas
- Transportation (airports, bus terminals and train stations)
- Convention halls and concourses



* Calculated to ASTM C 423-01



LOUNA[™] BAFFLE



Consists of a stainless-steel String dropping from the soffit and a Spiral Anchor (Spring) that is fixed on the tiles through helicoidal rotation. The String is adjustable to suit different plenum heights. The Spring is designed to safely hold the tile weight of a floated ceiling.

Materials Classification Stainless Steel 1.5mm wire diameter with breaking force of 2.10 KN Product Specs Suspension Rope with Cable Gripper & Hook dia 1.5mm Spiral Anchor dia 22mm

ASTM & Code Standards Stainless Steel Wire: ASTM A 580/A 580M, Type 304, nonmagnetic. Stainless Steel Wire that exceeds design load requirements of ASTM C635

Spiral Anchor dia 22mm	Cable Gripper with Hook	Wire Rope 1.5mm
	Į	
Connecting Guiding Pin (optional)	(Option 2) Donn [®] Grid Suspension System	Main T Clip 25mm
6P		

Louna[™] Baffle Ceiling meets the specifications in accordance with ASTM E1264.

Materials Classification Type: XX,

Pattern: G

Substrate and Surface Finish

Stone Wool substrate laminated with fiberglass tissue

Thickness 40mm, 50mm

Size

200x600mm, 200x1200mm 200x1800mm, 200x2400mm, 300x600mm, 300x1200mm, 300x1800mm, 300x2400mm, 600x600mm, 600x1200mm,

600x1800mm, 600x2400mm Edge Detail Trim

Square blade

Fixing

Steel String dropping from the soffit and a Spiral Anchor (Spring) that is fixed on the baffle through helicoidal EA Credit 1 | MR Credit 4 | MR Credit 5 | rotation. The String is adjustable to suit different plenum heights. The Spring is designed to safely hold the tile weight of a floated ceiling.

Maintenance

Additional Information

this variance.

120-140 kg/m³ Noise Reduction Coefficient [NRC] with warm water and wipe surface. up to 0.90 depending on baffle thickness and

spacing Mold Prevention Application as per ASTM

Rate 10 prepainted fiberglass scrim and back Light Reflectance Coefficient [LR] 0.88

> Color White, other RAL colors on request

Surface Burning Characteristics as per ASTM F84

Class A Thermal Conductivity

Density

D3273

λ = 0.036 W/m°K Washability / Scrubbability as per ASTM

D4828 & D2486 Exceeds 1000 Wash/Scrub cycles without

surface break or the extent of abrasion upon reauest

Relevant LEED® Credit

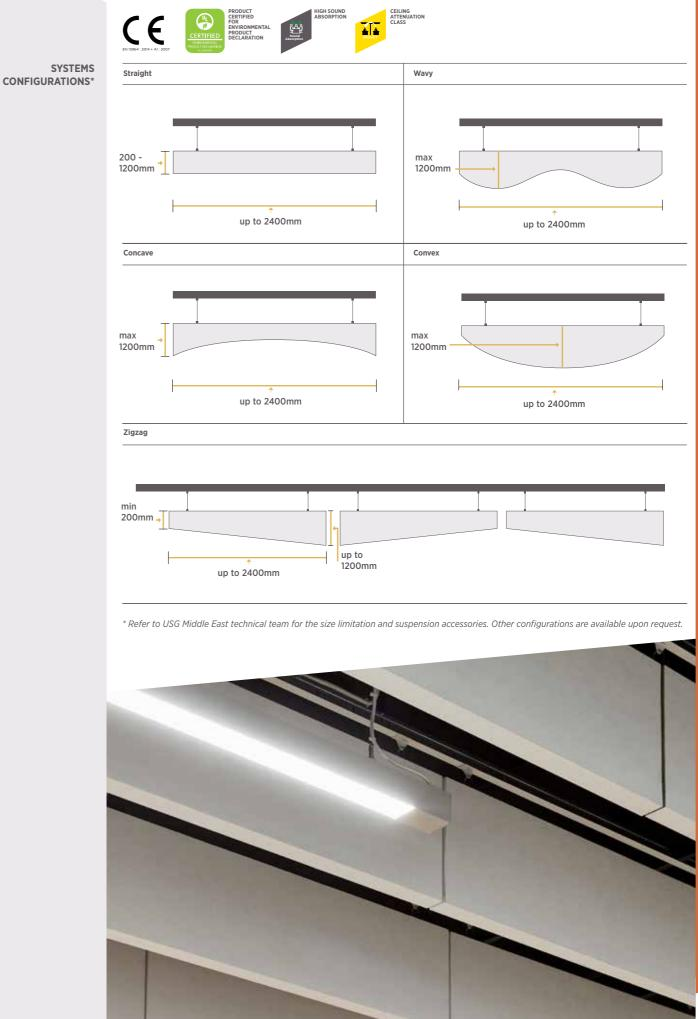
MR Credit 6 IEQ Credit 3 | IEQ Credit 3.2 | IEQ Credit 4.6 | IEQ Credit 8.1 | IE Credit 9



Louna[™] Baffle Edge

132

LOUNA[™] BAFFLE



• Take care to minimize movement due to airflow within a space. Custom sizes rather than the system configuration table. Shape and color options

Can be cleaned easily with a soft brush or

USG Middle East's Skynest Louna[™] Baffles

are flat. However, they will exhibit an inherent

deflection, which may be more apparent as

the proximity to adjacent surfaces is reduced.

This deflection should be no more than 5mm.

Local environmental conditions may increase

vacuum. To clean panel, use a clean, white cloth

are available upon request. Consult your USG Middle East sales office.

LOUNA[™] ELEGANT



FEATURES & BENEFITS

- Top of the line ceiling panel made of stone wool substrate. Monolithic visual reduces installation time.
- Elegant and refined acoustical facing and high performance mineral fleece membrane on the backside.
- Excellent combination of noise reduction (up to NRC-0.95) and sound attenuation (up to CAC-39).
- High light reflectance (LR-0.88) reduces wear and tear on light fixtures and energy use.
- Washable & scrubbable finish.
- Impact & scratch resistant.
- Available in plank sizes compatible with Logix[™] Integrated ceiling system.

APPLICATIONS

- Executive offices
- Educational facilities
- Lobbies and waiting areas
- Sports facilities
- Recording studios
- Restaurants
- Receptions and offices
- Open-plan areas

4								
	Frequency, Hz	125	250	500	1000	2000	4000	NRC*
	19mm	0.60	0.85	0.85	0.95	1.0	1.0	0.90
	19mm-R**	0.55	0.80	0.75	0.90	1.0	1.0	0.85
	25mm	0.65	0.95	0.90	1.0	1.0	1.0	0.95
	25mm-R**	0.60	0.80	0.80	1.0	1.0	1.0	0.90
	25mm-AF***	0.40	0.70	0.85	1.0	1.0	1.0	0.90
	38mm-AF***	0.45	0.65	0.80	0.95	0.95	0.95	0.85
	* Calculated to ** Reveal Edge *** Aluminium F		423-01					

VISIT USGME.COM TO ORDER SAMPLES





LOUNA[™] ELEGANT

	EN 13964 : 2014 + A1 : 2007	CERTIFIED CERTIFIED EXTENSION CERTIFIED EXTENSION CERTIFIED EXTENSION CERTIFIED EXTENSION CERTIFIED FOR ECLARATION	HiGH SOUND ABSORPTION	PRIVACY	CEILING ATTENUAT CLASS	CONCEALED	AVAILABLE IN CONCEALE EDGE	ED Fire	FIRECODE		
TABLE OF PERFORMANCE	Edge Detail	ltem	Size (mm)	NRC	CAC	Light Reflectance	Anti-Mold /Mildew & Sag Resistance	Fire Rating**	Recycled Content	VOC Emission	Cost
				NRC	CAC	Ø		6	3		5
	SQ	LC669 LC229	600*600*19 610*610*19	0.90	25	88%	0	Class A	47%	N/A	\$\$\$
		LC6625 LC2225	600*600*25 610*610*25	0.95	26	88%		Class A	47%	N/A	\$\$\$
		LC3225 LC1425	300*1200*25 310*1220*25	0.90	26	88%		Class A	47%	N/A	\$\$\$\$
		LC6625-AF* LC2225-AF*	600*600*25 610*610*25	0.90	35	88%	0	Class A	47%	N/A	\$\$\$\$
		LC6638-AF* LC2238-AF*	600*600*38 610*610*38	0.85	39	88%		Class A	47%	N/A	\$\$\$\$
	SL	LCR669 LCR229	600*600*19 610*610*19	0.85	27	88%	0	Class A	47%	N/A	\$\$\$\$
		LCR6625 LCR2225	600*600*25 610*610*25	0.90	28	88%	0	Class A	47%	N/A	\$\$\$\$
		LCR3225 LCR1425	300*1200*25 310*1220*25	0.90	28	88%	D	Class A	47%	N/A	\$\$\$\$
		LCR6225 LCR2425	600*1200*25 610*1220*25	0.90	28	88%	0	Class A	47%	N/A	\$\$\$\$
	FL	LCRF669 LCRF229	600*600*19 610*610*19	0.85	27	88%		Class A	47%	N/A	\$\$\$\$
		LCRF6625 LCRF2225	600*600*25 610*610*25	0.90	28	88%		Class A	47%	N/A	\$\$\$\$
		LCRF6225 LCRF2425	600*1200*25 610*1220*25	0.90	28	88%	0	Class A	47%	N/A	\$\$\$\$
		LCRF3225 LCRF1425	300*1200*25 310*1220*25	0.90	28	88%	0	Class A	47%	N/A	\$\$\$\$
	D-BESK	LCRFDC669	600*600*19	0.85	28	88%	0	Class A	47%	N/A	\$\$\$\$\$
		LCRFDC6625	600*600*25	0.90	29	88%	0	Class A	47%	N/A	\$\$\$\$\$
	S-BESK	LCDSC6625	600*600*25	0.90	29	88%	0	Class A	47%	N/A	\$\$\$\$\$
	BESK	LCFC669	600*600*19	0.85	28	88%	0	Class A	47%	N/A	\$\$\$\$\$
		LCFC225	600*600*25	0.90	29	88%	0	Class A	47%	N/A	\$\$\$\$\$

*Aluminium Foil ** To ASTM E84

GRID PROFILE OPTIONS

DX/DXL SQ Edge DXLT SQ Edge DX/DXL SL Edge DXT FL Edge DXF FL Edge DXI FL Edge <u>کال</u>م hh DX/DXL D-BESK DX/DXL S-BESK DX/DXL BESK Edge كلكم e la

LOUNA[™] ELEGANT



Weight

Louna™ Elegant Acoustical Ceiling meets specifications in accordance with ASTM Square:

Materials Classification Type: XX, Pattern: G

E1264.

SPECIFICATION

DETAILS

Substrate and Surface Finish Stone Wool substrate laminated with

prepainted fiberglass scrim and back fiberglass tissue Thickness

19mm, 25mm, 38mm

Size 600 x 600mm, 610 x 610mm, 600 x 1200mm, 610 x 1220mm, 300 x 1200mm, 310 x 1220mm

[25 - 39 dB] D3273 Rate 10

Edge Detail Trim Square, Reveal [SL, FL]

Concealed [D-BESK, S-BESK, BESK]

136







19mm: 2.28 kg/m² 25mm: 3 kg/m² 38mm: 4.55 kg/m² Reveal [SL, FL]: 19mm: 2.85 kg/m² 25mm: 3.75 kg/m² Concealed [D-BESK, S-BESK, BESK]: 19mm: 3.13 kg/m² 25mm: 4.12 kg/m² Noise Reduction Coefficient [NRC] [0.85] [0.90] [0.95]

Ceiling Attenuation Class [CAC]

Mold Prevention Application as per ASTM

Humidity Resistance

Maximum 99% RH / 40°C for ClimaPlus™

FIRE



Standard White similar to RAL 9016. Other colors are available upon request

Surface Burning Characteristics as per ASTM E84

Class A

Thermal Conductivity λ = 0.036 W/m°K

Washability / Scrubbability as per ASTM D4828 & D2486

Exceeds 1000 Wash/Scrub cycles without surface break or the extent of abrasion upon request

Relevant LEED[®] Credit

EA Credit 1 | MR Credit 4 | MR Credit 5 | MR Credit 6 IEQ Credit 3 | IEQ Credit 3.2 | IEQ Credit 4.6 | IEQ Credit 8.1 | IEQ Credit 9

LOUNA[™] ELITE

LOUNA[™] ELITE

LIB964 : 2014 + A1: 2007	CERTIFIED SMICHAMENIA PRODUCT DECLARATION LL.COR(100	PRODUCT CERTIFIED FOR ENVIRONMENTAL PRODUCT DECLARATION	Sound Absorption	HIGH SOUNI ABSORPTIO
	1	1		

Edge Size (mm) Item Detail SQ LEC669 600*600*19 LEC229 610*610*19 LEC629 600*1200*19 LEC249 610*1220*19 LEC6625 600*600*25 LEC2225 610*610*25 LEC6225 600*1200*25 LEC2425 610*1220*25 SL LECR669 600*600*19 LECR229 610*610*19 LECR629 600*1200*19 LECR249 610*1220*19 LECR6625 600*600*25 LECR2225 610*610*25 LECR6225 600*1200*25 LECR2425 610*1220*25 FL LECRF669 600*600*19 LECRF229 610*610*19 LECRF629 600*1200*19 LECRF249 610*1220*19 LECRF6625 600*600*25 LECRF2225 610*610*25 LECRF6225 600*1200*25

* To ASTM E84

DX/DXL	DXLT	DX/DXL	DXT	DXF	DXI
SQ Edge	SQ Edge	SL Edge	FL Edge	FL Edge	FL Edge

Louna™ Elite Acoustical Ceiling meets specifications in accordance with ASTM E1264.

Materials Classification Type: XX,

600 x 600mm, 610 x 610mm,

600 x 1200mm, 610 x 1220mm

Thickness

Size

19mm, 25mm

Edge Detail Trim

Square, Reveal [SL, FL]

Pattern: E, G Substrate and Surface Finish Stone Wool substrate finished with factory applied painted fiberglass scrim and back

[25 - 28 dB] D3273 Rate 10

Weight

Square:

FEATURES & BENEFITS

- Stone Wool substrate with stylish monolithic white surface and high performance mineral fleece membrane on the backside.
- Exceptional sound absorption with NRC values up to 1.0.
- Sanded surface finish with high light reflectance (LR-0.88) reduces wear and tear on light fixtures and energy use.
- Moisture resistance to withstand severe conditions when used with DONN[®] brand suspension system.
- Eco-friendly mineral wool product made from natural stone.
- Washable & scrubbable finish.

APPLICATIONS

- Open-plan offices
- Offices with indirect lighting
- Restaurants and cafes
- Media room
- Conference facilities
- Reception areas
- Libraries

	Frequency, Hz	125	250	500	1000	2000	4000	NRC*
Coefficient	19mm	0.60	0.95	0.85	0.95	1.0	1.0	0.95
ffici	25mm	0.60	1.0	0.90	1.0	1.0	1.0	1.0
ů	*Calculated to A	STM C 4	123-01					

0

VISIT USGME.COM TO ORDER SAMPLES

FINISH OPTIONS

138	

GRID PROFILE OPTIONS

TABLE OF PERFORMANCE

SPECIFICATION DETAILS

LECRF2425

fiberglass tissue

610*1220*25

0.88

PRIVACY		UATION	IRE				
NRC	CAC	Light Reflectance	Anti-Mold /Mildew & Sag Resistance	Fire Rating*	Recycled Content	VOC Emission	Cost
NRC	CAC	Ø	Ø	6	E		5
0.95	25	88%	Ø	Class A	47%	N/A	\$\$\$
0.95	25	88%		Class A	47%	N/A	\$\$\$
1.0	26	88%	Ø	Class A	47%	N/A	\$\$\$\$
1.0	26	88%	٥	Class A	47%	N/A	\$\$\$\$
0.90	27	88%		Class A	47%	N/A	\$\$\$\$
 0.90	27	88%		Class A	47%	N/A	\$\$\$\$
0.95	28	88%		Class A	47%	N/A	\$\$\$\$
0.95	28	88%	Ø	Class A	47%	N/A	\$\$\$\$
0.90	27	88%		Class A	47%	N/A	\$\$\$\$
0.90	27	88%	Ø	Class A	47%	N/A	\$\$\$\$
0.95	28	88%	Ø	Class A	47%	N/A	\$\$\$\$
0.95	28	88%	Ø	Class A	47%	N/A	\$\$\$\$
		1					1

19mm: 2.28 kg/m²

25mm: 3 kg/m²

Reveal [SL, FL]:

19mm: 2.85 kg/m²

25mm: 3.75 kg/m² Noise Reduction Coefficient [NRC]

[0.90] [0.95] [1.0]

Ceiling Attenuation Class [CAC]

Mold Prevention Application as per ASTM

Humidity Resistance

Maximum 99% RH / 40°C for ClimaPlus™ Light Reflectance Coefficient [LR]

Color

Standard White similar to RAL 9016. Other colors are available upon request

Surface Burning Characteristics as per ASTM E84

Class A

Thermal Conductivity λ = 0.036 W/m°K

Washability / Scrubbability as per ASTM D4828 & D2486

Exceeds 1000 Wash/Scrub cycles without surface break or the extent of abrasion upon request

Relevant LEED® Credit

EA Credit 1 | MR Credit 4 | MR Credit 5 | MR Credit 6 IEQ Credit 3 | IEQ Credit 3.2 | IEQ Credit 4.6 | IEQ Credit 8.1 | IEQ Credit 9

LOUNATM NATURAL

LOUNA[™] NATURAI

TABLE OF PERFORMANCE

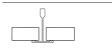
GRID PROFILE

OPTIONS

	PRODUCT CERTIFIED FOR ENVIRONMENTAL PRODUCT ENVIRONMENTAL PRODUCT ENVIRONMENTAL PRODUCT ENVIRONMENTAL	High sound Absorption	e e e e e e e e e e e e e e e e e e e	FIRECODE						
Edge Detail*	Item	Size (mm)	NRC	CAC	Light Reflectance	Anti-Mold /Mildew & Sag Resistance	Fire Rating**	Recycled Content	VOC Emission	Cost
			NRC	CAC	Ø	0	6	E	Þ	5
SQ	LNC665 LNC225	600*600*15 610*610*15	0.90	-	88%	0	Class A	47%	N/A	\$\$
	LNC625 LNC245	600*1200*15 610*1220*15	0.90	-	88%	0	Class A	47%	N/A	\$\$
	LNC669 LNC229	600*600*19 610*610*19	0.95	25	88%		Class A	47%	N/A	\$\$
	LNC629 LNC249	600*1200*19 610*1220*19	0.95	25	88%	0	Class A	47%	N/A	\$\$

* Other edge details are available upon request and subject to minimum order quantity ** To ASTM E84

DX/DXL SQ Edge



SPECIFICATION Louna[™] Natural Acoustical Ceiling meets specifications in accordance with ASTM DETAILS . E1264.

Size

Materials Classification Type: XX, Pattern: G

Substrate and Surface Finish Stone Wool substrate laminated with prepainted fiberglass scrim and back fiberglass tissue Thickness

15mm, 19mm

600 x 600mm, 610 x 610mm,

600 x 1200mm, 610 x 1220mm

Edge Detail Trim

0.88

Color

Weight

[25 dB]

D3273

Rate 10

Standard, Square. Other edges are available upon request



FEATURES & BENEFITS

- Specially engineered for cost-effective commercial projects that require improved sound absorption and a quality aesthetic look.
- Stone Wool substrate with monolithic white surface and mineral fleece membrane on the backside.
- High sound absorption with NRC values up to 0.95.
- High light reflectance (LR-0.88) reduces wear and tear on light fixtures and energy use.
- Moisture resistant to withstand severe conditions when used with DONN[®] brand suspension system.
- Eco-friendly mineral wool product made from natural stone.
- Washable & scrubbable finish.

APPLICATIONS

- Commercial offices
- Warehouses and parking lots
- Offices with indirect lighting
- Restaurants and cafes
- Schools
- Reception areas
- Libraries

282	1								
	Frequency, Hz	125	250	500	1000	2000	4000	NRC*	
Absorption Coefficient	15mm	0.60	0.85	0.80	0.95	1.0	1.0	0.90	
sorp	19mm	0.60	0.90	0.85	1.0	1.0	1.0	0.95	
C Ab									

*Calculated to ASTM C 423-01

VISIT USGME.COM TO ORDER SAMPLES

FINISH OPTIONS

140



DXT SQ Edge

15mm: 1.8 kg/m²

19mm: 2.28 kg/m²

Noise Reduction Coefficient [NRC] [0.90] [0.95]

Ceiling Attenuation Class [CAC]

Mold Prevention Application as per ASTM

Humidity Resistance Maximum 99% RH / 40°C for ClimaPlus™ Light Reflectance Coefficient [LR]

Standard White similar to RAL 9016. Other colors are available upon request

Surface Burning Characteristics as per ASTM E84 Class A

Thermal Conductivity

 λ = 0.036 W/m°K

Washability / Scrubbability as per ASTM D4828 & D2486

Exceeds 1000 Wash/Scrub cycles without surface break or the extent of abrasion upon request

Relevant LEED® Credit

EA Credit 1 | MR Credit 4 | MR Credit 5 | MR Credit 6 IEQ Credit 3 | IEQ Credit 3.2 | IEQ Credit 4.6 | IEQ Credit 8.1 | IEQ Credit 9

LOUNATM HYGIENE



FEATURES & BENEFITS

- Louna™ Hygiene is ISO 4 according to the norm ISO 14644-1 : 2015.
- Superb ceiling panel made of stone wool substrate with water repellent facing membrane designed to be durable and safe with common disinfectants and sealed edges.
- Elegant and refined acoustical facing and high performance mineral fleece membrane on the backside.
- For healthcare facilities this option provides an excellent combination of noise reduction (up to NRC-0.95) and sound attenuation (up to CAC-39) to improve patient recovery.
- High light reflectance (LR-0.88) reduces wear and tear on light fixtures and energy use.
- Recommended to be used with AX grid for hospitals in highhumidity or wet-cleaned areas.
- Washable & scrubbable finish.
- Impact & scratch resistant.
- Available in plank sizes compatible with Logix[™] Integrated ceiling system.

APPLICATIONS AS PER 2018 FGI GUIDELINES

- Class 1 MRI & imaging rooms
- Laboratories
- Laundry areasLobbies

VISIT USGME.COM TO ORDER SAMPLES FINISH OPTIONS

Frequency, Hz 125 250 2000 4000 NRC* 500 1000 0.60 0.85 0.85 0.95 1.0 0.90 1.0 19mm **19mm-R**** 0.55 **0.80 0.75 0.90 1.0** 1.0 0.85 0.65 0.95 0.90 1.0 1.0 1.0 0.95 25mm 25mm-R** 0.60 0.80 0.80 1.0 1.0 1.0 0.90 25mm-AF*** 0.40 0.70 0.85 1.0 1.0 1.0 0.90 **38mm-AF***** 0.45 **0.65 0.80 0.95 0.95 0.95 0.85** * Calculated to ASTM C 423-01 ** Reveal Edge *** Aluminium Foil



LOUNA[™] HYGIENE

	EN 13964 : 2014 + A1 : 2007	PRODUCT CERTIFIED FOR ENVIRONMENTAL PRODUCT DECLARATION	Sound Absorption	HIGH SOUND ABSORPTION	m	CEILING ATTENU/ CLASS	ATION		E ALED File	FIRECODI	HALN	HEALTHCARE APPLICATION
TABLE OF PERFORMANCE	Edge Detail	Item	Size (mr	n)	NRC	CAC	Light Reflectance	Anti-Mold /Mildew & Sag Resistance	Fire Rating**	Recycled Content	VOC Emission	Cost
					NRC	CAC		0	0	3		5
	SQ	LC669H LC229H	600*6 610*61		0.90	25	88%	D	Class A	47%	N/A	\$\$\$
		LC6625H LC2225H	600*6 610*61	600*25 10*25	0.95	26	88%	D	Class A	47%	N/A	\$\$\$
		LC3225H LC1425H	300*12 310*12	200*25 20*25	0.90	26	88%	0	Class A	47%	N/A	\$\$\$\$
		LC6625-AFH* LC2225-AFH*	600*6 610*61	00*25 0*25	0.90	35	88%	D	Class A	47%	N/A	\$\$\$\$
		LC6638-AFH* LC2238-AFH*	600*6 610*61	00*38 0*38	0.85	39	88%	٥	Class A	47%	N/A	\$\$\$\$
	SL	LCR669H LCR229H	600*6 610*61		0.85	27	88%		Class A	47%	N/A	\$\$\$\$
		LCR6625H LCR2225H	600*6 610*61	00*25 0*25	0.90	28	88%	٥	Class A	47%	N/A	\$\$\$\$
		LCR3225H LCR1425H	300*12 310*12	200*25 20*25	0.90	28	88%	٥	Class A	47%	N/A	\$\$\$\$
		LCR6225H LCR2425H	600*1 610*12	200*25 20*25	0.90	28	88%	٥	Class A	47%	N/A	\$\$\$\$
	FL	LCRF669H LCRF229H	600*6 610*61		0.85	27	88%		Class A	47%	N/A	\$\$\$\$
		LCRF6625H LCRF2225H	600*6 610*61	00*25 0*25	0.90	28	88%		Class A	47%	N/A	\$\$\$\$
		LCRF6225H LCRF2425H	600*1 610*12	200*25 20*25	0.90	28	88%	0	Class A	47%	N/A	\$\$\$\$
		LCRF3225H LCRF1425H	300*12 310*12	200*25 20*25	0.90	28	88%	٥	Class A	47%	N/A	\$\$\$\$
	D-BESK	LCRFDC669H	600*6	600*19	0.85	28	88%	0	Class A	47%	N/A	\$\$\$\$\$
		LCRFDC6625H	600*6	600*25	0.90	29	88%	٥	Class A	47%	N/A	\$\$\$\$\$
	S-BESK	LCDSC6625H	600*6	600*25	0.90	29	88%	0	Class A	47%	N/A	\$\$\$\$\$
	BESK	LCFC669H	600*6	600*19	0.85	28	88%	٥	Class A	47%	N/A	\$\$\$\$\$
		LCFC225H	600*6	600*25	0.90	29	88%	٥	Class A	47%	N/A	\$\$\$\$\$
	*Aluminium Foil ** To ASTM E84	-					-			-		
GRID PROFILE OPTIONS	DX/DXL SQ Edge	DXLT SQ Edge		AXCE SQ Edge		DX SL	/DXL Edge	D) FL	(T . Edge		DXF FL Edge	
	DXI FL Edge	DX/DXL D-BESK		DX/DXL S-BESK			/DXL SK Edge					

وعلم

ولك ا

교노

_rlh

LOUNA[™] HYGIENE



Weight Square:

SPECIFICATION Louna™ Hygiene Acoustical Ceiling meets specifications in accordance with ASTM DETAILS F1264

> **Materials Classification** Type: XX, Pattern: G

Substrate and Surface Finish Stone Wool substrate laminated with prepainted fiberglass scrim with sealed edges and water repellent membrane and back fiberglass tissue

Water Absorbance Repellency membrane that resists mild water drippage for up to 2 hrs

Thickness 19mm, 25mm, 38mm

Size 600 x 600mm, 610 x 610mm, 600 x 1200mm, 610 x 1220mm, 300 x 1200mm, 310 x 1220mm

Edge Detail Trim Square, Reveal [SL, FL] Concealed [D-BESK, S-BESK, BESK]

14644-1 ISO 4 D3273 Rate 10

144





19mm: 2.28 kg/m² 25mm: 3 kg/m² 38mm: 4.55 kg/m² Reveal [SL, FL]: 19mm: 2.85 kg/m² 25mm: 3.75 kg/m² Concealed [D-BESK, S-BESK, BESK]: 19mm: 3.13 kg/m² 25mm: 4.12 kg/m² Noise Reduction Coefficient [NRC] [0.85] [0.90] [0.95]

Ceiling Attenuation Class [CAC]

[25 - 39 dB]

Clean Room Classification as per ISO

Mold Prevention Application as per ASTM

Humidity Resistance

Maximum 99% RH / 40°C for ClimaPlus™





HEALTHCARE APPLICATION

Light Reflectance Coefficient [LR] 0.88

Color

Standard White similar to RAL 9016. Surface Burning Characteristics as per ASTM E84 Class A

Thermal Conductivity

 λ = 0.036 W/m°K

Washability / Scrubbability as per ASTM D4828 & D2486

Exceeds 1000 Wash/Scrub cycles without surface break or the extent of abrasion upon request

Relevant LEED® Credit

LOUNA[™] HI CAC

VISIT USGME.COM **FINISH OPTION**

LOUNA[™] HI CAC

TABLE PERFORMAN	
M TO ORDER SAMPLES	
NS STATES STATES	
Dark Yellow Grey	
GRID PROF	
Brown	NS
SPECIFICATI	ON
DETA	ILS
영양 승규는 것을 위한 것을 얻는 것을 하는 것을 수 있다. 이렇게 하는 것을 수 있다. 이렇게 하는 것을 수 있다. 이렇게 하는 것을 하는 것을 수 있다. 이렇게 아니는 것을 수 있다. 이렇게 아니는 것을 수 있다. 이렇게 아니는 것을 수 있다. 이렇게 하는 것을 수 있다. 이렇게 하는 것을 수 있다. 이렇게 하는 것을 수 있다. 이렇게 아니는 것을 수 있다. 이렇게 하는 것을 하는 것을 수 있다. 이렇게 아니는 것을 수 있다. 이렇게 하는 것을 수 있다. 이렇게 하는 것을 수 있다. 이렇게 하는 것을 수 있다. 이렇게 아니는 것을 수 있다. 이렇게 하는 것을 수 있다. 이렇게 아니는 것을 수 있다. 이렇게 하는 것을 수 있다. 이렇게 아니는 것을 수 있다. 이렇게 하는 것을 수 있다. 이렇게 아니는 것을 하는 것을 수 있다. 이렇게 아니는 것을 수 있다. 이렇게 하는 것을 수 있다. 이렇게 아니는 것을 수 있다. 이렇게 아니는 것을 하는 것을 수 있다. 이렇게 아니는 것을 수 있다. 이렇게 아니는 것을 수 있다. 아니는 것을 수 있다. 이렇게 아니는 것을 수 있다. 아니는 것이 것을 수 있다. 아니는 것이 하는 것이 하는 것이 하는 것이 하는 것이 않다. 아니는 것이 않다. 아니는 것이 하는 것이 않다. 아니는 것이 하는 것이 않다. 아니는 것이 않는 것이 않다. 아니는 것이 하는 것이 않다. 아니는 것이 않는 것이 않다. 이 하는 것이 아니는	
전상적 공항 것 같은 것은 것은 것 같은 것 같이 있다.	
20년 22년 22년 22년 22년 22년 22년 22년 22년 22년	

FEATURES & BENEFITS

- Balanced Acoustics. High-NRC and High-CAC.
- Specifically engineered when high acoustic performance is needed to satisfy high-frequency performance criteria.
- Hybrid ceiling panel is made of soft fiber substrate with wet-felted mineral fiber substrate on the rear side. Finished with painted fiberglass scrim and sealed edge.
- Excellent combination of noise reduction (up to NRC-0.90 for 53mm) and sound attenuation (up to CAC-42).
- Impact & scratch resistant finish scrim.
- Available in different colors.

APPLICATIONS

- Recording studios and radio stations
- Music and sports hall
- Industrial premises
- Convention halls and concourses
- Restaurants
- Sports facilities

	and the								
	Frequency, Hz	125	250	500	1000	2000	4000	NRC*	
bsorption oefficient	43mm	0.45	0.50	0.85	1.0	1.0	1.0	0.85	
Sorp	53mm	0.40	0.50	0.90	1.0	1.0	1.0	0.90	
ã ő i									

*Calculated to ASTM C 423-01

C E EN 1564 : 2014 + A1 : 2007	RASSORPTION	1	CEILING ATTENUATION CLASS
Edge Detail	Item		Size (mm)
SQ	LCX6643-MF LCX2243-MF LCX6243-MF		600*600*43 610*610*43 600*1200*43
	LCX2443-MF		610*1220*43
	LCXX6253-MF LCXX2453-MF		600*600*53 610*610*53
	LCXX6253-MF		600*1200*53 610*1220*53
FL	LCXRF6643-M LCXRF2243-M	IF	600*600*43 610*1220*43
	LCXRF6243-M		600*1200*43
	LCXRF2443-M		610*1220*43
	LCXXRF6253-		600*600*53
	LCXXRF2453-		610*1220*53 600*1200*53
	LCXXRF2253-		610*1220*53
DX/DXL SQ Edge		DX1 SQ	Edge
]]		
Louna™ Hi CAC A meets the specifi accordance with	cations in		Weight 43mm [8.85 kg/m ² 53mm [12 kg/m ²]
Materials Classifi Type: XX,	cation		Noise Reduction C [0.85] [0.90]
Pattern: G			Colling Attonuatio

Substrate and Surface Finish

Soft fiber substrate attach with wetfelted mineral fiber substrate on the rear side, and laminated with factory-applied painted fiberglass scrim on the surface

Thickness 43mm. 53mm

Size 600 x 600mm, 610 x 610mm, 600 x 1200mm, 610 x 1220mm Edge Detail Trim Square, Reveal [FL]

0.88 Color Standard White similar to RAL 9016. Other colors are available upon request

NRC	CAC	Light Reflectance	Anti-Mold & Mildew/ Sag Resistance	Fire Rating	Recycled Content	VOC Emission	Cost
NRC	CAC	Ø	D		E	R	\$
0.85	42	88%		6	40%	N/A	\$\$\$\$\$
 0.85	42	88%		6	40%	N/A	\$\$\$\$\$
 0.90	41	88%		6	40%	N/A	\$\$\$\$\$
 0.90	41	88%		0	40%	N/A	\$\$\$\$\$
 0.85	42	88%		6	40%	N/A	\$\$\$\$\$
 0.85	42	88%		Ø	40%	N/A	\$\$\$\$\$
 0.90	41	88%		6	40%	N/A	\$\$\$\$\$
 0.90	41	88%		6	40%	N/A	\$\$\$\$\$

DXF FL Edge DXT FL Edge rtiin.

g/m²],

[41 - 42 dB]

D3273

Rate 10

on Coefficient [NRC]

Ceiling Attenuation Class [CAC]

Mold Prevention Application as per ASTM

Humidity Resistance Maximum 99% RH / 40°C Light Reflectance Coefficient [LR]

Surface Burning Characteristics as per ASTM E84 Class A

Thermal Conductivity:

Fiber glass: λ = 0.036 W/m°K Mineral fiber: $\lambda = 0.057 \text{ W/m}^{\circ}\text{K}$

Washability / Scrubbability as per ASTM D4828 & D2486

Exceeds 1000 Wash/Scrub cycles without surface break or the extent of abrasion upon request

Relevant LEED[®] Credit

LOUNA[™] HI CAC BLACK

LOUNA[™] HI CAC BLACK

HIGH SOUND

CEILING

Item	Size (mm)	NRC	CAC	Light Reflectance	Anti-Mold & Mildew/ Sag Resistance	Fire Rating	Recycled Content	VOC Emission	Cost
		NRC	CAC	Ø	Ø	Ø	E	<	5
LCX6643B-MF LCX2243B-MF	600*600*43 610*610*43	0.85	42	-		6	40%	N/A	\$\$\$\$
LCX6243B-MF LCX2443B-MF	600*1200*43 610*1220*43	0.85	42	-		Ø	40%	N/A	\$\$\$\$
LCXX6653B-MF LCXX2253B-MF	600*600*53 610*610*53	0.90	41	-		6	40%	N/A	\$\$\$\$
LCXX6253B-MF LCXX2453B-MF	600*1200*53 610*1220*53	0.90	41	-		0	40%	N/A	\$\$\$\$
			DXT SQ Ed	lge					
				Q					
	LCX6643B-MF LCX2243B-MF LCX6243B-MF LCX2443B-MF LCX2443B-MF LCXX6653B-MF LCXX2253B-MF LCXX6253B-MF	LCX6643B-MF 600*600*43 LCX2243B-MF 610*610*43 LCX6243B-MF 600*1200*43 LCX2443B-MF 610*1220*43 LCX2653B-MF 600*600*53 LCXX2253B-MF 610*610*53 LCXX6253B-MF 600*1200*53	LCX6643B-MF 600*600*43 0.85 LCX2243B-MF 610*610*43 0.85 LCX6243B-MF 600*1200*43 0.85 LCX2443B-MF 610*120*43 0.85 LCX243B-MF 610*120*43 0.85 LCX243B-MF 610*120*43 0.85 LCX243B-MF 610*610*53 0.90 LCXX2653B-MF 610*610*53 0.90 LCXX6253B-MF 600*1200*53 0.90	LCX6643B-MF 600*600*43 0.85 42 LCX2243B-MF 610*610*43 0.85 42 LCX2243B-MF 600*1200*43 0.85 42 LCX2443B-MF 610*1220*43 0.85 42 LCX2443B-MF 600*600*53 0.90 41 LCXX6653B-MF 600*600*53 0.90 41 LCXX2253B-MF 610*120*53 0.90 41 LCXX2453B-MF 600*1200*53 0.90 41	Item Size (mm) NRC CAC Reflectance Image: Constraint of the state of the	Item Size (mm) NRC CAC Reflectance Resistance Image: Constraint of the state of th	Item Size (mm) NRC CAC Reflectance Resistance Rating Image: International Conduction of the conduction	Item Size (mm) NRC CAC Reflectance Resistance Rating Content Image: I	Item Size (mm) NRC CAC Reflectance Resistance Rating Content Emission Image: International Content Image: Internatinternating Content Image: Internationalintera

SPECIFICATION Louna™ Hi CAC Black Acoustical Ceiling meets the specifications in DETAILS

TABLE OF PERFORMANCE

GRID PROFILE OPTIONS

> accordance with ASTM E1264. Materials Classification

Pattern: G

Substrate and Surface Finish

Soft fiber substrate attach with wetfelted mineral fiber substrate on the rear side, and laminated with factory-applied painted fiberglass scrim on the surface

Thickness 43mm, 53mm

Type: XX,

Size 600 x 600mm, 610 x 610mm, 600 x 1200mm, 610 x 1220mm Edge Detail Trim Square

[0.85] [0.90] Ceiling Attenuation Class [CAC]

Weight

[41 - 42 dB]

D3273 Rate 10 Humidity Resistance

53mm [12 kg/m²]

Color

ASTM E84 Class A

FEATURES & BENEFITS

- Balanced Acoustics. High-NRC and High-CAC.
- Offered in black to meet the growing demand from cinemas and theaters.
- Specifically engineered when high acoustic performance is needed to satisfy high-frequency performance criteria.
- Hybrid ceiling panel is made of soft fiber substrate with wet-felted mineral fiber substrate on the rear side. Finished with painted fiberglass scrim and sealed edge.
- Excellent combination of noise reduction (up to NRC-0.90 for 53mm) and sound attenuation (up to CAC-42).
- Impact & scratch resistant finish scrim.

APPLICATIONS

- Cinemas and operating theatres
- TV stations
- Recording studios and radio stations
- Music and sports hall
- Bowling alleys
- Industrial premises
- Convention halls and concourses
- Restaurants

	Frequency, Hz	125	250	500	1000	2000	4000	NRC*	
tion	43mm	0.45	0.50	0.85	1.0	1.0	1.0	0.85	
Absorption Coefficient	53mm	0.40	0.50	0.90	1.0	1.0	1.0	0.90	
₹ŭ									

* Calculated to ASTM C 423-01

VISIT USGME.COM TO ORDER SAMPLES

	FIRECODE	
RE		

43mm [8.85 kg/m²],

Thermal Conductivity:

Noise Reduction Coefficient [NRC]

Mold Prevention Application as per ASTM

Maximum 99% RH / 40°C for ClimaPlus™

Black Color similar to RAL 7021 Surface Burning Characteristics as per Fiber glass: $\lambda = 0.036$ W/m°K Mineral fiber: $\lambda = 0.057 \text{ W/m}^{\circ}\text{K}$

Washability / Scrubbability as per ASTM D4828 & D2486

Exceeds 1000 Wash/Scrub cycles without surface break or the extent of abrasion upon request

Relevant LEED® Credit

HALCYON[™] CANOPIES



VISIT USGME.COM TO ORDER SAMPLES

FINISH OPTIONS


. P.

FEATURES & BENEFITS

- Fiberglass substrate with monolithic visual reduces installation time.
- Available in flat and curved system configurations.
- Exceptional Sound Absorption with NRC values up to 1.0.
- High Light Reflectance (LR-0.88) reduces light fixture and energy use.
- Washable & scrubbable finish.
- Ideal for providing both visual accents and acoustical control.
- Easy to install.
- ClimaPlus[™] 30-year limited system warranty against visible sag, mold and mildew.


APPLICATIONS

- Open-plenum areas
- Convention halls and concourses
- Reception and lobby areas
- Offices with indirect lighting
- Media rooms
- Libraries Restaurants
- Retail
- Hospitality



* Calculated to ASTM C 423-01

IRVED



HALCYON[™] CANOPIES



SUSPENSION SYSTEM

Consists of a stainless-steel String dropping from the soffit and a Spiral Anchor (Spring) that is fixed on the tiles through helicoidal rotation. The String is adjustable to suit different plenum heights. The Spring is designed to safely hold the tile weight of a floated ceiling.

Materials Classification Stainless Steel 1.5mm wire diameter with breaking force of 2.10 KN Product Specs Suspension Rope with Cable Gripper & Hook dia 1.5mm Spiral Anchor dia 38mm

ASTM & Code Standards Stainless Steel Wire: ASTM A 580/A 580M, Type 304, nonmagnetic. Stainless Steel Wire that exceeds design load requirements of ASTM C635

Spiral Anchor dia 38mm	Cable Gripper with Hook	Wire Rope 1.5mm
	Į	Ŷ
Connecting Guiding Pin (optional)	(Option 2) Donn [®] Grid Suspension System	Main T Clip 25mm
6P		

SPECIFICATION DETAILS

Ceiling meets the specifications in accordance with ASTM E1264. Materials Classification Type XII, Form 2,

Halcyon™ Canopies Acoustical

Pattern E & G Substrate and Surface Finish

Glasswool substrate laminated with factory applied painted fiberglass scrim and back fiberglass tissue Thickness

Standard: 40mm, other thicknesses are available upon request

Panel Arrangements

Refer to the systems configurations

Edge Detail Trim

table

Square encapsulated Weight 40mm [4.4 kg/m²]

Noise Reduction Coefficient [NRC] [1.0]

Mold Prevention Application as per ASTM

D3273 Rate 10 **Humidity Resistance** Maximum 99% RH / 40°C

Light Reflectance Coefficient [LR] Based on the finish color, up to 0.88 Color

Standard White similar to RAL 9016. Other colors are available upon request

Surface Burning Characteristics as per ASTM E84

Class A

Recycled Content 40%

Thermal Conductivity λ = 0.034 W/m°K

Washability / Scrubbability as per ASTM D4828 & D2486


Exceeds 1000 Wash/Scrub cycles without surface break or the extent of abrasion upon request

Maintenance

Panel can be cleaned easily with a soft brush or vacuum. To clean panel, use a clean, white cloth with warm water or a mild detergent and wipe panel surface.

Additional Information

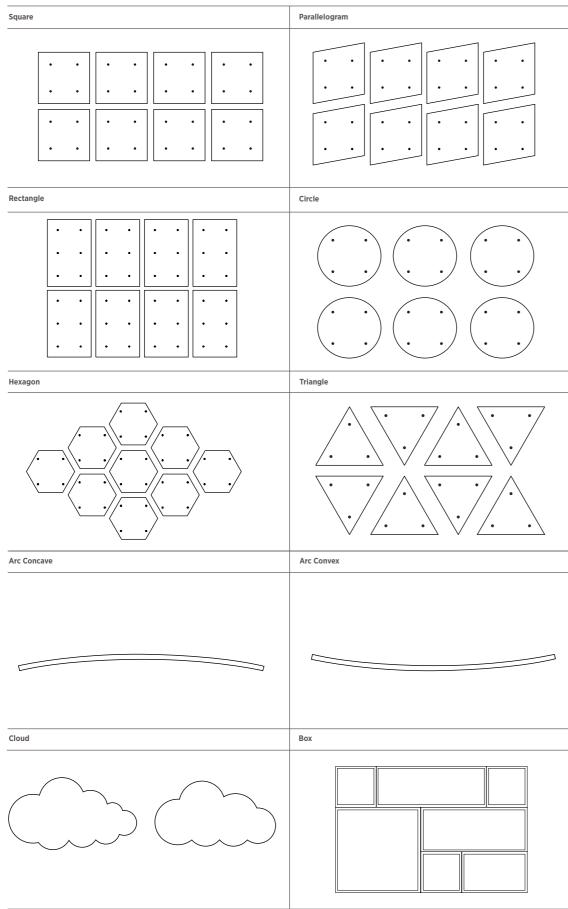
- USG Middle East's Halcyon™ Canopies are flat. However, they will exhibit an inherent deflection, which may be more apparent as the proximity to adjacent surfaces is reduced. This deflection should be no more than 5mm. Local environmental conditions may increase this variance.
- Take care to minimize movement due to airflow within a space.
- Panels must be ordered in multiples of two.
- Custom sizes rather than the system configuration table. Shape and color options are available upon request. Consult your USG Middle East sales office.



HALCYON[™] CANOPIES



SYSTEMS CONFIGURATIONS*



.

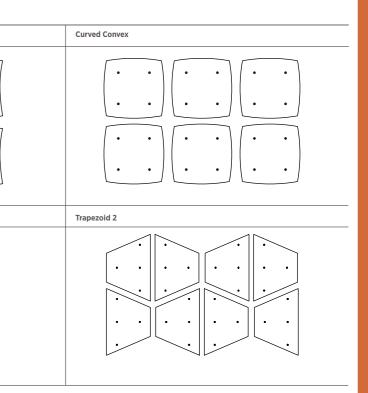


HALCYON[™] CANOPIES

Trapezoid 1



Halcyon™ Canopies Edge



* Refer to USG Middle East technical team for the size limitation and suspension accessories. Other shapes are available upon request.




TRANQUILLE

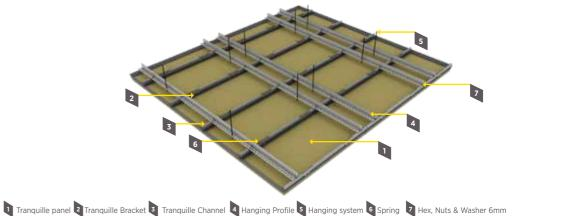
TRANQUILLE

SYSTEM DRAWINGS

SPECIFICATION

DETAILS





accordance with ASTM E1264.	
accordance with ACTM F12C4	
Franquille meets the specifications	i

Wool substrate laminated with

Noise Reduction Coefficient [NRC]

Ceiling Attenuation Class [CAC]

Type: XX,

Pattern: F G

fiberglass tissue

Thickness

40mm

Weight

[1.0]

[33 dB]

Rate 10

ASTM D3273

4.8 kg/m²

Form: 2,

Light Reflectance Coefficient [LR] 0.88 Color

Substrate and Surface Finish Stone prepainted fiberglass scrim and back ASTM E84 Class A

> Thermal Conductivity λ = 0.036 W/m°K

D4828 & D2486

request

Relevant LEED[®] Credit

Mold Prevention Application as per



- Made of Soft fiber panels and torsion spring hanging system. • Excellent for critical lighting applications for High Light Reflectance (0.88).
- Excellent combination of noise reduction (up to NRC-1.0) and aesthetic appearance.
- Features a concealed suspension ceiling system with many design configurations that can fit any contemporary interior design.
- All panels are demountable allowing easy access to plenum for simple maintenance.
- Configurable panel sizes, shapes and layouts allowing for design freedom.

APPLICATIONS

- Airports
- Train stations
- Commercial spaces
- Offices
- Lounges
- Open halls
- Restaurants



*Calculated to ASTM C 423-01

in Humidity Resistance Maximum 99% RH / 40°C

Standard: White similar to RAL 9016. Other colors are available upon request Surface Burning Characteristics as per

Washability / Scrubbability as per ASTM

Exceeds 1000 Wash/Scrub cycles without surface break or the extent of abrasion upon

EA Credit 1 | MR Credit 4 | MR Credit 5 | MR Credit 6 IEQ Credit 3 | IEQ Credit 3.2 | IEQ Credit 4.6 | IEQ Credit 8.1 | IEQ Credit 9

Maintenance

Panel can be cleaned easily with a soft brush or vacuum. To clean panel, use a clean, white cloth with warm water or a mild detergent and wipe panel surface

Additional Information

- USG Middle East's Tranquille panels are flat. However, they will exhibit an inherent deflection, which may be more apparent as the proximity to adjacent surfaces is reduced. This deflection should be no more than 1-2mm. Local environmental conditions may increase this variance.
- Custom sizes and color options are available upon request. Consult your USG Middle East sales office.
- Take care during installation and handling of panels.
- Stone Wool substrate is available upon request. Consult your USG Middle East sales office.
- Different shapes as triangular, hexagonal, trapezoidal are available.

HALCYON™



FEATURES & BENEFITS

• Fiberglass substrate with monolithic visual reduces installation time.

1.40

-

- Exceptional sound absorption with NRC values up to 1.
- Certificated for Environmental Product Declaration (EPD) as per ISO 14025.
- Elegant and refined acoustical facing and high performance mineral fleece membrane on the backside.
- High light reflectance (LR-0.88) reduces light fixture & energy use.
- Washable & scrubbable finish.
- Available in concealed edges D-Besk & S-Besk.
- Impact & scratch resistant.
- Available in plank sizes compatible with Logix[™] integrated ceiling System.
- Available in black for ideal application in cinemas and theaters.

Libraries

APPLICATIONS

- Open-plan areas
- Offices with indirect lighting
 Convention halls and concourses Cinemas and theaters
- Media rooms
- Receptions & lobby areas

Frequency, Hz	125	250	500	1000	2000	4000	NRC*
19mm	0.50	0.90	1.0	0.90	0.95	0.90	0.95
19mm Concealed	0.65	0.85	0.80	0.95	1.0	1.0	0.95
25mm	0.40	0.90	1.0	0.95	1.0	1.0	1.0
25mm Concealed	0.75	0.85	0.85	1.0	1.0	1.0	1.0
38mm	0.60	0.90	1.0	1.0	1.0	1.0	1.0

107	1



HALCYON[™]



TABLE OF PERFORMANCE

Edge Detail	Item	Size (mm)	NRC	CAC	Light Reflectance	& Mildew/ Sag Resistance	Fire Rating*	Recycled Content	VOC Emission	Cost
			NRC	CAC	Ø		1	5		5
SQ	HC669	600*600*19	0.95	24	88%		Class A	40%	N/A	\$\$\$
	HC229	610*610*19								
	HC629	600*1200*19	0.95	24	88%	٥	Class A	40%	N/A	\$\$\$
	HC249	610*1220*19								
	HC6625	600*600*25	1.0	25	88%		Class A	40%	N/A	\$\$\$
	HC2225	610*610*25				Ø				
	HC6638	600*600*38	1.0	31	88%		Class A	40%	N/A	\$\$\$
	HC2238	610*610*38								
SL	HCR669	600*600*19	0.95	25	88%		Class A	40%	N/A	\$\$\$
	HCR229	610*610*19								
	HCR629	600*1200*19	0.95	25	88%	0	Class A	40%	N/A	\$\$\$
	HCR249	610*1220*19								
	HCR6625	600*600*25	1.0	28	88%		Class A	40%	N/A	\$\$\$
	HCR2225	610*610*25								
	HCR6225	600*1200*25	1.0	28	88%	0	Class A	40%	N/A	\$\$\$
	HCR2425	610*1220*25								
	HCR6638	600*600*38	1.0	32	88%	0	Class A	40%	N/A	\$\$\$\$
	HCR2238	610*610*38								
FL	HCRF669	600*600*19	0.95	25	88%	0	Class A	40%	N/A	\$\$\$
	HCRF229	610*610*19								
	HCRF629	600*1200*19	0.95	25	88%		Class A	40%	N/A	\$\$\$
	HCRF249	610*1220*19								
	HCRF6625	600*600*25	1.0	28	88%	0	Class A	40%	N/A	\$\$\$
	HCRF2225	610*610*25								
	HCRF6225	600*1200*25	1.0	28	88%	0	Class A	40%	N/A	\$\$\$\$
	HCRF2425	610*1220*25								
	HCRF6638	600*600*38	1.0	32	88%		Class A	40%	N/A	\$\$\$\$
	HCRF2238	610*610*38								
D-BESK**	HCRFDC669	600*600*19	0.95	28	88%	C	Class A	40%	N/A	\$\$\$\$
	HCRFDC6625	600*600*25	1.0	30	88%	0	Class A	40%	N/A	\$\$\$\$
S-BESK**	HCDSC6625	600*600*25	1.0	30	88%		Class A	40%	N/A	\$\$\$\$
BESK**	HCFC669	600*600*19	0.95	28	88%		Class A	40%	N/A	\$\$\$\$
	HCFC6625	600*600*25	1.0	30	88%		Class A	40%	N/A	\$\$\$\$

*To ASTM E84

**Additional concealed panels configurations are available on special order: 600 x 1200, 600 x 1500, 600 x 1800 and 600 x 2400

GRID PROFILE OPTIONS

DX/DXL SQ Edge	DXT SQ Edge	DX/DXL SL Edge	DXT FL Edge	DXF FL Edge	DXI FL Edge
DX/DXL D-BESK Edge	DX/DXL S-BESK Edge	DX/DXL BESK Edge			

HALCYON[™]





SPECIFICATION Halcyon[™] Acoustical Ceiling meets DETAILS

specifications in accordance with ASTM E1264.

Materials Classification Type: XII, Form: 2, Pattern: E, G

Reveal [SL, FL]

Weight

Square

Substrate and Surface Finish

Glasswool substrate laminated with factory applied painted fiberglass scrim and back fiberglass tissue

Thickness 19mm, 25mm, 38mm

Square, Reveal [SL, FL]

Size 600 x 600mm, 610 x 610mm, 600 x 1200mm, 610 x 1220mm Edge Detail Trim

Concealed [D-BESK, S-BESK, BESK]

D3273

Rate 10

- 19mm [2.1 kg/m²], 25mm [2.3 kg/m²], 38mm [4.2 kg/m²] 19mm [2.1 kg/m²], 25mm [2.75 kg/m²],
- 38mm [4.2 kg/m²] Concealed [D-BESK, S-BESK, BESK] 19mm [2.65 kg/m²],
- 25mm [3.5 kg/m²] Noise Reduction Coefficient [NRC] [0.90] [0.95] [1.0]
- Ceiling Attenuation Class [CAC]
- [24 32 dB]

Mold Prevention Application as per ASTM

Humidity Resistance Maximum 99% RH / 40°C

Light Reflectance Coefficient [LR] 0.88

Color

Standard: White similar to RAL 9016. Other colors are available upon request

Surface Burning Characteristics as per ASTM E84

Class A


Thermal Conductivity λ = 0.034 W/m°K

Washability / Scrubbability as per ASTM D4828 & D2486

Exceeds 1000 Wash/Scrub cycles without surface break or the extent of abrasion upon request

Relevant LEED® Credit

HALCYON[™] HEALTHCARE



FEATURES & BENEFITS

- Halcyon[™] Healthcare is ISO 3 according to the norm ISO 14644-1 : 2015.
- Fiberglass substrate with water repellent facing membrane designed to be durable and safe with common disinfectants.
- Elegant and refined acoustical facing and high performance mineral fleece membrane on the backside.
- Exceptional sound absorption with NRC values up to 1.
- Certificated for Environmental Product Declaration (EPD) as per ISO 14025.
- High light reflectance (LR-0.88) reduces light fixture & energy use.
- Recommended to be used with CE grid for hospitals in highhumidity or wet-cleaned areas.
- Washable & scrubbable finish.
- Impact & scratch resistant.
- Available in plank sizes compatible with Logix[™] integrated ceiling system.

APPLICATIONS AS PER 2018 FGI GUIDELINES

- Class 1 MRI & imaging rooms
 Pharmacies Lobbies
- Laboratories
- Laundry areas
- ICU / NICU
- Waiting areas Ware washing

Frequency, Hz	125	250	500	1000	2000	4000	NRC*
19mm	0.50	0.90	1.0	0.90	0.95	0.90	0.95
19mm Concealed	0.65	0.85	0.80	0.95	1.0	1.0	0.95
25mm	0.40	0.90	1.0	0.95	1.0	1.0	1.0
25mm Concealed	0.75	0.85	0.85	1.0	1.0	1.0	1.0
38mm	0.60	0.90	1.0	1.0	1.0	1.0	1.0



HALCYON[™] HEALTHCARE



TABLE OF PERFORMANCE

Edge Detail	ltem		Size (n	ım)	NRC	CAC	Light Reflectance	Anti-Mold & Mildew/ Sag Resistance	Fire Rating*	Recycled Content	VOC Emission	Cost
					NRC	CAC	Ø		6	ŝ	R	5
SQ	НС669-Н	С	600*	600*19	0.95	24	88%		Class A	40%	N/A	\$\$\$\$
	HC229-H	с	610*6	10*19								
	HC629-H	С	600*	1200*19	0.95	24	88%		Class A	40%	N/A	\$\$\$\$
	HC249-H	с	610*1	220*19				P				
	HC6625-H	HC	600*	600*25	1.0	25	88%		Class A	40%	N/A	\$\$\$\$
	HC2225-H	HC	610*6	10*25								
	HC6225-H	HC	600*	1200*25	1.0	25	88%		Class A	40%	N/A	\$\$\$\$
	HC2425-H	HC	610*1	220*25								
	HC6638-I	HC	600*	600*38	1.0	31	88%	0	Class A	40%	N/A	\$\$\$\$
	HC2238-H	HC	610*6	10*38								
	HC6238-H	HC	600*	1220*38	1.0	31	88%	0	Class A	40%	N/A	\$\$\$\$
	HC2238-H	HC	610*1	220*38								
FL	HCRF662	5-HC	600*	600*25	1.0	28	88%		Class A	40%	N/A	\$\$\$\$
	HCRF222	5-HC	610*6	10*25								
	HCRF622	5-HC	600*	1200*25	1.0	28	88%		Class A	40%	N/A	\$\$\$\$
	HCRF242	5-HC	610*1	220*25								
SL	HCR6625	-HC	600*	600*25	1.0	28	88%		Class A	40%	N/A	\$\$\$\$
	HCR2225	-HC	610*6	10*25								
	HCR6225	-HC	600*	1200*25	1.0	28	88%		Class A	40%	N/A	\$\$\$\$
	HCR2425	-HC	610*1	220*25								
D-BESK**	HCRFDC6	69-HC	600*	600*19	0.95	28	88%	0	Class A	40%	N/A	\$\$\$\$
	HCRFDC6	625-HC	600*	600*25	1.0	30	88%	0	Class A	40%	N/A	\$\$\$\$
S-BESK**	HCDSC66	625-HC	600*	600*25	1.0	30	88%		Class A	40%	N/A	\$\$\$\$
BESK**	HCFC669	-HC	600*	600*19	0.95	28	88%		Class A	40%	N/A	\$\$\$\$
	HCFC662	5-HC	600*	600*25	1.0	30	88%	0	Class A	40%	N/A	\$\$\$\$
DX/DXL SQ Edge	CE SQ Ed	lge		DXLT SQ Edge		DXT FL Edg	je	DXF FL Ed	ge)XI EL Edge	
		Q		Q			Q		Q		Q	
DX/DXL-SL	DX/D D-BES	XL SK Edge		DX/DXL S-BESK Edge		DX/D) BESK						
					1							

GRID PROFILE OPTIONS

*To ASTM E84

**Additional concealed panels configurations are available on special order: 600 x 1200, 600 x 1500, 600 x 1800 and 600 x 2400

HALCYON[™] HEALTHCARE



SPECIFICATION

DETAILS

CONCEALED

Halcyon™ Healthcare Acoustical Ceiling meets specifications in accordance with ASTM E1264.

Weight Square

Materials Classification Type: XII, Form: 2, Pattern: E, G Substrate and Surface Finish

Glasswool substrate laminated with factory applied painted fiberglass scrim and water repellent membrane, and back fiberglass tissue

Water Absorbance Repellency membrane that resists mild water drippage for up to 2 hrs

Thickness 19mm, 25mm, 38mm

600 x 600mm, 610 x 610mm, 600 x 1200mm, 610 x 1220mm Edge Detail Trim

Size

Square, Reveal [SL, FL] Concealed [D-BESK, S-BESK, BESK] [24 - 31 dB] 14644-1 ISO 3 D3273 Rate 10

HEALTHCARE APPLICATION

19mm [2.1 kg/m²], 25mm [2.3 kg/m²], 38mm [4.2 kg/m²] Reveal [SL, FL] 19mm [2.1 kg/m²], 25mm [2.75 kg/m²], Concealed [D-BESK, S-BESK, BESK] 19mm [2.65 kg/m²], 25mm [3.5 kg/m²] Noise Reduction Coefficient [NRC]

[0.90] [0.95] [1.0]

Ceiling Attenuation Class [CAC]

Clean Room Classification as per ISO

Mold Prevention Application as per ASTM

Humidity Resistance -Maximum 99% RH / 40°C Light Reflectance Coefficient [LR]

0.88 Color White similar to RAL 9016. Surface Burning Characteristics as per

ASTM E84 Class A

Thermal Conductivity λ = 0.034 W/m°K

Washability / Scrubbability as per ASTM D4828 & D2486

Exceeds 1000 Wash/Scrub cycles without surface break or the extent of abrasion upon request

Relevant LEED® Credit

HALCYON[™] BLACK

HALCYON[™] BLACK

HIGH SOUND ABSORPTION

PRODUCT CERTIFIED FOR

TABLE OF PERFORMANCE	Edge Detail	Item	Size (mm)	NRC	CAC	Light Reflectance	Anti-Mold & Mildew/ Sag Resistance	Fire Rating**	Recycled Content	VOC Emission	Cost
				NRC	CAC	Ø	0	6	3	R	5
	SQ	HC669B HC229B	600*600*19 610*610*19	0.95	24	-	0	Class A	40%	N/A	\$\$\$
		HC629B HC249B	600*1200*19 610*1220*19	0.95	24	-	Ø	Class A	40%	N/A	\$\$\$
		HC6625B HC2225B	600*600*25 610*610*25	1.0	25	-	D	Class A	40%	N/A	\$\$\$
		HC6238B HC2438B	600*1200*38 610*1220*38	1.0	31	-	٥	Class A	40%	N/A	\$\$\$
		HC6638B HC2238B	600*600*38 610*610*38	1.0	31	-	D	Class A	40%	N/A	\$\$\$
		HCE6650B HCE2250B	600*600*50 610*610*50	0.95	32	-	Ø	Class A	40%	N/A	\$\$\$\$
		HCE6250B HCE2450B	600*1200*50 610*1220*50	0.95	32	-	Ø	Class A	40%	N/A	\$\$\$\$
	D-BESK**	HCRFDC669B	600*600*19	0.95	28	-	Ø	Class A	40%	N/A	\$\$\$\$
		HCRFDC6625B	600*600*25	1.0	30	-	Ø	Class A	40%	N/A	\$\$\$\$
	S-BESK**	HCDSC6625B	600*600*25	1.0	30	-	Ø	Class A	40%	N/A	\$\$\$\$
	BESK**	HCFC669B	600*600*19	0.95	28	-	Ø	Class A	40%	N/A	\$\$\$\$
		HCFC6625B	600*600*25	1.0	30	-	0	Class A	40%	N/A	\$\$\$\$
	*To ASTM E84 **Additional concea	aled panels configurations	s are available on spe	cial order:	600 x 12	200, 600 x 150	00, 600 x 180	0 and 600 x 2	400		
GRID PROFILE OPTIONS	DX/DXL SQ Edge	DXT SQ Edge		DX/DXL D-BESK			DX/DXL S-BESK Ed	ge	DX/D BESK		
		,]

SPECIFICATION DETAILS

Halcyon[™] Black Acoustical Ceiling meets specifications in accordance with ASTM E1264.

Materials Classification

Thickness

Edge Detail Trim

Size

Square

Type: XII, Form: 2, Pattern: E, G Substrate and Surface Finish

19mm, 25mm, 38mm, 50mm

600 x 600mm, 610 x 610mm,

600 x 1200mm, 610 x 1220mm

Concealed [D-BESK, S-BESK, BESK]

Glasswool substrate laminated with factory applied painted fiberglass scrim and back fiberglass tissue

[0.95] [1.0] [24 - 32 dB]

Weight

Square

D3273 Rate 10

APPLICATIONS • Cinemas and operating theatres

• Available in concealed planks.

- Restaurants
- Convention halls and concourses

• Impact & scratch resistant.

FEATURES & BENEFITS

installation time.

• Fiberglass substrate with elegant and refined acoustical

facing and high performance mineral fleece membrane on

the backside. Planks are fully demountable, which reduces

• Light black tile for ideal application in cinemas and theaters.

• Exceptional sound absorption with NRC values up to 1 & high

acoustic sound absorption performance at low frequencies,

satisfying high-performance needs for cinema construction.

- Bowling alleys
- Conferance rooms

A Date	Frequency, Hz	125	250	500	1000	2000	4000	NRC*
Coefficient	19mm	0.50	0.90	1.0	0.90	0.95	0.90	0.95
effi	19mm Concealed	0.65	0.85	0.80	0.95	1.0	1.0	0.95
	25mm	0.40	0.90	1.0	0.95	1.0	1.0	1.0
tio	25mm Concealed	0.75	0.85	0.85	1.0	1.0	1.0	1.0
Absorption	38mm	0.60	0.90	1.0	1.0	1.0	1.0	1.0
P P	50mm	0.60	0.75	0.90	1.0	1.0	1.0	0.95

Calculated to ASTM C 423-01

VISIT USGME.COM TO ORDER SAMPLES

AVAILABLE IN CONCEALED EDGE

Color

Black Color similar to RAL 7021

Surface Burning Characteristics as per ASTM E84

Class A

Thermal Conductivity λ = 0.034 W/m°K

Washability / Scrubbability as per ASTM D4828 & D2486

Exceeds 1000 Wash/Scrub cycles without surface break or the extent of abrasion upon request

Relevant LEED® Credit

EA Credit 1 | MR Credit 4 | MR Credit 5 | MR Credit 6 IEQ Credit 3 | IEQ Credit 3.2 | IEQ Credit 4.6 | IEQ Credit 8.1 | IEQ Credit 9

19mm [2.1 kg/m²], 25mm [2.3 kg/m²],

- 38mm [4.2 kg/m²] Concealed [D-BESK, S-BESK, BESK]
 - 19mm [2.65 kg/m²],
 - 25mm [3.5 kg/m²]

Noise Reduction Coefficient [NRC]

Ceiling Attenuation Class [CAC]

Mold Prevention Application as per ASTM


Humidity Resistance

SOFT FIBER CEILING FINISH OPTIONS


SOFT FIBER **CEILING FINISH OPTIONS**




RAL9003




RAL7045



RAL5015



RAL6010



RAL7043


SOFT FIBER CEILING FINISH OPTIONS








RAL9006



RAL1018




RAL5019



RAL3003



RAL7021



MINERAL FIBER CEILING

ATHENA

ATHENA

TABLE OF	
PERFORMANCE	

C C C C C C C C C C	HIGH SOUND ABSORPTION	NUATION	FIRECODE		AVAILABL IN CONCE EDGE	ALED	HIGH CON	RECYCLED		
Edge Detail	Item	Size (mm)	NRC	CAC	Light Reflectance	Anti-Mold & Mildew/ Sag Resistance	Fire Rating	Recycled Content	VOC Emission	Cost
			NRC	CAC	Ø	D	Ø	E.	<	\$
SQ	ATX666 ATX226	600*600*16 610*610*16	0.70	35	86%		6	68%	Low	\$\$\$
	ATX626 ATX246	600*1200*16 610*1220*16	0.70	35	86%		Ø	68%	Low	\$\$\$
SLT	ATXR666 ATXR226	600*600*16 610*610*16	0.70	35	86%		6	68%	Low	\$\$\$
FLB	ATXRF666 ATXRF226	600*600*16 610*610*16	0.70	35	86%		6	68%	Low	\$\$\$
D-BESK	ATCRFDC669-HNRC	600*600*19	0.65	40	86%			82%	Low	\$\$\$\$
BESK	ATCC669-HNRC	600*600*19	0.65	40	86%			82%	Low	\$\$\$\$

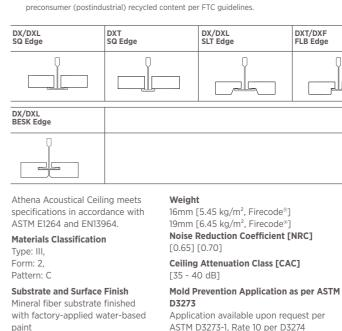
High Recycled Content

Classified as containing greater than 50% total recycled content. Total recycled content is based on product composition of postconsumer and

JKI	υ	۲	ĸ	υ	FI	L	E
	(0	P	EI)	0	N	S

SPECIFICATION

DETAILS



Thickness

16mm, 19mm Size

600 x 600mm, 610 x 610mm, 0.86 600 x 1200mm, 610 x 1220mm Color

Edge Detail Trim

Square. Reveal [SLT, FLB], Concealed [BESK, D-BESK] White similar to RAL 9016 Surface Burning Characteristics as per ASTM E84 Class A

VISIT USGME.COM TO ORDER SAMPLES

FEATURES & BENEFITS

- Accessible acoustical ceiling system with multiple random pin perforation panels.
- Perfect design solution for new-build or renovation projects.
- Available in semi-concealed and fully concealed tiles.
- Ideal for mid to high sound absorption & sound attenuation, which provides balance to room acoustics.
- Excellent for general commercial construction projects.
- Maximum cost-efficiency and design simplicity.
- Available in washable & hygienic paint upon request.
- Specially formulated in 16mm for high acoustic sound absorption specifications of the NRC 0.70.

APPLICATIONS

- Schools
- Corridors
- Lobby areas
- Offices
- Retail Stores

Frequency, Hz	125	250	500	1000	2000	4000	NRC*
16mm	0.30	0.35	0.65	0.90	1.0	0.95	0.70
19mm HNRC	0.35	0.45	0.80	0.70	0.65	0.50	0.65

112

DXT/DXF	DXI	DX/DXL
FLB Edge	FL Edge	D-BESK Edge

ASTM D3273-1, Rate 10 per D3274

Humidity Resistance Maximum 99% RH / 40°C for ClimaPlus™ Light Reflectance Coefficient [LR]

Reaction to Fire as per EN 13501-1 Euroclass A2-s1, d0

Thermal Conductivity $\lambda = 0.05 \text{ W/m}^{\circ}\text{K}$

Washability / Scrubbability as per ASTM D4828 & D2486

Exceeds 1000 Wash/Scrub cycles without surface break or the extent of abrasion upon request

Formaldehyde Classification Class E1 as per EN717-1 Relevant LEED® Credit EA Credit 1 | MR Credit 4 | MR Credit 5 |

MR Credit 6 | IEQ Credit 3 | IEQ Credit 3.2 | IEQ Credit 4.6 | IEQ Credit 8.1 | IEQ Credit 9

AURATONE DESIGNER SERIES

AURATONE DESIGNER SERIES

	EN 13964 : 2014 + A1 : 2007	RECURSION OF CONTRACT OF CONTR	HIGH SOUND ABSORPTION	CEILING ATTENU CLASS	ATION						
TABLE OF PERFORMANCE	Edge Detail	Item	Size (mm)	NRC	CAC	Light Reflectance	Anti-Mold & Mildew/ Sag Resistance	Fire Rating	Recycled Content	VOC Emission	Cost
				NRC	CAC	Ø		6	S	R	\$
	SLT	QCFSR669	600*600*19	0.60	35	82%			25%	Low	\$\$\$
		QCFSR229	610*610*19								
		QTPSR669 QTPSR229	600*600*19 610*610*19	0.70	35	84%			25%	Low	\$\$\$
		QTCR669 QTCR229	600*600*19 610*610*19	0.15	35	84%	٥		32%	Low	\$\$\$\$
		QTCR669 (36/15)	600*600*19	0.15	37	84%			32%	Low	\$\$\$\$
		QTCR229 (36/15) QOLPCR669	610*610*19 600*600*19	0.65	37	85%	0		32%	Low	\$\$\$\$
		QOLPCR229	610*610*19								
		QRDSR669	600*600*19	0.60	35	83%			32%	Low	\$\$\$
		QRDSR229	610*610*19								
		QRDCR669	600*600*19	0.60	35	83%			32%	Low	\$\$\$\$
		QRDCR229	610*610*19								
GRID PROFILE	meets Califor 2017 using a (2821 test met	REENGUARD Gold) certifie nia Department of Public He Classroom Environment. Pro hod to show compliance to . Tests are available on usgr	ealth (CDPH) Standard M duct tested in accordan emission limits on UL 2	4ethod V1.2- ice with UL 818. Section	-						
OPTIONS											
SPECIFICATION DETAILS	ASTM E1264 an	ng meets accordance with d EN13964.	Weight 19mm [4.5 kg/m, Re Noise Reduction Co [0.15] [0.60] [0.65]	efficient [™] CI R (Eu	ass A eaction to F uroclass A2-	ire as p -s1, d0	racteristics er EN 1350 [°]		M E84
	Materials Classi	fication	Ceiling Attenuation	Class [CA	C]		Thermal Conductivity				

Materials Classificat

Type: III, Form: 2,

Pattern: C, D, E, G, K

Substrate and Surface Finish Mineral fiber substrate finished with factory-applied water-based paint Thickness 19mm

Size 600 x 600mm, 610 x 610mm Edge Detail Trim Reveal [SLT]

Color White similar to RAL 9016

[0.83 - 0.85]

FEATURES & BENEFITS

- Shallow geometric square face masks the grid for a uniform look to make it appear as part of the overall ceiling design.
- 360° non-directional pattern with a fresh, clean appearance offers fast, cost-effective installation
- Face scores create illusion of a smaller-scaled ceiling system.
- Available in 4 different face styles ranging from smooth to textured.
- Low to mid-range sound attenuation. Ideal for general commercial construction.
- Fire resistant system options for life safety & protection of property.
- Easy to trim and install.

APPLICATIONS

- Reception
- Shopping centers
- Waiting rooms
- Cafe and restaurants
- General offices
- Luxury retail stores

	Frequency, Hz	125	250	500	1000	2000	4000	NRC*
cient	19mm QCFSR	0.45	0.40	0.50	0.70	0.70	0.60	0.60
beffi	19mm QTPSR	0.35	0.40	0.65	0.85	0.85	0.70	0.70
о С	19mm QOLPCR	0.30	0.45	0.70	0.70	0.70	0.60	0.65
rptic	19mm QRDSR	0.35	0.40	0.50	0.65	0.80	0.90	0.60
Absorption Coefficient	* Calculated to A	STM C 4	123-01					

VISIT USGME.COM TO ORDER SAMPLES

-
//
/+



Weight	Surface Burning
19mm [4.5 kg/m, Regular/ ClimaPlus™]	Class A
Noise Reduction Coefficient [NRC]	Reaction to Fire
[0.15] [0.60] [0.65] [0.70]	Euroclass A2-s1
Ceiling Attenuation Class [CAC]	Thermal Condu
[35 - 37 dB]	$\lambda = 0.057 \text{ W/m}^{\circ}$
Mold Prevention Application as per	Washability / S
ASTM D3273	D2486
Application available upon request per	Exceeds 1000 V
ASTM D3273-1, Rate 10 per D3274	break or the ext

Humidity Resistance Maximum 90% RH / 30°C for ClimaPlus™ Light Reflectance Coefficient [LR]

uctivity ٥K Scrubbability as per ASTM D4828 & Wash/Scrub cycles without surface xtent of abrasion upon request VOC Class Greenguard Gold Formaldehyde Classification Class E1 as per EN717-1 Relevant LEED® Credit EA Credit 1 | MR Credit 4 | MR Credit 5 | MR Credit 6 | IEQ Credit 3 | IEQ Credit 3.2 |

IEQ Credit 4.6 | IEQ Credit 8.1 | IEQ Credit 9

CLEAN ROOM™

CLEAN ROOM™

Edge Detail	Item	Size (mm)	NRC	CAC	Light Reflectance	Anti-Mold & Mildew/ Sag Resistance	Fire Rating	Recycled Content	VOC Emission	Cost
			NRC	CAC	Ø	٥	Ø	E.	<	\$
Q	CLX665 CLX225	600*600*15 610*610*15	0.10	37	80%		6	52%	Low	\$\$\$
	CLX625 CLX245	600*1200*15 610*1220*15	0.10	37	80%		Ø	52%	Low	\$\$\$
	CLX669 CLX229	600*600*19 610*610*19	0.10	38	80%		Ø	52%	Low	\$\$\$
	CLX629 CLX249	600*1200*19 610*1220*19	0.10	38	80%		Ø	52%	Low	\$\$\$
	CLXP669 CLXP229	600*600*19 610*610*19	0.55	38	79%		Ø	52%	Low	\$\$\$
	CLXP629 CLXP249	600*1200*19 610*1220*19	0.55	38	79%		6	52%	Low	\$\$\$

GRID PROFILE OPTIONS

DETAILS

TABLE OF PERFORMANCE

DX/DXL SQ Edge

Clean Room™ Acoustical Ceiling meets specifications in accordance with ASTM E1264 and EN13964.

Materials Classification

Type: X, Pattern: C, G, I

Substrate and Surface Finish Mineral fiber substrates laminated with embossed vinvl-faced membrane and edges are sealed with water-based paint

Thickness

Weight

15mm, 19mm Size 600 x 600mm, 610 x 610mm,

600 x 1200mm, 610 x 1220mm Edge Detail Trim Square

19mm [6.65 kg/m², Firecode®]

15mm [5.25 kg/m², Firecode[®]]

ASTM E84 Class A

[0.79] [0.80]

Color

[0.10] [0.55]

[37 - 38 dB]

14644-1

ISO 5

D3273

FEATURES & BENEFITS

- Has an embossed, vinyl-laminated face with sealed back and edges for use in Class 100 (Clean Room[™] Non-Perforated pattern crossreference to Class 5 per ISO 14644-1). Clean Room™ Perforated pattern also for use in 10M-100M clean rooms for perforated pattern as per Federal standard 209E for Classification of Airborne particles.
- Available in multi perforation pin pattern for acoustic areas with high humidity; is also anti-mold and resists mildew growth.
- Made with Firecode[™] base materials to meet life safety codes.
- Classified HRC panels (High Recycled Content), which is greater than 50%.
- Recommended to be used with CE grid (gasketed tee flanges) for hospitals laboratories and hospital general areas.
- Certified USDA bio based product requirements for food processing areas where Clean Room™ has achieved both biopreferred initiatives: Federal Procurement Preference and Certified Product Labeling.
- Cleanroom classified, meets Federal Spec. 209E for non-perforated "Clean Room™ and workstation specifications in a controlled environment".
- Washable, scrubbable resistance.

APPLICATIONS AS PER 2018 FGI GUIDELINES

- Class 1 MRI & imaging rooms
 Laboratories
- Food preparation
- Food storage
- Hydro-therapy rooms
- Laundry areas Pharmacies
- Ware washing

176

VISIT USGME.COM TO ORDER SAMPLES SPECIFICATION

Frequency, HZ	125	250	500	1000	2000	4000	NRC	
15mm*	0.35	0.15	0.10	0.10	0.15	0.25	0.10	
19mm**	0.35	0.40	0.65	0.60	0.55	0.50	0.55	

*Non-perforated ** Perforated ***Calculated to ASTM C 423-01

CE SQ Edge

Noise Reduction Coefficient [NRC]

Ceiling Attenuation Class [CAC]

Clean Room Classification as per ISO

Mold Prevention Application as per ASTM

Final rating at scale 10 as per ASTM D3273- 12 indicates that Clean room™ is resistant to Mold growth

Humidity Resistance Maximum 99% RH / 40°C for ClimaPlus™

Light Reflectance Coefficient [LR]

White similar to RAL 9003 Surface Burning Characteristics as per

Reaction to Fire as per EN 13501-1 Euroclass A2-s1, d0

Fire Rating as per ASTM E119 3hrs Time-Rated Assembly [D218]

Thermal Conductivity

 $\lambda = 0.057 \text{ W/m}^{\circ}\text{K}$

Washability / Scrubbability as per ASTM D4828 & D2486

Exceeds 1000 Wash/Scrub cycles without surface break or the extent of abrasion

VOC Class Greenguard Gold Formaldehyde Classification Class E1 as per EN717-1 Relevant LEED® Credit EA Credit 1 | MR Credit 4 | MR Credit 5 | MR Credit 6 | IEQ Credit 3 | IEQ Credit 3.2 | IEQ Credit 4.6 | IEQ Credit 8.1 | IEQ Credit 9

CROSS FISSURED

CROSS FISSURED

Edge Detail	Item	Size (mm)	NRC	CAC	Light Reflectance	Anti-Mold & Mildew/ Sag Resistance	Fire Rating	Recycled Content	VOC Emission	Cos
			NRC	CAC	Ø	Ø	Ø	S	<	F
Q	CFS665	600*600*15	0.50	35	82%			25%	Low	\$
	CFS225	610*610*15								
	CFC665	600*600*15	0.50	35	82%			32%	Low	\$
	CFC225	610*610*15								
	CFC625	600*1200*15	0.50	35	82%			32%	Low	\$
	CFC245	610*1220*15								
	CFX665	600*600*15	0.50	35	82%		6	56%	Low	\$
	CFX225	610*610*15								
	CFS669	600*600*19	0.60	37	82%			25%	Low	\$\$
	CFS229	610*610*19								
	CFX669	600*600*19	0.60	37	82%		6	56%	Low	\$\$
	CFX229	610*610*19								
LT	CFSR665	600*600*15	0.50	35	82%			25%	Low	\$
	CFSR225	610*610*15								
	CFCR665	600*600*15	0.50	35	82%			25%	Low	\$\$
	CFCR225	610*610*15								
	CFXR665	600*600*15	0.50	35	82%		6	56%	Low	\$\$
	CFXR225	610*610*15								
	CFSR669	600*600*19	0.60	37	82%			25%	Low	\$\$
	CFSR229	610*610*19								

meets California Department of Public Health (CDPH) Standard Method V1.2-

2017 using a Classroom Environment. Product tested in accordance with UL 2821 test method to show compliance to emission limits on UL 2818. Section 7.1 and 7.2. UL. Tests are available on usgme.com and at spot.ul.com

DX/DXL	DXT	DX/DXL	DXT
SQ Edge	SQ Edge	SLT Edge	FLB Edge

Weight

meets specifications in accordance with ASTM E1264 and EN13964. 15mm [5.1 kg/m², Firecode[®]], 19mm [6.45 kg/m², Firecode®]

> Noise Reduction Coefficient [NRC] [0.50] [0.60]

[35 - 37 dB]

ASTM D3273 Application available upon request per ASTM D3273-1, Rate 10 per D3274

Humidity Resistance Maximum 90% RH / 30°C for ClimaPlus™

Light Reflectance Coefficient [LR] 0.82 Color

White similar to RAL 9016

• Economical, all-purpose ceiling pattern available in various panel sizes.

FEATURES & BENEFITS

EXIT

- Directionally fissured panels are an excellent choice for large ceiling areas.
- Mid-range sound absorption and sound attenuation for a flexible office layout, making it ideal for schools, corridors, and general commercial stores where privacy is not an issue.
- Optional FIRECODE[™] formulation designed to meet life safety codes.
- Meets the emission test criteria as low emitting per standards established by the Collaborative for High-Performance Schools (CHPS) and following ASTM D5116 testing method.

APPLICATIONS

Education

- Corridors and hallways
- Mass merchandisers
- Convenience stores
- Mezzanine and basement
- Warehouse

		-	11-					
	S. P. S.							. 14
	VISIT USGME.COM	1 TO ORI	DER SAMP	PLES				e
								2. 24
							1	
						31		1
					1	1.		and the
				15	3	1		1. S.
5	- 6				20 202 10	1	1	1. 1
1		٠.	8	-	<u>, 1</u>		8	St.
	×	. 5	1.	y 4		Ρ.		<u> </u>
		1	- 2.3	14		1		1. J
	a sector					1	. 7	1.0
6.1	3 7	1.		et.	. : 1	3.		
1	1			1.11	15		Č	1
	-		1.1	2.		1.13	\sim_{π}	5
	1	1			1.00	3	12	
+	·	61	1. 1	5	1	5.0		1.
pe.	1 - 1		1		1.	1.	×	
÷	1 . 12				新			
1 -	\$ ~ F				1			
	r ,			5				
2	Sect	2	T					
1	Frequency, Hz	125	250	500	1000	2000	4000	NRC*
등법	15mm	0.40	0.35	0.40	0.55	0.70	0.75	0.50
Absorption Coefficient	19mm	0.45	0.40	0.50	0.70	0.70	0.60	0.60
åå								

*Calculated to ASTM C 423-01

Materials Classification Type: III, Form: 2, Pattern: C, D Substrate and Surface Finish Mineral fiber substrate finished with factory-applied water-based

paint Thickness 15mm, 19mm

Size

600 x 600mm, 610 x 610mm, 600 x 1200mm, 610 x 1220mm Edge Detail Trim Square, Reveal [SLT]

Cross Fissured Acoustical Ceiling

TABLE OF PERFORMANCE

GRID PROFILE OPTIONS

SPECIFICATION

DETAILS

recycled content is based on product composition of postconsumer and preconsumer (postindustrial) recycled content per FTC guidelines.

15mm [3.6 kg/m², Regular/ ClimaPlus™], 19mm [4.5 kg/m², Regular/ ClimaPlus™],

Ceiling Attenuation Class [CAC]

Mold Prevention Application as per

Surface Burning Characteristics as per ASTM E84 Class A Reaction to Fire as per EN 13501-1 Euroclass A2-s1, d0

Fire Rating as per ASTM E119 2hrs Time-Rated Assembly [J201]

Thermal Conductivity λ = 0.057 W/m°K

Washability / Scrubbability as per ASTM D4828 & D2486

Exceeds 1000 Wash/Scrub cycles without surface break or the extent of abrasion upon request VOC Class

Greenguard Gold

Formaldehyde Classification

Class E1 as per EN717-1

FAVIA

FAVIA

TABLE OF PERFORMANCE

GRID PROFILE OPTIONS

SPECIFICATION

DETAILS

CE EN 13964 : 2014 + A1 : 2007	CEILING ATTENUATION CLASS										
Edge Detail	Item	Size (r	nm)	NRC	CAC	Light Reflectanc	Anti-Mold & Mildew/ Sag e Resistance	Fire Rating	Recycled Content	VOC Emission	Cost
				NRC	CAC	Ø		Ø	S	R	S
SQ	FNS665 FNS225		600*15 510*15	0.25	35	85%			25%	Low	\$
SLT	FNSR665 FNSR225		600*15 510*15	0.25	35	85%			25%	Low	\$
DX/DXL SQ Edge			DXT SQ Edge				DX/I SLT				
] []				<u></u>	
ACTM F12C4 and FN170C4			3.6 kg/m², Re	-		™] E	Reaction to Euroclass A2	2-s1, d0	er EN 1350	1-1	
Materials Clas Type: III, Form: 2.	ssification	[0.25] Ceiling	Attenuation	-	-	λ ν	. = 0.057 W Vashability	/m°K	y Dability as p	er ASTM D	4828
Pattern: D, E		[35 dB]	ty Posistanco			-	D2486 Exceeds 1000 Wash/Scrub cycles without surface				

Substrate and Surface Finish Mineral fiber substrate finished with factory-applied water-based paint Thickness

15mm Size 600 x 600mm, 610 x 610mm Edge Detail Trim Square, Reveal [SLT]

0.85 Color White similar to RAL 9016 ASTM E84

Class A

FEATURES & BENEFITS

- Finest fissuring pattern among USG ME's product portfolio. • Elegant non-directional pattern for a fresh, clean, and white
- appearance. • Cost-effective series is ideal for retail business and general commercial stores.
- High light reflectance ceilings can reduce the number of light fixtures needed while maintaining good indoor environmental air quality.
- Durable and attractive micro-textured white surface for design freedom during installation.

APPLICATIONS

- Groceries
- Corridors and hallways
- Basements
- Administration offices Rest areas
- Cafeterias • Warehouse

24 2 250 500 1000 2000 NRC* ency, Hz 125 0.25 0.25 0.20 0.20 0.30 0.35 0.50

*Calculated to ASTM C 423-01

VISIT USGME.COM TO ORDER SAMPLES

Humidity Resistance Maximum 95% RH / 40°C for ClimaPlus™ Light Reflectance Coefficient [LR]

Surface Burning Characteristics as per

Exceeds 1000 Wash/Scrub cycles without surface break or the extent of abrasion upon request

Formaldehyde Classification Class E1 as per EN717-1

FAVIA ACOUSTIC



1000

0.35 0.35 0.45 0.70 0.75 0.65 0.55

0.80 0.90

ency, Hz 125

*Calculated to ASTM C 423-01

0.30

6mm HNRC

19mm

250

0.35

500

0.60

2000

NRC⁴

0.85 0.65

FEATURES & BENEFITS

- · Micro-fissured non-directional pattern for a cleaner, whiter appearance.
- Elegant light-textured panels with high light reflectance.
- Mid-range sound absorption and sound attenuation which makes it ideal for schools, corridors, and general commercial stores.
- Meets the emission test criteria as low emitting per standards established by the Collaborative for High-Performance Schools (CHPS) and following ASTM D5116 testing method.

APPLICATIONS

- Education
- Corridors and hallways
- Grocery stores
- Administration offices
- Rest Area
- Warehouse

FAVIA ACOUSTIC

TABLE OF PERFORMANCE



< Low Emissions (VOC)

SQ

SLT

DX/DXL SQ Edge

Third party (GREENGUARD Gold) certified for low-emitting performance meets California Department of Public Health (CDPH) Standard Method V1.2-2017 using a Classroom Environment. Product tested in accordance with UL 2821 test method to show compliance to emission limits on UL 2818. Section 7.1 and 7.2. UL. Tests are available on usgme.com and at spot.ul.com

DXT SQ Edge

Weight

[0.55] [0.65]

[35 - 37 dB]

ASTM D3273

FASR669

FASR229

GRID PROFILE OPTIONS

SPECIFICATION DETAILS

Favia Acoustic Acoustical Ceiling meets specifications in accordance with ASTM E1264 and EN13964.

Type: III. Form: 2, Pattern: C, D, E

Substrate and Surface Finish

Mineral fiber substrate finished with factory-applied water-based paint

Thickness

Square, Reveal [SLT]

Materials Classification

16mm, 19mm

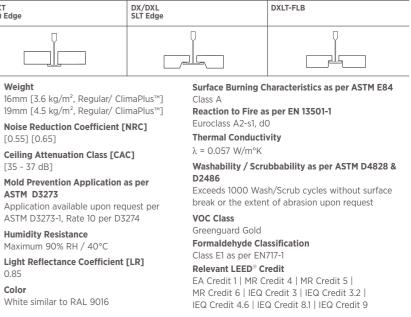
Size 600 x 600mm, 610 x 610mm Edge Detail Trim

0.85 Color White similar to RAL 9016

NRC	CAC	Light Reflectance	Anti-Mold & Mildew/ Sag Resistance	Fire Rating	Recycled Content	VOC Emission	Cost
NRC	CAC	Ø		Ø	E	K	\$
0.65	35	85%			25%	Low	\$\$\$
 0.55	37	85%			25%	Low	\$\$
0.65	35	85%			25%	Low	\$\$\$
 0.55	37	85%			25%	Low	\$\$

600*600*19

610*610*19



GLACIER™

GLACIER™

	CREENGUAD CREENGUAD The constraints of the constrai	ABSORPTION		CEILING ATTENUAT CLASS	TION		
TABLE OF PERFORMANCE	Edge Detail	Item	Size (mm)	NRC		
					NRC		
	FL	708 Paper Back	610*610)*19	0.65		
	SL	715 Paper Back	610*610)*19	0.6		
	meets Califo 2017 using a 2821 test me	ns (VOC) GREENGUARD Gold) certi mia Department of Public Classroom Environment. I thod to show compliance L. Tests are available on u	Health (CDI Product test to emission	PH) Stand ed in acc limits on	dard M ordanc UL 28		
GRID PROFILE OPTIONS	DX/DXL SL Edge			DXT FL Edge	е		
	[
SPECIFICATION DETAILS		stical Ceiling meets in accordance with	Weight 19mm [7 kg/m², Cla 19mm [7.5 kg/m², Fl				
	Materials Class Type: III, Form: 4,	sification	ion Noise Re [0.65] Ceiling A				
	Pattern: F Substrate and	Surface Finish	[35 dB]				
	Cast mineral fi applied finish I	ber with factory paint	Humidity Resistanc Maximum 99% RH / Light Reflectance C				
	Thickness 19mm		0.70 Color	enectai			
	Size 610 x 610mm			availabl	e in va		
	Edge Detail Tr Reveal [SL, FL]						

FEATURES & BENEFITS

- Balanced Acoustics. High-NRC and High-CAC.
- Heavily textured cast product with durable surface that resists scrapes commonly caused by accessing the ceiling plenum.
- Zero VOC emissions exceeds CA Specification 01350.
- Optional Firecode $\ensuremath{^\circ}$ product designed to meet life-safety codes.
- Integral color masks nicks and scratches and enhances lifetime panel appearance.
- HRC (High Recycled Content) to help maximize contribution to LEED[®] recycled content.
- All panels are backed with paper, which acts as a sound barrier and resists air filtration for cleaner panels.

APPLICATIONS

- Libraries
- Restaurant
- Hospitality
- Airport

250

0.26

0.36

*Calculated to ASTM C 423-01

500

0.55

1000

0.99

2000

1.02

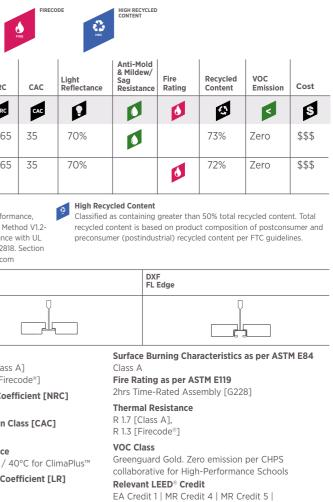
1.02

NRC*

0.65

VISIT USGME.COM TO ORDER SAMPLES

184



MR Credit 6 | IEQ Credit 3 | IEQ Credit 3.2 |

IEQ Credit 4.6 | IEQ Credit 8.1 | IEQ Credit 9

various Color upon

LOGIX™ MINERAL FIBER | SOFT FIBER | METAL



FEATURES & BENEFITS

- Turn your ceiling lighting and utilities into stunning design features with the Logix[™] ceiling system.
- Monolithic, structured ceiling visual using standard components, available in Mineral Fiber, Soft Fiber and Metal.
- Designed to be compatible with a wide selection of 150mm, 200mm, 250mm and 300mm utilities and in various module sizes.
- Exceptional sound absorption with NRC values up to 1.0, based on the ceilings' substrate material.
- High light-reflective finish reduces light fixture and energy use.
- Washable & scrubbable finish.
- Impact & scratch resistant.
- The Logix[™] system is available in different configurations. Refer to our "How To Plan Logix[™] System".

APPLICATIONS

- Open-plan offices
- Space with indirect lighting or natural lighting
- Conference rooms
- Media centers and libraries
- Receptions & lobby areas
- Airport





HOW TO PLAN LOGIX[™] SYSTEM

	ENVIRONMENTAL	PRODUCT CERTIFIED FOR LOW VOC EMISSIONS	HIGH SOUND ABSORPTION	CELLING ATTENUATION CLASS	FIRECODE	
1. UTILITY CHANNEL	Continuous	Fixed		Separated		Crosscut
CONFIGURATION						
2. SYSTEM SUMMARY	Utility Channel Width* Channel Module Spacing (Channel-to-Channel)* Ceiling Module Dimension	1200mm, 1300n	n, 250mm, 300mm nm, 1350mm, 1500mm im ceiling module			
3. GRID PROFILE	DX/DXL SQ Edge SQ	Edge	DX/DXL SL Edge	DXT FL Edge	DXF FL Edge	DXI FL Edge
4. INFILL PANEL EDGE PROFILE	Square	FL]	SL		FLB
5. INFILL PANEL	Mineral Fiber		Soft Fiber		Metal	
SPECIFICATION						
6. CHANNEL PANEL SPECIFICATION	Mineral Fiber		Soft Fiber		Metal	
SPECIFICATION						
7. CHANNEL PANEL	Square	FL		SL		FLB
EDGE PROFILE]			

* Refer to USG Middle East technical team for size limitations and custom options



100.00

OLYMPIA[™]



FEATURES & BENEFITS

- Finely granulated surface texture.
- High light reflectance finish (up to LR-0.88) reduces wear and tear on light fixtures and energy use.
- Economical, non-directional pattern reduces installation time and waste.
- Fire resistant system options for life safety and protection of property.
- Available also in ClimaPlus[™] formulation for 99% humidity resistance and various plank sizes.
- Available in Pedestal edge for 19mm thickness.

APPLICATIONS

- Reception
- Commercial stores
- Libraries
- Banks
- Fitness rooms
- Corridors/stairwell Waiting area
- Nursery
- Retail stores

361108	10								
5 4	Frequency, Hz	125	250	500	1000	2000	4000	NRC*	
Absorption Coefficient	15mm	0.35	0.25	0.15	0.15	0.20	0.30	0.15	
Abs Coe									

*Calculated to ASTM C 423-01





	1	1	I		I	A	1	I	1	
Edge Detail	Item	Size (mm)	NRC	CAC	Light Reflectance	Anti-Mold & Mildew/ Sag Resistance	Fire Rating	Recycled Content	VOC Emission	Cost
			NRC	CAC	Ø	٥	Ø	S	R	S
SQ	OLS665	600*600*15	0.15	33	86%			25%	Low	\$
	OLS225	610*610*15								
	OLC665	600*600*15	0.15	33	88%			39%	Low	\$
	OLC225	610*610*15				P				
	OLC625	600*1200*15	0.15	33	88%			39%	Low	\$
	OLC245	610*1220*15				D				
	OLX665	600*600*15	0.15	35	86%		1	56%	Low	\$\$
	OLX225	610*610*15					6			
PLANKS	OLC325	300*1200*15	0.15	33	88%			39%	Low	\$\$\$
	OLC145	310*1220*15				P				
	OLS669	600*600*19	0.15	37	86%			25%	Low	\$\$\$
	OLS229	610*610*19								
	OLC669	600*600*19	0.15	37	88%			39%	Low	\$\$\$
	OLC229	610*610*19	00			0			2011	
PLANKS	OLC359	300*1500*19	0.15	37	88%			39%	Low	\$\$\$
	OLC159	310*1520*19	0.10		00/0	0		0070	Lon	
SLT	OLSR665	600*600*15	0.15	33	86%	-		25%	Low	\$
	OLSR225	610*610*15	0.10		0070			20/0	Lon	L Å
	OLCR665	600*600*15	0.15	33	88%			39%	Low	\$
	OLCR225	610*610*15	0.15		0070	0		5570	LOW	L Å
PLANKS	OLCR325	300*1200*15	0.15	33	88%			39%	Low	\$\$\$
FEARING	OLCR145	310*1220*15	0.15		0070			5570	LOW	
	OLSR669	600*600*19	0.15	37	86%			25%	Low	\$\$\$
	OLSR229	610*610*19	0.15	57	0070			2370	LOW	1 444
	OLC629	600*1200*19	0.15	37	88%			39%	Low	\$\$\$
	OLC249	610*1220*19	0.15	37	0070	0		3970	LOW	400
	OLCZ49 OLCR629	600*1200*19	0.15	37	88%			39%	Low	\$\$\$
	OLCR029 OLCR245	610*1220*19	0.15	5/	00%	0		33/0	LOW	_{\$\$\$}
	OLCR245 OLSRF665	600*600*15	0.15	33	86%	-		25%		\$
FLB	OLSRF005 OLSRF225		0.15	55	00%			23/0	Low	1
		610*610*15	0.15	77	000/			Z00/		¢
	OLCRF665	600*600*15	0.15	33	88%			39%	Low	\$
PLANKS	OLCRF225	610*610*15	0.15	77	0.00/			700/		600
FLANKS	OLCRF325	300*1200*15	0.15	33	88%	0		39%	Low	\$\$\$
	OLCRF145	310*1220*15	0.15		0.00/	-		250/	 	6.00
	OLSRF669	600*600*19	0.15	37	86%			25%	Low	\$\$\$
	OLSRF229	610*610*19	0.15	77	0.00/			EC0/		
	OLXR629	600*1200*19	0.15	37	86%		6	56%	Low	\$\$\$
	OLXR249	610*1220*19	0.15		0001			700/		
	OLCRF629	600*1200*19	0.15	37	88%	0		39%	Low	\$\$\$
	OLCRF249	610*1220*19	0.17		0.000			700/	<u> </u>	
PEDESTAL	DP10LCRI669	600*600*19	0.15	37	88%	0		39%	Low	\$\$\$
	DP10LCRI229	610*610*19			0.000			700/		***
	DP40LCRI669	600*600*19	0.15	37	88%	0		39%	Low	\$\$\$
	DP40LCRI229	610*610*19		1					1	

OLYMPIA[™]



Pattern: E Substrate and Surface Finish

Mineral fiber substrate finished with factory-applied water-based paint Thickness

15mm, 19mm

Size

Square,

300 x 1200mm, 310 x 1220mm, 300 x 1500mm, 310 x 1520mm, 600 x 600mm, 610 x 610mm, 600 x 1200mm, 610 x 1220mm Edge Detail Trim

Reveal [SLT, FLB, Pedestal]

White similar to RA Surface Burning Characteristics as per ASTM E84 Class A

High Recycled Content

Classified as containing greater than 50% total recycled content. Total recycled content is based on product composition of postconsumer and preconsumer (postindustrial) recycled content per FTC guidelines.

For firechief products.



	DX/DXL SLT Edge	DXT FLB Edge		DXF FLB Edge	DXT PEDESTAL		
15mm 19mm	t [3.6 kg/m ² , Regular/ Clin [5.1 kg/m ² , Firecode [®]], [4.5 kg/m ² , Regular/ Clin [6.45 kg/m ² , Firecode [®]]		Euroclas Fire Rat 2hrs Tin	n to Fire as per EN 1356 ss A2-s1, d0 ting as per ASTM E119 ne-Rated Assembly [J20 I Conductivity			
Noise [0.15]	Reduction Coefficient [N	IRC]	λ = 0.057 W/m°K				
[35 - 3	<pre>Attenuation Class [CAC 7 dB] ity Resistance</pre>	:]	Washability / Scrubbability as per ASTM D4828 & D2486 Exceeds 1000 Wash/Scrub cycles without surface break or the extent of abrasion upon request				
Maxim	um 99% RH / 40°C for C Reflectance Coefficient [Formaldehyde Classification Class E1 as per EN717-1				
0.86-0	-	EN]					
Color White	similar to RAL 9016		EA Credit 1 MR Credit 4 MR Credit 5 MR Credit 6 IEQ Credit 3 IEQ Credit 3.2 IEQ Credit 4.6 IEQ Credit 8.1 IEQ Credit 9				
Surfac	e Burning Characteristic	s as per					

OLYMPIA MICRO™

VISIT USGME.COM TO ORDER SAMPLES

FEATURES & BENEFITS

- Balanced Acoustics. High-NRC and High-CAC.
- Excellent combination of noise reduction (up to NRC-0.70) and sound attenuation (up to CAC-37).
- Excellent for critical lighting applications that require High Light Reflectance (0.88).
- High Humidity Resistance up to RH-99%.
- Light granulated surface texture with virtually invisible microperforation for a smoother look than standard perforations.
 Improves sound absorption. Reduces light fixture & energy usage.
- Fire resistant system options for life safety and protection of property.
- Available in HRC (High Recycled Content) for optimized recycled content formulations to help maximize LEED[®] recycled content contribution and sound absorption.
- Ideal solutions for classroom and educational facilities.
- Upon request, panel faces and back surfaces are treated with a patented, broad-spectrum antimicrobial standard formulation that inhibits mold growth.

• Restaurant and cafe

Sports hall

General offices

Shopping centers

APPLICATIONS

- Classrooms
- Libraries
- Corridors and stairwell
- Reception and lobby areas

250 500 1000 2000 NRC³ Frequency, Hz 125 0.35 0.60 0.55 0.35 0.50 0.65 0.50 15mm 0.30 **0.45 0.70 0.70 0.70 0.60 0.65** 19mm 19mm HNRC 0.45 0.50 0.75 0.85 0.80 0.65 0.70 *Calculated to ASTM C 423-01





194



OLYMPIA MICRO™

EN 13964 : 2014 + A1 : 2007	CERTIFIED ENVIRONMENTAL PODDUCT DECLARATION			Раудст	I	FIRE	Anti Mala	CONCEALED		E	I
TABLE OF	Edge Detail	Item	Size (mm)	NRC	CAC	Light Reflectance	Anti-Mold & Mildew/ Sag Resistance	Fire Rating	Recycled Content	VOC Emission	Cost
				NRC	CAC	Ø	Ø		5	R	5
	SQ	OLPS665 OLPS225	600*600*15 610*610*15	0.55	35	88%			25%	Low	\$
		OLPC665 OLPC225	600*600*15 610*610*15	0.55	35	88%	0		39%	Low	\$
		OLPC625 OLPC245	600*1200*15 610*1220*15	0.55	35	88%			39%	Low	\$
		OLPX665 OLPX225	600*600*15 610*610*15	0.55	36	88%		6	56%	Low	\$\$
		OLPX625 OLPX245	600*1200*15 610*1220*15	0.55	36	88%		0	56%	Low	\$\$
		OLPC325 OLPC145	300*1220*15 310*1220*15 310*1220*15	0.55	35	88%			39%	Low	\$\$
		OLPC669-HNRC OLPC229-HNRC	600*600*19 610*610*19	0.70	37	88%			82%	Low	\$\$\$
		OLPS669 OLPS229	600*600*19 610*610*19	0.65	37	88%			25%	Low	\$\$
		OLPC329 OLPC349	300*1200*19 310*1220*19	0.65	37	88%			39%	Low	\$\$
		OLPC629-HNRC OLPC249-HNRC	600*1220*19 610*1220*19 610*1220*19	0.70	37	88%			82%	Low	\$\$\$
	SLT	OLPSR665 OLPSR225	600*600*15 610*610*15	0.55	35	88%			25%	Low	\$
		OLPCR665 OLPCR225	600*600*15 610*610*15 610*610*15	0.55	35	88%			39%	Low	\$
		OLPSR669	600*600*19	0.65	37	88%			25%	Low	\$\$
		OLPSR229 OLPCR669-HNRC OLPCR229-HNRC	610*610*19 600*600*19	0.70	37	88%			82%	Low	\$\$\$
		OLPXR629 OLPXR249	610*610*19 600*1200*19 610*1220*19	0.65	37	88%		6	56%	Low	\$\$\$
		OLPXR249 OLPCR629-HNRC OLPCR249-HNRC	600*1200*19	0.70	37	88%			82%	Low	\$\$\$
	FLB	OLPSRF665 OLPSRF225	610*1220*19 600*600*15 610*610*15	0.55	35	88%			25%	Low	\$
		OLPCRF665	600*600*15	0.55	35	88%			39%	Low	\$\$
		OLPCRF225 OLPCRF325	610*610*15 300*1200*15	0.55	35	88%			39%	Low	\$\$
		OLPCRF145 OLPSRF669	310*1220*15 600*600*19	0.65	37	88%	-		25%	Low	\$\$
		OLPSRF229 OLPCRF669-HNRC	610*610*19 600*600*19	0.70	37	88%			82%	Low	\$\$\$
		OLPCRF229-HNRC	610*610*19 600*1200*19 610*1220*19	0.70	37	88%			82%	Low	\$\$\$
		OLPCRF249-HNRC OLPCRF329	300*1200*19	0.65	37	88%			39%	Low	\$\$\$
	BESK	OLPCRF349 OLPXC665	310*1220*19 600*600*15	0.55	36	88%		0	56%	Low	\$\$\$\$
		OLPXC669	600*600*19	0.65	37	88%		0	56%	Low	\$\$\$\$
	D-BESK	OLPXRFDC325	300*1200*15	0.55	35	88%		0	56%	Low	\$\$\$\$
		OLPXRFDC355	300*1500*15	0.55	35	88%		0	56%	Low	\$\$\$\$
		OLPXRFDC385	300*1800*15	0.55	35	88%		0	56%	Low	\$\$\$\$
		OLPXRFDC625	600*1200*15	0.55	35	88%		0	56%	Low	\$\$\$\$

OLYMPIA MICRO™

CERTIFIED ENVEROMENTAL RECORD FORCE	D MENTAL GREENGUARD	HIGH SOUND ABSORPTION		CEILING ATTENUATIO CLASS	N Filte	FIRECODE	CONCEALED	AVAILABLE IN CONCEALED EDGE	Rec Ho	IIGH RECYCLED
Edge Detail	Item	Size (mm)	NRC	CAC	Light Reflectance	Anti-Mold & Mildew/ Sag Resistance	Fire Rating	Recycled Content	VOC Emission	Cost
			NRC	CAC	Ø	٥	6	S	2	5
D-BESK	OLPXRFDC655	600*1500*15	0.55	35	88%		6	56%	Low	\$\$\$\$
	OLPXRFDC685	600*1800*15	0.55	35	88%		6	56%	Low	\$\$\$\$
	OLPXRFDC329	300*1200*19	0.65	37	88%		6	56%	Low	\$\$\$\$
	OLPXRFDC359	300*1500*19	0.65	37	88%		6	56%	Low	\$\$\$\$
	OLPXRFDC389	300*1800*19	0.65	37	88%		6	56%	Low	\$\$\$\$
	OLPXRFDC629	600*1200*19	0.65	37	88%		6	56%	Low	\$\$\$\$
	OLPXRFDC659	600*1500*19	0.65	37	88%		6	56%	Low	\$\$\$\$
	OLPXRFDC689	600*1800*19	0.65	37	88%		6	56%	Low	\$\$\$\$

Low Emissions (VOC)

Third party (GREENGUARD Gold) certified for low-emitting performance, meets California Department of Public Health (CDPH) Standard Method V1.2-2017 using a Classroom Environment. Product tested in accordance with UL 2821 test method to show compliance to emission limits on UL 2818. Section 7.1 and 7.2. UL. Tests are available on usgme.com and at spot.ul.com

GRID PROFILE OPTIONS

CE

TABLE OF

PERFORMANCE

DX/DXL SQ Edge	DXT SQ Edge	DX/DXL SI Edge
DX/DXL BESK Edge	DX/DXL D-BESK Edge	

SPECIFICATION DETAILS

Olympia Micro[™] Acoustical Ceiling meets specifications in accordance with ASTM E1264 and EN13964.

Materials Classification Type: III, Form: 2,

Pattern: C, E Substrate and Surface Finish Mineral fiber substrate finished

with factory-applied water-based [35 - 37 dB]

Thickness 15mm, 19mm

paint

Size 300 x 1200mm, 310 x 1220mm, 300 x 1500mm, 310 x 1520mm, 300 x 1800mm, 310 x 1830mm, 600 x 600mm, 610 x 610mm, 600 x 1200mm, 610 x 1220mm, 600 x 1500mm, 610 x 1520mm, 600 x 1800mm, 610 x 1830mm

0.88 Color White similar to RAL 9016

Edge Detail Trim

Weight

ASTM E84 Class A

High Recycled Content

Classified as containing greater than 50% total recycled content. Total recycled content is based on product composition of postconsumer and preconsumer (postindustrial) recycled content per FTC guidelines. For firechief products.

LT	DXT	DXF	DXI
	FLB Edge	FLB Edge	FLB Edge

Square, Reveal [SLT, FLB], Concealed [BESK, D-BESK]

15mm [3.6 kg/m², Regular/ ClimaPlus™] 15mm [5.1 kg/m², Firecode[®]] 19mm [4.5 kg/m², Regular/ ClimaPlus™] 19mm [6.45 kg/m², Firecode[®]] Noise Reduction Coefficient [NRC] [0.55] [0.65] [0.70]

Ceiling Attenuation Class [CAC]

Humidity Resistance Maximum 99% RH / 40°C for ClimaPlus™ Light Reflectance Coefficient [LR]

Surface Burning Characteristics as per

Reaction to Fire as per EN 13501-1 Euroclass A2-s1, d0 Fire Rating as per ASTM E119 2hrs Time-Rated Assembly [J201] Thermal Conductivity $\lambda = 0.057 \text{ W/m}^{\circ}\text{K}$ Washability / Scrubbability as per ASTM D4828 & D2486 Exceeds 1000 Wash/Scrub cycles without surface break or the extent of abrasion upon request VOC Class Greenguard Gold Formaldehyde Classification Class E1 as per EN717-1 Relevant LEED® Credit EA Credit 1 | MR Credit 4 | MR Credit 5 | MR Credit 6 | IEQ Credit 3 | IEQ Credit 3.2 | IEQ Credit 4.6 | IEQ Credit 8.1 | IEQ Credit 9

OMNI

OMNI

CE Edge Detail Size (mm) Item SQ OMS665 600*600*15 OMS225 610*610*15 OMC625 600*1200*15 OMC245 610*1220*15 OMX665 600*600*15 OMX225 610*610*15

OMS669

OMS229

OMX669 OMX229

OMSR665

OMSR225

Low Emissions (VOC)

SLT

Third party (GREENGUARD Gold) certified for low-emitting performance, meets California Department of Public Health (CDPH) Standard Method V1.2-2017 using a Classroom Environment. Product tested in accordance with UL 2821 test method to show compliance to emission limits on UL 2818. Section 7.1 and 7.2. UL. Tests are available on usgme.com and at spot.ul.com

Weight

[0.50], [0.60]

[35 - 37 dB]

0.82

Color

600*600*19

610*610*19 600*600*19

610*610*19

600*600*15

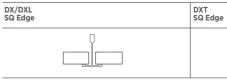
610*610*15

GRID PROFILE **OPTIONS**

SPECIFICATION

DETAILS

TABLE OF PERFORMANCE



Omni Acoustical Ceiling meets specifications in accordance with ASTM E1264 and EN13964.

Materials Classification Type: III,

Form: 2, Pattern: C, D, E

Substrate and Surface Finish Mineral fiber substrate finished with factory-applied water-based paint

Thickness 15mm, 19mm

Size 600 x 600mm, 610 x 610mm, 600 x 1200mm, 610 x 1220mm Edge Detail Trim Square, Reveal [SLT]

Surface Burning Characteristics as per ASTM E84 Class A

VISIT USGME.COM TO ORDER SAMPLES

FEATURES & BENEFITS

- Medium-textured panels feature a unique, non-directional pattern with a fresh, clean appearance that allows for fast, efficient installation.
- Mid-range sound absorption and sound attenuation, which make it ideal for general commercial stores.
- Is a cost-effective solution with a wide variety of panel options for various applications.
- Optional Firecode[™] formulation designed to meet life safety codes.
- Available in washable paint for easy maintenance (use soft brush or vacuum to clean surface).

APPLICATIONS

- Stores
- Corridors and hallways
- Warehouses
- Mechanical rooms
- Stairways and elevator shafts
- Basement



FIREC	ODE	Hit HRC	GH RECYCLED INTENT				
NRC	CAC	Light Reflectance	Anti-Mold & Mildew/ Sag Resistance	Fire Rating	Recycled Content	VOC Emission	Cost
NRC	CAC	Ø	Ø	Ø	E		5
0.50	35	82%			25%	Low	\$
 0.50	35	82%	0		39%	Low	\$
 0.50	35	82%		Ø	56%	Low	\$\$
 0.60	37	82%			25%	Low	\$\$
 0.60	37	82%		6	56%	Low	\$\$
0.50	35	82%			25%	Low	\$\$

High Recycled Content

Classified as containing greater than 50% total recycled content. Total recycled content is based on product composition of postconsumer and preconsumer (postindustrial) recycled content per FTC guidelines. For firechief products.

DX/DXL SLT Edge

15mm [3.6 kg/m², Regular/ ClimaPlus™] 15mm [5.1 kg/m², Firecode[®]] 19mm [4.5 kg/m², Regular/ ClimaPlus™] 19mm [6.45 kg/m², Firecode[®]]

Noise Reduction Coefficient [NRC]

Ceiling Attenuation Class [CAC]

Humidity Resistance Maximum 95% RH / 40°C for ClimaPlus™ Light Reflectance Coefficient [LR]

White similar to RAL 9016

Reaction to Fire as per EN 13501-1 Euroclass A2-s1, d0 Fire Rating as per ASTM E119 2hrs Time-Rated Assembly [J201] Thermal Conductivity

λ = 0.057 W/m°K

Washability / Scrubbability as per ASTM D4828 & D2486 Exceeds 1000 Wash/Scrub cycles without surface

break or the extent of abrasion upon request

VOC Class Greenguard Gold Formaldehyde Classification Class E1 as per EN717-1

Relevant LEED® Credit

RADAR[™]



FEATURES & BENEFITS

- Balanced Acoustics. High-NRC and High-CAC provides balance to room acoustics and sound attenuation; ideal for general commercial construction.
- Excellent combination of noise reduction (up to NRC-0.80) and sound attenuation (up to CAC-40).
- 360° non-directional pattern with a fresh, clean appearance that allows for fast, efficient installation.
- Cost-effective all-purpose ceiling pattern solution offered in many sizes and edge details.
- Fire resistant system options for life safety and protection of property.
- Available in HRC (High Recycled Content) for optimized recycled content formulations to help maximize LEED[®] recycled content contribution and sound absorption.
- Available in 22mm for High NRC & High CAC panels.
- Also available in washable paint and various plank sizes.

APPLICATIONS

- Education
- Corridors
- Cafeterias
- Libraries

- Open office plans
- Retail stores
- Basement

	4	, .	· · · · · ·	··· · · · ·	A 12 . 3	1	V		· · · · · · · · · · · · · · · · · · ·
	· · · · · · · · · · · · · · · · · · ·		• • • •	5	4		•	i	
	Frequency, Hz	125	250	500	1000	2000	4000	NRC*	
ient	Frequency, Hz 12mm	125 0.30	250 0.30	500 0.40	1000	2000	4000 0.85	NRC*	
fficient		0.30	0.30	0.40	0.55	0.75	0.85	0.50	
Coefficient	12mm 15mm	0.30 0.40	0.30	0.40 0.45	0.55 0.60	0.75 0.70	0.85 0.70	0.50 0.50	
Absorption Coefficient	12mm	0.30	0.30	0.40	0.55	0.75	0.85	0.50	

*

Calculated to ASTM C 423-01

VISIT USGME.COM TO ORDER SAMPLES



TABLE OF							Anti-Mold & Mildew/				
ORMANCE	Edge Detail	Item	Size (mm)	NRC	CAC	Light Reflectance	Sag	Fire Rating	Recycled Content	VOC Emission	Cost
				NRC	CAC	Ø		Ø	S)	R	\$
	SQ	RDS662 RDS222	600*600*12 610*610*12	0.50	35	85%			25%	Low	\$
		RDS665	600*600*15	0.50	36	85%			25%	Low	\$
		RDS225 RDC665	610*610*15 600*600*15	0.50	36	85%			39%	Low	\$
		RDC225 RDX665	610*610*15 600*600*15	0.50	37	85%		6	56%	Low	\$\$
		RDX225 RDX625	610*610*15 600*1200*15	0.50	37	85%			56%	Low	\$\$
		RDX245	610*1220*15					Ø			
		RDX669 RDX229	600*600*19 610*610*19	0.60	40	85%		0	56%	Low	\$\$
		RDC325 RDC145	300*1200*15 310*1220*15	0.50	36	85%	0		39%	Low	\$\$
		RDS669 RDS229	600*600*19 610*610*19	0.60	38	85%			25%	Low	\$\$
		RDC669-HNRC	600*600*19	0.70	40	85%			82%	Low	\$\$\$
		RDC229-HNRC RDC329	610*610*19 300*1200*19	0.60	40	85%			39%	Low	\$\$\$
		RDC149 RDC669	310*1220*19 600*600*19	0.60	40	85%			39%	Low	\$\$9
		RDC229 RDC6622	610*610*19 600*600*22	0.80	39	85%	P		39%	Low	\$\$9
	SLT	RDC2222	610*610*22	0.50	36	85%			25%		\$
		RDSR665 RDSR225	600*600*15 610*610*15	0.50		85%			23%	Low	Þ
		RDCR665 RDCR225	600*600*15 610*610*15	0.50	36	85%	0		39%	Low	\$
		RDXR669 RDXR229	600*600*19 610*610*19	0.60	40	85%		0	56%	Low	\$\$
		RDCR325	300*1200*15	0.50	36	85%			39%	Low	\$\$
		RDCR145 RDSR669	310*1220*15 600*600*19	0.60	38	85%			25%	Low	\$\$
		RDSR229 RDCR669-HNRC	610*610*19 600*600*19	0.70	40	85%			82%	Low	\$\$3
		RDCR229-HNRC RDCR329	610*610*19 300*1200*19	0.60	40	85%			39%	Low	\$\$\$
		RDCR149 RDCR669	310*1220*19 600*600*19	0.60	40	85%	0		39%	Low	\$\$9
		RDCR229	610*610*19				P				
		RDCR6622 RDCR2222	600*600*22 610*610*22	0.80	39	85%	0		39%	Low	\$\$\$
	FLB	RDSRF665 RDSRF225	600*600*15 610*610*15	0.50	36	85%			25%	Low	\$
		RDCRF665 RDCRF225	600*600*15 610*610*15	0.50	36	85%	0		39%	Low	\$
		RDCRF325	300*1200*15	0.50	36	85%			39%	Low	\$\$
		RDCRF145 RDCRF329	310*1220*15 300*1200*19	0.60	40	85%			39%	Low	\$\$9
		RDCRF149	310*1220*19				0				

ê

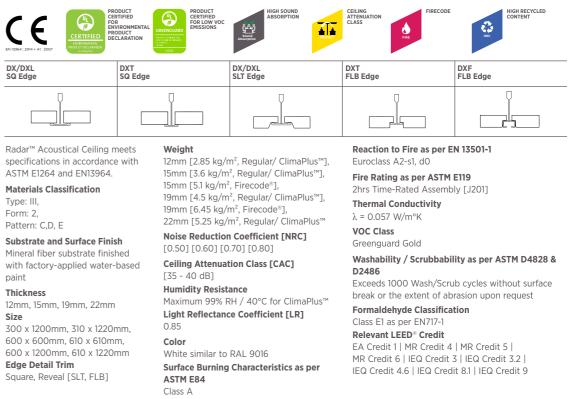
RADAR[™]

GRID PROFILE

SPECIFICATION

DETAILS

OPTIONS




Low Emissions (VOC)

Third party (GREENGUARD Gold) certified for low-emitting performance, meets California Department of Public Health (CDPH) Standard Method V1.2-2017 using a Classroom Environment. Product tested in accordance with UL 2821 test method to show compliance to emission limits on UL 2818. Section 7.1 and 7.2. UL. Tests are available on usgme.com and at spot.ul.com

High Recycled Content Classified as containing greater than 50% total recycled content. Total recycled content is based on product composition of postconsumer and preconsumer (postindustrial) recycled content per FTC guidelines.

RADAR[™] CERAMIC



- 100% ceramic bonded mineral fiber.
- Humidity resistance up to 100% RH, 40°C without visible sag and formulated to meet Firecode® standards.
- Ensures durability and considered the highest-quality Environmental Resistant Panel.
- Withstands high heat, ultra-high humidity, corrosive chemical fumes and steam.
- Ideal to withstand the humidity and steam from saunas and steam rooms.
- Due to its high density, provides high sound attenuation for room to room privacy.
- Meets U.S. Coast Guard standards and can be used in highhumidity marine applications.
- 360° non-directional pattern with a fresh, clean appearance that allows for fast, efficient installation.
- Recommended to be installed with USG DONN® Brand AX-AXCE aluminium corrosion-resistant grid system.

APPLICATIONS

- High humidity areas
- Pools and shower areas
- Exterior soffits
- Food preparation areas

• Saunas and steam rooms

Laboratories

RADAR[™] CERAMIC

TABLE OF

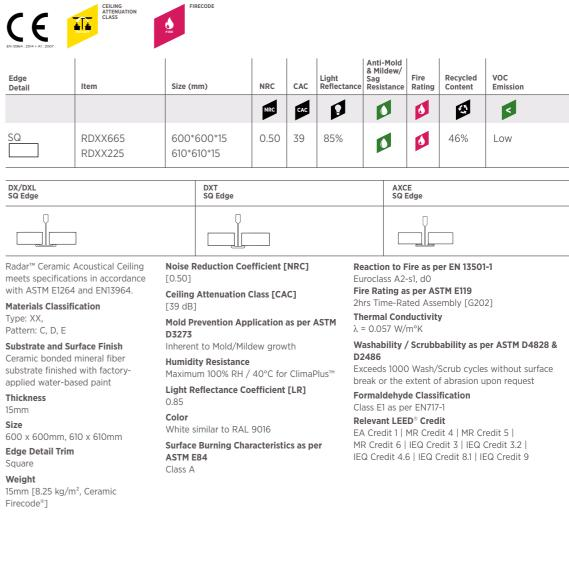
PERFORMANCE

GRID PROFILE

SPECIFICATION

OPTIONS

DETAILS





	AXCE SQ Edge
Coefficient [NRC]	Reaction to Fire as per EN 13501-1
on Class [CAC]	Euroclass A2-s1, d0 Fire Rating as per ASTM E119 2hrs Time-Rated Assembly [G202]
Application as per ASTM	Thermal Conductivity λ = 0.057 W/m°K
Mildew growth	Washability / Scrubbability as per ASTM D4828 &
nce RH / 40°C for ClimaPlus™	D2486 Exceeds 1000 Wash/Scrub cycles without surface

SANDRIFT[™]



FEATURES & BENEFITS

- Casted Panels with a durable surface that resists scrapes commonly caused by accessing ceiling plenum; highly abuseresistant paneling.
- Embossed texture that replicates the natural beauty of drifting snow; ideal for use with uplighting or strong side lighting.
- Combination of high sound absorption and high sound attenuation when laminated with paper back surface. Offers effective reduction of unwanted noise and provides excellent privacy.
- HRC (High Recycled Content) for optimized recycled content formulations to help maximize LEED[®] recycled content contribution.
- Available strictly in ClimaPlus[™] for 95% RH resistance. Also features Reveal Edge panels and is formulated to meet Firecode® standards.
- Classified as zero-emitting per standards established by the Collaborative for High-Performance Schools (CHPS), following California Specification 01350 testing methods.

APPLICATIONS

- Conference and lobby areas Executive offices Restaurant
- Department stores
- Entertainment and gaming

SANDRIFT[™]

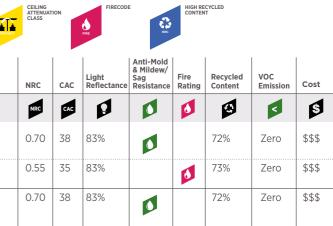
PERFORMA

GRID PRO OPTI

SPECIFICAT

	EN 19564 : 2014 + A1 : 2007	PRODUCT CERTIFIED FOR LOW VOC MISSIONS	HIG ABS	H SOUND ORPTION
TABLE OF ORMANCE	Edge Detail	Item	Size (r	nm)
	SL	808 Paper Back	610*	610*19
		815 Paper Back	610*	610*19
	FL	809 Paper Back	610*	610*19
	meets California 2017 using a Cla 2821 test metho	(VOC) EENGUARD Gold) certifie a Department of Public He assroom Environment. Pro bd to show compliance to Tests are available on usgr	ealth (CD duct test emission	PH) Standar ed in accord limits on Ul
D PROFILE OPTIONS	DX/DXL SL Edge			DXT FL Edge
CIFICATION DETAILS	Sandrift™ Acoust specifications in ASTM E1264 and Materials Classifi Type: III, Form:4, Pattern: F Substrate and Su Cast mineral fibe applied finish pai Thickness 19mm Size 610 x 610mm Edge Detail Trim Reveal [SL, FL]	accordance with EN13964. ication urface Finish or with factory int	19mm Noise F [0.55] Ceiling [35 - 38 Mold P D3273 Rate 10 Humidi Maximu Light R 0.83 Color	[7.8 kg/m ² [8.15 kg/m Reduction [0.70] Attenuati 3 dB] revention





erformance, rd Method V1.2dance with UL L 2818. Section ul.com

High Recycled Content

Classified as containing greater than 50% total recycled content. Total recycled content is based on product composition of postconsumer and preconsumer (postindustrial) recycled content per FTC guidelines.

DXF FL Edge

², Class A] n², Firecode®] Coefficient [NRC]

ion Class [CAC]

Application as per ASTM

ance RH / 40°C for ClimaPlus™ e Coefficient [LR]

RAL 9016

Surface Burning Characteristics as per ASTM E84 Class A Reaction to Fire as per EN 13501-1 Euroclass A2-s1, d0 Fire Rating as per ASTM E119 2hrs Time-Rated Assembly [G228] Thermal Resistance R 1.7 [Class A], R 1.3 [Firecode[®]] VOC Class Zero emission per CHPS Collaborative for High-Performance Schools Formaldehyde Classification Class E1 as per EN717-1 Relevant LEED® Credit EA Credit 1 | MR Credit 4 | MR Credit 5 | MR Credit 6 | IEQ Credit 3 | IEQ Credit 3.2 | IEQ Credit 4.6 | IEQ Credit 8.1 | IEQ Credit 9

SKYLITE ACOUSTIC



CE EN 13964 : 2014 + A1 : 2007	HIGH SOUND ABSORPTION	CEILING ATENUATION CLASS	FIREC	ODE	HIGH HRC	RECYCLED				
Edge Detail	Item	Size (mm)	NRC	CAC	Light Reflectance	Anti-Mold /Mildew & Sag Resistance	Fire Rating*	Recycled Content	VOC Emission	Cost
			NRC	CAC	Ø	D	Ø	E	Þ	5
SQ	SKA669-R6 SKA229-R6	600*600*19 610*610*19	0.70	39	89%		6	83%	Low	\$\$\$\$
	SKA629-R6 SKA249-R6	600*1200*19 610*1220*19	0.70	39	89%		Ø	83%	Low	\$\$\$\$
SL	SKAR669-R6 SKAR229-R6	600*600*19 610*610*19	0.70	39	89%		6	83%	Low	\$\$\$\$
	SKAR629-R6 SKAR249-R6	600*1200*19 610*1220*19	0.70	39	89%		Ø	83%	Low	\$\$\$\$
FL	SKARF669-R6 SKARF229-R6	600*600*19 610*610*19	0.70	39	89%		6	83%	Low	\$\$\$\$
	SKARF629-R6 SKARF249-R6	600*1200*19 610*1220*19	0.70	39	89%		Ø	83%	Low	\$\$\$\$

High Recycled Content 0

Materials Classification

Substrate and Surface Finish

Mineral fiber substrate finished

with factory-applied water-based

Type: III,

Form: 2,

paint

19mm

Size

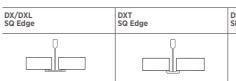
Thickness

Pattern: A

lassified as containing greater than 50% total recycled content. Total recycled content is based on product composition of postconsumer and preconsumer (postindustrial) recycled content per FTC guidelines.

GRID PROFILE OPTIONS

TABLE OF PERFORMANCE



SPECIFICATION DETAILS

Edge Detail Trim Skylite Acoustic Acoustical Ceiling meets specifications in accordance Square, Reveal [SL, with ASTM E1264 and EN13964. Weight

7 kg/m² [Firecode[®]] Noise Reduction Coefficient [NRC] [0.70]*

Ceiling Attenuation Class [CAC] [39 dB]

Humidity Resistance Maximum 95% RH

0.89

Color

600 x 600mm, 610 x 610mm,

600 x 1200mm, 610 x 1220mm

* Higher acoustic value can be achieved with additional fiber glass/stone wool backer panel

VISIT USGME.COM TO ORDER SAMPLES

FEATURES & BENEFITS

III?

- Special R6 wetfleted perforated design meets the growing demand for high sound control ceiling panels with a modern and stylish look.
- Balanced Acoustics. High-NRC and High-CAC.
- Excellent combination of noise reduction (up to NRC-0.70) and sound attenuation (up to CAC-39).
- Excellent for critical lighting applications that require High Light Reflectance (0.89).
- High Humidity Resistance up to RH-95%.
- Produced in HRC (High Recycled Content) for optimized recycled content formulations to help maximize LEED[®] recycled content contribution and high sound absorption.
- Ideal solutions for educational facilities and offices.

APPLICATIONS

- Classrooms
- Offices
- Reception and lobby areas
- Restaurant and cafe
- Sports hall
- Shopping centers

	Frequency, Hz	125	250	500	1000	2000	4000
bsorption Defficient	19mm	0.30	0.35	0.65	0.90	0.95	0.70
osor Deffi							

9mm	0.30	0.35	0.65	0.90	0.95	0
Calculated to	o ASTM C 4	23-01				

DX/DXL SLT Edge	DXT FLB Edge	DXF FLB Edge
L, FL]	Surface Burning Characte Class A	ristics as per ASTM E84
	Reaction to Fire as per El	N 13501-1

Light Reflectance Coefficient [LR]

White similar to RAL 9016

Euroclass A2-s1, d0 Fire Rating as per ASTM E119 2hrs Time-Rated Assembly [J201] Thermal Conductivity λ = 0.05 W/m°K Formaldehyde Classification Class E1 as per EN717-1 Relevant LEED® Credit EA Credit 1 | MR Credit 4 | MR Credit 5 | MR Credit 6 | IEQ Credit 3 | IEQ Credit 3.2 | IEQ Credit 4.6 | IEQ Credit 8.1 | IEQ Credit 9

SKYLITE CLEAN



		ENERGY 2004 ALL 2007	HIGH SOUND ABSORPTION	CEILING ATTENUATION CLASS	FIRECODE		HIGH REC CONTENT	VCLED	HEALTH	ICARE ATION		
	TABLE OF PERFORMANCE	Edge Detail	Item	Size (mm)	NRC	CAC	Light Reflectance		Fire Rating	Recycled Content	VOC Emission	Cost
					NRC	CAC	Ø		Ø	E	<	8
		SQ	SKC665-R6	600*600*15	0.60	38	80%		6	52%	Low	\$\$\$\$
			SKC225-R6 SKC625-R6	610*610*15 600*1200*15	0.60	38	80%		0	52%	Low	\$\$\$\$
			SKC245-R6 SKC669-R6	610*1220*15 600*600*19	0.85	31	80%			52%	Low	\$\$\$\$
			SKC229-R6 SKC629-R6	610*610*19 600*1200*19	0.85	31	80%			52%	Low	\$\$\$\$
			SKC249-R6	610*1220*19	0.05	51	0070		Ø	5270	LOW	4444
VISIT USGME.COM TO ORDER SAMPLES	GRID PROFILE OPTIONS	recycled content is	ing greater than 50 based on product co	% total recycled content. 1 omposition of postconsum content per FTC guidelines	er and	AXCE SQ Edge						
	SPECIFICATION DETAILS	Skylite Clean Acoustic meets specifications i with ASTM E1264 and Materials Classificatio Type: X, Pattern: A Substrate and Surfac Mineral fiber substrat with embossed vinyl- membrane Thickness 15mm, 19mm Size 600 x 600mm, 610 x 600 x 1200mm, 610 x 600 x 1200mm, 610 x 600 x 200mm, 610 x	n accordance EN13964. on e Finish es laminated faced 610mm,	Weight 15mm [5.25 kg/m ² , Fii 19mm [6.65 kg/m ² , Fi Noise Reduction Coe [0.60] [0.85]* Ceiling Attenuation C [31 - 38 dB] Mold Prevention App D3273 Rate 10 Humidity Resistance Maximum 95% RH / 4 Light Reflectance Coe [0.80] Color White similar to RAL	recode [®]] fficient [l llass [CA0 lication a 0°C efficient	C] Is per A	Cla Re Eu 3h Th STM λ = Wa D2 Ex bre Cla Cla Re EA MF	action to Fi roclass A2-se e Rating as as Time-Ratu ermal Cond c 0.05 W/m ^o ashability / 486 ceeds 1000 eak or the ex rmaldehyde iss E1 as per levant LEEE Credit 1 M 2 Credit 6 1	re as per 1, d0 per AS ed Asse uctivity K Scrubbs Wash/S ktent of Classif EN717- Credi R Credi EQ Cred	mbly [D218] ability as pe Scrub cycles abrasion fication	r ASTM D4 without su edit 5 redit 3.2	1828 & urface
Frequency, Hz 125 250 500 1000 2000 4000 NRC* 15mm 0.30 0.30 0.40 0.70 0.95 0.65 0.60 19mm 0.50 0.65 0.85 1.0 0.90 0.65 0.85												

FEATURES & BENEFITS

- Special R6 wetfleted laminated with vinyl face.
- Made with Firecode™ base materials to meet life safety codes.
- Balanced Acoustics. High-NRC and High-CAC.
- Excellent combination of noise reduction (up to NRC-0.85) and sound attenuation (up to CAC-38).
- Classified HRC panels (High Recycled Content) as greater than 50%.
- Recommended to be used with AXCE grid (gasketed tee flanges) for laboratories areas.
- Washable, scrubbable resistance.
- High humidity resistant; is also anti-mold and resists mildew growth.
- Ideal solutions for healthcare facilities.

APPLICATIONS

- Laboratories
- Educational facilities
- Food preparation
- Hydro-therapy rooms
- Laundry areas

SONATA

SONATA

CERTIFIED DOUCTOCANTON RECOVER TO CARATTON RECOVER TO CARATTON	PRODUCT CERTIFIED FOR ENVIRONME PRODUCT DECLARATIO		CREENCUARD CREENCUARD Mencencer Strategies Local	PRODUCT CERTIFIED FOR LOW VOC EMISSIONS	Source Absorption
Edge Detail		Ite	m		Size (mm)

CERTIFIED CERTIFIED ROUNDALISTIC ROUNDALISTIC	ED NMENTAL CT CT ED CERTIFIED FOR LOW VO EMISSIONS	HIGH SOUND ABSORPTION		CEILING ATTENUATI CLASS	DN Pire	FIRECODE	CONCEALED	AVAILABLE IN CONCEALED EDGE	HRC HC	IGH RECYCLED ONTENT
Edge Detail	Item	Size (mm)	NRC	CAC	Light Reflectance	Anti-Mold & Mildew/ Sag Resistance	Fire Rating	Recycled Content	VOC Emission	Cost
			NRC	CAC	Ø	٥	0	S	5	5
SQ	SC669 SC229	600*600*19 610*610*19	0.75	37	89%	D		83%	Low	\$\$\$\$
	SC629 SC249	600*1200*19 610*1220*19	0.75	37	89%	Ø		83%	Low	\$\$\$\$
	SC6622 SC2222	600*600*22 610*610*22	0.80	40	89%	Ø		83%	Low	\$\$\$\$\$
	SC6222 SC2422	600*1200*22 610*1220*22	0.80	40	89%			83%	Low	\$\$\$\$\$
SLT	SCR669 SCR229	600*600*19 610*610*19	0.75	37	89%	0		83%	Low	\$\$\$\$
_	SCR629 SCR249	600*1200*19 610*1220*19	0.75	37	89%			83%	Low	\$\$\$\$
	SCR6622 SCR2222	600*600*22 610*610*22	0.80	40	89%			83%	Low	\$\$\$\$\$
FLB	SCRF669 SCRF229	600*600*19 610*610*19	0.75	37	89%	0		83%	Low	\$\$\$\$
	SCRF629 SCRF249	600*1200*19 610*1220*19	0.75	37	89%	0		83%	Low	\$\$\$\$
	SCRF6622 SCRF2222	600*600*22 610*610*22	0.80	40	89%	0		83%	Low	\$\$\$\$\$
BESK	SCFC669	600*600*19	0.75	40	89%			83%	Low	\$\$\$\$\$
D-BESK	SCRFDC669	600*600*19	0.75	40	89%			83%	Low	\$\$\$\$\$

Low Emissions (VOC)

Third party (GREENGUARD Gold) certified for low-emitting performance, meets California Department of Public Health (CDPH) Standard Method V1.2-2017 using a Classroom Environment. Product tested in accordance with UL 2821 test method to show compliance to emission limits on UL 2818. Section 7.1 and 7.2. UL. Tests are available on usgme.com and at spot.ul.com

DX/DXL SQ Edge DXT SQ Edge DX/DXL SLT Edge DX/DXL BESK Edge

SPECIFICATION Sonata Acoustical Ceiling meets DETAILS

specifications in accordance with ASTM E1264 and EN13964. Materials Classification

Type: IV.

Mineral fiber substrate laminated with fiberglass membrane and finished with factory-applied latex

Size

600 x 1200mm, 610 x 1220mm

Concealed [BESK, D-BESK]

TABLE OF PERFORMANCE

CE

GRID PROFILE OPTIONS



19mm 22mm

600 x 600mm, 610 x 610mm,

Noise Reduction Co [0.75] [0.80]

Ceiling Attenuation [37 - 40 dB]

19mm [4.75 kg/m²]

22mm [5.5 kg/m²]

Weight

Mold Prevention Ap D3273

Rate 10 Humidity Resistand

Maximum 99% RH Light Reflectance (0.89

Color White similar to RA

Edge Detail Trim Square, Reveal [SLT, FLB],

- Corridors
- Entertainment & gaming centers
- Restaurants
- - Nurseries

212

- Sonata fulfills the formaldehyde emissions in accordance with • Fine, monolithic texture offers the industry's highest light reflectance at LR 0.89. Reduces light fixture and energy usage
- High impact and scratch-resistant; durable and cleanable surface.

• Balanced Acoustics. High-NRC and High-CAC, providing balance

• Excellent combination of noise reduction (up to NRC-0.80) and

to room acoustics and sound attenuation.

sound attenuation (up to CAC-40).

EN 717-1 and achieve Class E1.

and is part of indirect lighting.

- Rated as Class 10 for mold prevention application as per ASTM D3273.
- Available in plank size, FLB edges compatible with Logix™ integrated ceiling system.
- Available in custom sizes and different colors on request.

APPLICATIONS

Executive offices

FEATURES & BENEFITS

Conference rooms

Reception areas

Lobbies

Classrooms

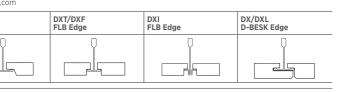
Frequency, Hz 125 250 500 1000 2000 4000 NRC*

ent	19mm	0.40	0.40	0.65	0.95	1.0	1.0	0.75	
Coefficient	22mm	0.45	0.45	0.75	0.95	1.0	1.0	0.80	
ີ່ເວັ									
	*Calculated to	лстм с л	27-01						

- - VISIT USGME.COM TO ORDER SAMPLES

High Recycled Content

Classified as containing greater than 50% total recycled content. Total recycled content is based on product composition of postconsumer and preconsumer (postindustrial) recycled content per FTC guidelines.



_	Surface Burning Characteristics as per ASTM E84
]	Class A
	Reaction to Fire as per EN 13501-1
Coefficient [NRC]	Euroclass A2-s1, d0
	Fire Rating as per ASTM E119
on Class [CAC]	2hrs Time-Rated Assembly [J201]
	Thermal Conductivity
Application as per ASTM	λ = 0.05 W/m°K
	Washability / Scrubbability as per ASTM D4828 & D2486
i ce ∕ 40°C for ClimaPlus™	Exceeds 1000 Wash/Scrub cycles without surface break or the extent of abrasion upon request
Coefficient [LR]	VOC Class Greenguard Gold
AL 9016	Formaldehyde Classification Class E1 as per EN717-1
	Relevant LEED [®] Credit EA Credit 1 MR Credit 4 MR Credit 5 MR Credit 6 IEQ Credit 3 IEQ Credit 3.2 IEQ Credit 4.6 IEQ Credit 8.1 IEQ Credit 9

SONATA HEALTHCARE

E N 1596 4 : 2014 + A1 : 2007	CERTIFIED COR ENVIRONMENT PRODUCT DECLARATION
TABLE OF PERFORMANCE	Edge

	DUCT TIFIED IRONMENTAL LARATION	HIGH SOUND ABSORPTION		CEILING ATTENUATION CLASS	Fire	FIRECODE	HRC	HIGH RECYCLED CONTENT	HIAI	EALTHCARE
Edge Detail	Item	Size (mm)	NRC	CAC	Light Reflectance	Anti-Mold & Mildew/ Sag Resistance	Fire Rating	Recycled Content	VOC Emission	Cost
			NRC	CAC	Ø	٥	0	S	R	5
SQ	SC669HC SC229HC	600*600*19 610*610*19	0.75	37	89%	٥		83%	Low	\$\$\$\$
	SC629HC SC249HC	600*1200*19 610*1220*19	0.75	37	89%			83%	Low	\$\$\$\$
	SC6622HC SC2222HC	600*600*22 610*610*22	0.80	40	89%	0		83%	Low	\$\$\$\$
SLT	SCR669HC SCR229HC	600*600*19 610*610*19	0.75	37	89%			83%	Low	\$\$\$\$
	SCR629HC SCR249HC	600*1200*19 610*1220*19	0.75	37	89%	Ø		83%	Low	\$\$\$\$
	SCR6622HC SCR2222HC	600*600*22 610*610*22	0.80	40	89%			83%	Low	\$\$\$\$
FLB	SCRF669HC SCRF229HC	600*600*19 610*610*19	0.75	37	89%			83%	Low	\$\$\$\$
	SCRF629HC SCRF249HC	600*1200*19 610*1220*19	0.75	37	89%			83%	Low	\$\$\$\$
	SCRF6622HC SCRF2222HC	600*600*22 610*610*22	0.80	40	89%	0		83%	Low	\$\$\$\$

GRID PROFILE **OPTIONS**

SPECIFICATION

DETAILS

meets California Department of Public Health (CDPH) Standard Method V1.2-2017 using a Classroom Environment. Product tested in accordance with UL 2821 test method to show compliance to emission limits on UL 2818. Section 7.1 and 7.2. UL. Tests are available on usgme.com and at spot.ul.com

DX/DXL SQ Edge	CE SQ Edge		DXT SQ Edge
DXI FL Edge			
Sonata Healthcare Acor Ceiling meets specifical accordance with ASTM EN13964.	tions in	22mm	4.75 kg/m ² [5.5 kg/m ²] Reduction C

Materials Classification Type: IV,

Form: 2,

Pattern: E. G

membrane

Ceiling Attenuatio [37 - 40 dB]

Clean Room Classi Substrate and Surface Finish 14644-1

Repellency membrane that resists mild water drippage for up to 2 hrs.

Thickness 19mm, 22mm

Size 600 x 600mm, 610 x 610mm, 600 x 1200mm, 610 x 1220mm

Edge Detail Trim Square, Reveal [SLT, FLB]

Mineral fiber substrate laminated ISO 4 with fiberglass membrane and finished with factory-applied latex paint and water repellent Rate 10

Water Absorbance

ASTM E84 Class A

Color



FEATURES & BENEFITS

- Sonata Healthcare in normal condition face and back is ISO 4 according to the norm ISO 14644-1 : 2015.
- Sonata Healthcare microbiological class according to the norm NF S 90-351 : 2013 is as follows: M100 / area 2 (Acinobacter baumannii), M1 / area 4 (Staphylococcus aureus MRSA, Bacillus cereus, Streptococcus pneumoniae, Escherichia coli, Candida albicans), <1 / area 2,3,4 (Aspergillus brasiliensis).
- Recommended to be used with CE grid (gasketed tee flanges) for restricted and semi-restricted areas in hospitals,
- Balanced Acoustics. High-NRC and High-CAC that provides balance to room acoustics and sound attenuation.
- Excellent combination of noise reduction (up to NRC-0.80) and sound attenuation (up to CAC-40).
- Sonata Healthcare fulfills the formaldehyde emissions in accordance with EN 717-1 and achieve Class E1.
- High Impact and scratch resistance, durable and cleanable surface.

Laboratories

Pharmacies

rooms

• Rated as Class 10 for mold prevention application as per ASTM D3273.

APPLICATIONS AS PER 2018 FGI GUIDELINES

- Central sterile supply
- Class 1 MRI and imaging rooms Laundry areas
- Class 2 MRI & imaging rooms
 Nurse's stations Patient rooms
- Clean corridors
- Corridors
- Decontamination rooms • Treatment and procedure
- Endoscope processing rooms

Frequency, Hz	125	250	500	1000	2000	4000	NRC*
l9mm	0.40	0.40	0.65	0.95	1.0	1.0	0.75
22mm	0.45	0.45	0.75	0.95	1.0	1.0	0.80

[0.75] [0.80]

recycled content is based on product composition of postconsumer and preconsumer (postindustrial) recycled content per FTC guidelines.

DX/DXL	DXT	DXF
SLT Edge	FLB Edge	FLB Edge

Weight	Reaction to Fire as per EN 13501-1
19mm [4.75 kg/m²]	Euroclass A2-s1, d0
22mm [5.5 kg/m ²]	Fire Rating as per ASTM E119
Noise Reduction Coefficient [NRC]	2hrs Time-Rated Assembly [J201]
[0.75] [0.80]	Thermal Conductivity
Ceiling Attenuation Class [CAC]	λ = 0.05 W/m°K
[37 - 40 dB]	Washability / Scrubbability as per ASTM D4828 &
Clean Room Classification as per ISO	D2486
14644-1	Exceeds 1000 Wash/Scrub cycles without surface
ISO 4	break or the extent of abrasion upon request
Mold Prevention Application as per ASTM	VOC Class
D3273	Greenguard Gold
Rate 10	Formaldehyde Classification
Humidity Resistance	Class E1 as per EN717-1
Maximum 99% RH / 40°C for ClimaPlus™	Relevant LEED [®] Credit
Light Reflectance Coefficient [LR] 0.89	EA Credit 1 MR Credit 4 MR Credit 5 MR Credit 6 IEQ Credit 3 IEQ Credit 3.2 IEQ Credit 4.6 IEQ Credit 8.1 IEQ Credit 9
Color	led credit no pled credit on pled credit o

White similar to RAL 9016 Surface Burning Characteristics as per

SPARTA

SPARTA

TABLE OF PERFORMANCE

GRID PROFILE OPTIONS

SPECIFICATION DETAILS

EN 13964 : 2014 + A1 : 2007	CRECCASE SCALE COD COD COD COD COD COD COD COD	CELLING ATTENUATION CLASS
Edge Detail	Item	Size (mm)
SQ	LPW665 LPW225 LPW669 LPW229	600*600*15 610*610*15 600*600*19 610*610*19
meets Califor Method v1.1 - VOC Emissio	ns (VOC) GREENGUARD Gold) cert nia Department of Public 2010 (CA Section 01350 ns are available on usg.cc	c Health's (CDPH) Standa). 'Certificates of Complia
SQ Edge		
	cal Ceiling meets n accordance with nd EN13964.	Weight 15mm [3.75 kg/m ² 19mm [4.75 kg/m
Materials Class Type: X,	sification	Ceiling Attenuation [35 - 36 dB]
Pattern: G Substrate and	Surface Finish	Mold Prevention A D3273 Inherent to Mold/
with embossed		Humidity Resistant Maximum 99% RF
layer at the rea Thickness	ar side	Light Reflectance
15mm, 19mm		Color White similar to R
Size 600 x 600mm	, 610 x 610mm	WITTLE SITTLE COR

VISIT USGME.COM TO ORDER SAMPLES

FEATURES & BENEFITS

- Laminated washable vinyl facing ceiling tile for easy maintenance.
- Available only in plain facings with smooth appearance.
- Ultra high humidity resistant; sag resistance ensures durability in standard or extreme environmental conditions.
- May be installed in early project stages.
- Standard with aluminum foil at the rear side which acts as a vapor barrier and resists breathing so panel stays clean for a long time
- Scrub resistant, dirt marks are easy to remove.
- Suitable for Healthcare applications.
- Economical and easy to trim and install.

APPLICATIONS AS PER 2018 FGI GUIDELINES

- Hydro-therapy rooms
- Nurse's stations
- Patient rooms
- Kitchen
- Groceries
- Bathroom

NEALTH	HEALTHCARE						
	CAC	Light Reflectance	Anti-Mold & Mildew/ Sag Resistance	Fire Rating	Recycled Content	VOC Emission	Cost
	CAC	Ø		Ø	E		\$
	35	84%	0		20%	Low	\$
	36	84%			20%	Low	\$\$


rformance, d

ance' for Low

	DXT SQ Edge						
², Regular/ Cl	imaPlus™]	Surface Burning Characteristics as per ASTM E84 Class A					
², Regular/ C	imaPlus™]	Thermal Conductivity					
on Class [CA	c]	λ = 0.057 W/m°K					
Application a	as per ASTM	Washability / Scrubbability as per ASTM D4828 & D2486 Exceeds 1000 Wash/Scrub cycles without surface					
Mildew grow	th	break or the extent of abrasion					
nce 1 / 40°C for (ClimaPlus™	VOC Class Greenguard Gold					
Coefficient	[LR]	Formaldehyde Classification Class E1 as per EN717-1					
AL 9003		Relevant LEED [®] Credit EA Credit 1 MR Credit 4 MR Credit 5 MR Credit 6 IEQ Credit 3 IEQ Credit 3.2					

IEQ Credit 4.6 | IEQ Credit 8.1 | IEQ Credit 9

TAIGA



FEATURES & BENEFITS

- Taiga is available in three different surface designs: Plain, Chessboard, and Comet Line.
- Taiga panels were developed to meet today's trend for cleaner finishes with high light reflectance at 86%; improves day lighting which results in energy cost savings and increased comfort level.
- Enhanced surface durability makes Taiga more resistant to normal dirt and wear and tear, enhancing the product's lifespan.
- Low sound absorption, ideal where increased room reverberation is desired.
- High humidity resistant in ClimaPlus[™], suitable for applications with intermittent heating and cooling.
- Available in Pedestal edge for 19mm thickness.

APPLICATIONS

- Showrooms and lounges
- Shops
- Supermarkets and departments stores
- Luxury retail stores
- General offices
- Municipal buildings
- Warehouses

			CHE	-					
	Frequency, Hz	125	250	500	1000	2000	4000	NRC***	
ient	15mm	0.35	0.25	0.10	0.15	0.20	0.45	0.15	
Coefficient	19mm*	0.30	0.25	0.25	0.30	0.40	0.60	0.30	
Š	19mm**	0.25	0.25	0.25	0.30	0.35	0.50	0.30	

ND

* Chessboard Design ** Comet Line Design ***Calculated to ASTM C 423-01



TABLE OF

PERFORMANCE

Edge Detail	Item	Size (mm)	NRC	CAC	Light Reflectance	Anti-Mold & Mildew/ Sag Resistance	Fire Rating	Recycled Content	VOC Emission	Cost
			NRC	CAC	Ø			S	5	S
SQ	TS665 TS225	600*600*15 610*610*15	0.15	33	86%			25%	Low	\$\$
	TS669 TS229	600*600*19 610*610*19	0.15	37	86%			25%	Low	\$\$\$
SLT	TSR665 TSR225	600*600*15 610*610*15	0.15	33	86%			25%	Low	\$\$
	TSR669 TSR229	600*600*19 610*610*19	0.15	37	86%			25%	Low	\$\$\$
	TSRCHS669 TSRCHS229	600*600*19 610*610*19	0.30	35	83%			25%	Low	\$\$\$
	TSRC669 TSRC229	600*600*19 610*610*19	0.30	35	83%			32%	Low	\$\$\$
FLB	TSRF665 TSRF225	600*600*15 610*610*15	0.15	33	86%			25%	Low	\$\$\$
PEDESTAL	DP1TSRI669 DP1TSRI229	600*600*19 610*610*19	0.15	37	86%			25%	Low	\$\$\$
	DP4TSRI669 DP4TSRI229	600*600*19 610*610*19	0.15	37	86%			25%	Low	\$\$\$
	CHSR669 CHSR229	600*600*19 610*610*19	0.30	35	86%			25%	Low	\$\$\$

Low Emissions (VOC) Third party (GREENGUARD Gold) certified for low-emitting performance, meets California Department of Public Health (CDPH) Standard Method V1.2-2017 using a Classroom Environment. Product tested in accordance with UL 2821 test method to show compliance to emission limits on UL 2818. Section 7.1 and 7.2. UL. Tests are available on usgme.com and at spot.ul.com

TAIGA



Weight

[0.15][0.30]

[33 - 37 dB]

0.83-0.86

Color

SPECIFICATION DETAILS

GRID PROFILE

OPTIONS

Taiga Acoustical Ceiling meets specifications in accordance with ASTM E1264 and EN13964.

Materials Classification Type: III, Form: 2, Pattern: G, K

Substrate and Surface Finish Mineral fiber substrate finished with factory-applied water-based paint

Thickness

15mm, 19mm Size

Square,

600 x 600mm, 610 x 610mm

ASTM E84 Edge Detail Trim Reveal [SLT, FLB, Pedestal]

Class A Euroclass A2-s1, d0

X/DXL	DXF	DXT	DXT PEDESTAL
LT Edge	FLB Edge	FLB Edge	

Thermal Conductivity λ = 0.057 W/m°K

15mm [3.6 kg/m², Regular/ ClimaPlus™] 19mm [4.5 kg/m², Regular/ ClimaPlus[™]] Noise Reduction Coefficient [NRC]

Ceiling Attenuation Class [CAC]

Humidity Resistance Maximum 95% RH / 40°C for ClimaPlus™ Light Reflectance Coefficient [LR]


White similar to RAL 9016 Surface Burning Characteristics as per

Reaction to Fire as per EN 13501-1

Washability / Scrubbability as per ASTM D4828 & D2486 Exceeds 1000 Wash/Scrub cycles without surface break or the extent of abrasion upon request VOC Class Greenguard Gold Formaldehyde Classification

Class E1 as per EN717-1 Relevant LEED® Credit EA Credit 1 | MR Credit 4 | MR Credit 5 | MR Credit 6 IEQ Credit 3 | IEQ Credit 3.2 | IEQ Credit 4.6 | IEQ Credit 8.1 | IEQ Credit 9

TAIGA HYGIENE



FEATURES & BENEFITS

- Taiga Hygiene in normal condition face and back is ISO 4 according to the norm ISO 14644-1 : 2015.
- All Taiga Hygiene items have a special fungicide treatment in the core and on the finished painted surface to enhance resistance to growth of micro-organisms and ensure regular cleanability. Contains a broad spectrum of antimicrobial additives on the face and back of the panel, which provides resistance against the growth of mold and mildew.
- The microbiological class according to the norm NF S 90-351 : 2013 is as following: M100 / area 2 (Klebsiella pneumoniae), M1 / area 4 (Acinobacter baumannii, Staphylococcus aureus MRSA, Bacillus cereus, Streptococcus pneumoniae, Escherichia coli, Candida albicans), <1 / area 2,3,4 (Aspergillus brasiliensis).
- Taiga Hygiene has been developed to meet the most stringent standards for hygiene and cleanability.
- High light reflectance performance 86%.
- High humidity resistant in ClimaPlus[™], suitable for applications with intermittent heating and cooling.

Pharmacies

APPLICATIONS AS PER 2018 FGI GUIDELINES

- Class 1 MRI and imaging rooms
 Patient rooms
- Laboratories
- Nurse's stations

TAIGA HYGIENE

	EN 13964 : 2014 + A1 : 2007	CERTIFIED FOR LOW VOC EMISSIONS	ATTENUATION CLASS	HEALTH	APPLICA	TION					
TABLE OF ERFORMANCE	Edge Detail	Item	Size (mm)	NRC	CAC	Light Reflectance	Anti-Mold & Mildew/ Sag Resistance	Fire Rating	Recycled Content	VOC Emission	Cost
				NRC	CAC	Ø	٥	0	5	2	5
	SQ	THS665 THS225	600*600*15 610*610*15	0.15	33	86%			25%	Low	\$\$
		THS669 THS229	600*600*19 610*610*19	0.15	36	86%			25%	Low	\$\$\$
	SLT	THSR665 THSR225	600*600*15 610*610*15	0.15	33	86%			25%	Low	\$\$
		THSR669 THSR229	600*600*19 610*610*19	0.15	36	86%			25%	Low	\$\$\$
	FLB	THSRF669 THSRF229	600*600*19 610*610*19	0.15	36	86%			25%	Low	\$\$\$
	meets Califorr 2017 using a C 2821 test meth 7.1 and 7.2. UL	REENGUARD Gold) cer nia Department of Publi Classroom Environment. nod to show compliance	tified for low-emitting perfor ic Health (CDPH) Standard M Product tested in accordanc e to emission limits on UL 28 usgme.com and at spot.ul.co	lethod V1.2- ce with UL 18. Section	1						
GRID PROFILE OPTIONS	DX/DXL SQ Edge		DXT SQ Edge		DX/DX SLT Ed				XT LB Edge		
]							
PECIFICATION DETAILS	Taiga Hygiene Acoustical Ceiling meets specifications in accordance with ASTM E1264 and EN13964. Materials Classification Type: III, Form: 2, Pattern: G Substrate and Surface Finish Mineral fiber substrate finished with factory-applied water-based paint Thickness 15mm, 19mm Size 600 x 600mm, 610 x 610mm Edge Detail Trim Square, Reveal [SLT, FLB] Weight 15mm [3.6 kg/m ² Regular/ ClimaPlus ^m], 19mm [4.5 kg/m ² Regular/ ClimaPlus ^m]		[0.15] Ceiling Attenuation [33 - 36 dB] Clean Room Classifi 14644-1 ISO 4 Mold Prevention Ap D3273 Rate 10 Humidity Resistance Maximum 99% RH / Light Reflectance Co 0.86 Color White similar to RAL Surface Burning Cha ASTM E84 Class A	Ceiling Attenuation Class [CAC [33 - 36 dB] Clean Room Classification as pr 14644-1 ISO 4 Mold Prevention Application as D3273 Rate 10 Humidity Resistance Maximum 99% RH / 40°C for Cl Light Reflectance Coefficient [1 0.86 Color White similar to RAL 9016 Surface Burning Characteristics ASTM E84 Class A Reaction to Fire as per EN 1350			2486 acceds 1000 eak or the o DC Class reenguard C ormaldehyd ass E1 as pe elevant LEE A Credit 1 1 R Credit 6	m°K / Scrubk) Wash/ extent o Gold le Classi er EN717 D [®] Cred MR Cred EQ Cred	Scrub cycle f abrasion u fication '-1 lit dit 4 MR Ci dit 3 IEQ C		urface it



NRC	CAC	Light Reflectance	Anti-Mold & Mildew/ Sag Resistance	Fire Rating	Recycled Content	VOC Emission	Cost
NRC	CAC	Ø		6	E	<	\$
0.15	33	86%			25%	Low	\$\$
 0.15	36	86%			25%	Low	\$\$\$
0.15	33	86%			25%	Low	\$\$
 0.15	36	86%			25%	Low	\$\$\$
0.15	36	86%			25%	Low	\$\$\$

TAIGA PERFORATED

VISIT USGME.COM TO ORDER SAMPLES

FEATURES & BENEFITS

- Offered in standard pin perforation for ideal mid-range sound absorption & sound attenuation, providing balance to room acoustics.
- Excellent for general commercial construction.
- Excellent for critical lighting applications; Taiga Perforated achieves High Light Reflectance (LR- 0.86).
- Maximum economy and design simplicity.
- Also available in washable & hygienic paint.
- High sound absorption up to 0.7 NRC; specially formulated in 16mm HNRC & 19mm thickness for school and executive offices.

APPLICATIONS

- Schools
- Healthcare
- Corridors
- Lobby areas
- Executive offices
- Retail stores

Ŧ	Frequency, Hz	125	250	500	1000	2000	4000	NRC*
Coefficient	12mm	0.25	0.30	0.40	0.55	0.65	0.70	0.50
Coef	15mm	0.35	0.40	0.40	0.55	0.55	0.55	0.45
	16mm HNRC	0.30	0.35	0.70	0.90	0.85	0.75	0.70
bsorption	19mm	0.35	0.40	0.65	0.85	0.85	0.70	0.70
ğ								

* Calculated to ASTM C 423-01



TAIGA PERFORATED

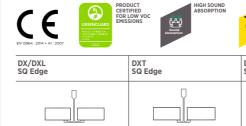
				I	I		A set Madel		1		
TABLE OF	Edge Detail	Item	Size (mm)	NRC	CAC	Light Reflectance	Anti-Mold & Mildew/ Sag Resistance	Fire Rating	Recycled Content	VOC Emission	Cost
				NRC	CAC	Ø	D	Ø	E	<	5
	SQ	TPS662 TPS222	600*600*12 610*610*12	0.50	35	86%			25%	Low	\$
		TPS665 TPS225	600*600*15 610*610*15	0.45	35	86%			25%	Low	\$
		TPC665 TPC225	600*600*15 610*610*15	0.45	35	86%			39%	Low	\$\$
		TPC625 TPC245	600*1200*15 610*1220*15	0.45	35	86%			39%	Low	\$\$
		TPC666-HNRC TPC226-HNRC	600*600*16 610*610*16	0.70	37	86%			82%	Low	\$\$\$
		TPC669 TPC229	600*600*19 610*610*19	0.70	37	86%	0		39%	Low	\$\$\$
	SLT	TPSR665 TPSR225	600*600*15 610*610*15	0.45	35	86%			25%	Low	\$\$
		TPCR665 TPCR225	600*600*15 610*610*15	0.45	35	86%	0		39%	Low	\$\$
		TPCR625 TPCR245	600*1200*15 610*1220*15	0.45	35	86%	0		39%	Low	\$\$
		TPCR666-HNRC TPCR226-HNRC	600*600*16 610*610*16	0.70	37	86%	٥		82%	Low	\$\$\$
	_	TPCR669 TPCR229	600*600*19 610*610*19	0.70	37	86%			39%	Low	\$\$\$
	FLB	TPSRF665 TPSRF225	600*600*15 610*610*15	0.45	35	86%			25%	Low	\$
		TPCRF665 TPCRF225	600*600*15 610*610*15	0.45	35	86%	0		39%	Low	\$\$
		TPCRF625 TPCRF245	600*1200*15 610*1220*15	0.45	35	86%	Ø		39%	Low	\$\$
		TPCRF666-HNRC TPCRF226-HNRC	600*600*16 610*610*16	0.70	37	86%			82%	Low	\$\$\$
		TPSRF669 TPSRF229	600*600*19 610*610*19	0.70	37	86%			39%	Low	\$\$\$

Low Emissions (VOC)

Third party (GREENGUARD Gold) certified for low-emitting performance, meets California Department of Public Health (CDPH) Standard Method V1.2-2017 using a Classroom Environment. Product tested in accordance with UL 2821 test method to show compliance to emission limits on UL 2818. Section 7.1 and 7.2. UL. Tests are available on usgme.com and at spot.ul.com

High Recycled Content Classified as containing greater than 50% total recycled content. Total recycled content is based on product composition of postconsumer and preconsumer (postindustrial) recycled content per FTC guidelines.

TAIGA PERFORATED



SPECIFICATION Taiga Perforated Acoustical Ceiling DETAILS

GRID PROFILE

OPTIONS

meets specifications in accordance with ASTM E1264 and EN13964.

Materials Classification Type: III, Form: 2,

Size

Pattern: C, E Substrate and Surface Finish

Mineral fiber substrate finished with factory-applied water-based paint

Thickness 12mm, 15mm, 16mm, 19mm

600 x 600mm, 610 x 610mm, 600 x 1200mm, 610 x 1220mm

Edge Detail Trim Square, Reveal [SLT, FLB]

Color White similar to RAL 9016 Surface Burning Characteristics as per ASTM E84 Class A

[35 - 37 dB]

0.86

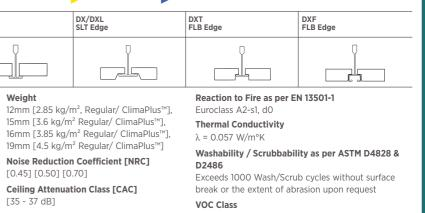
Weight

226





HRC



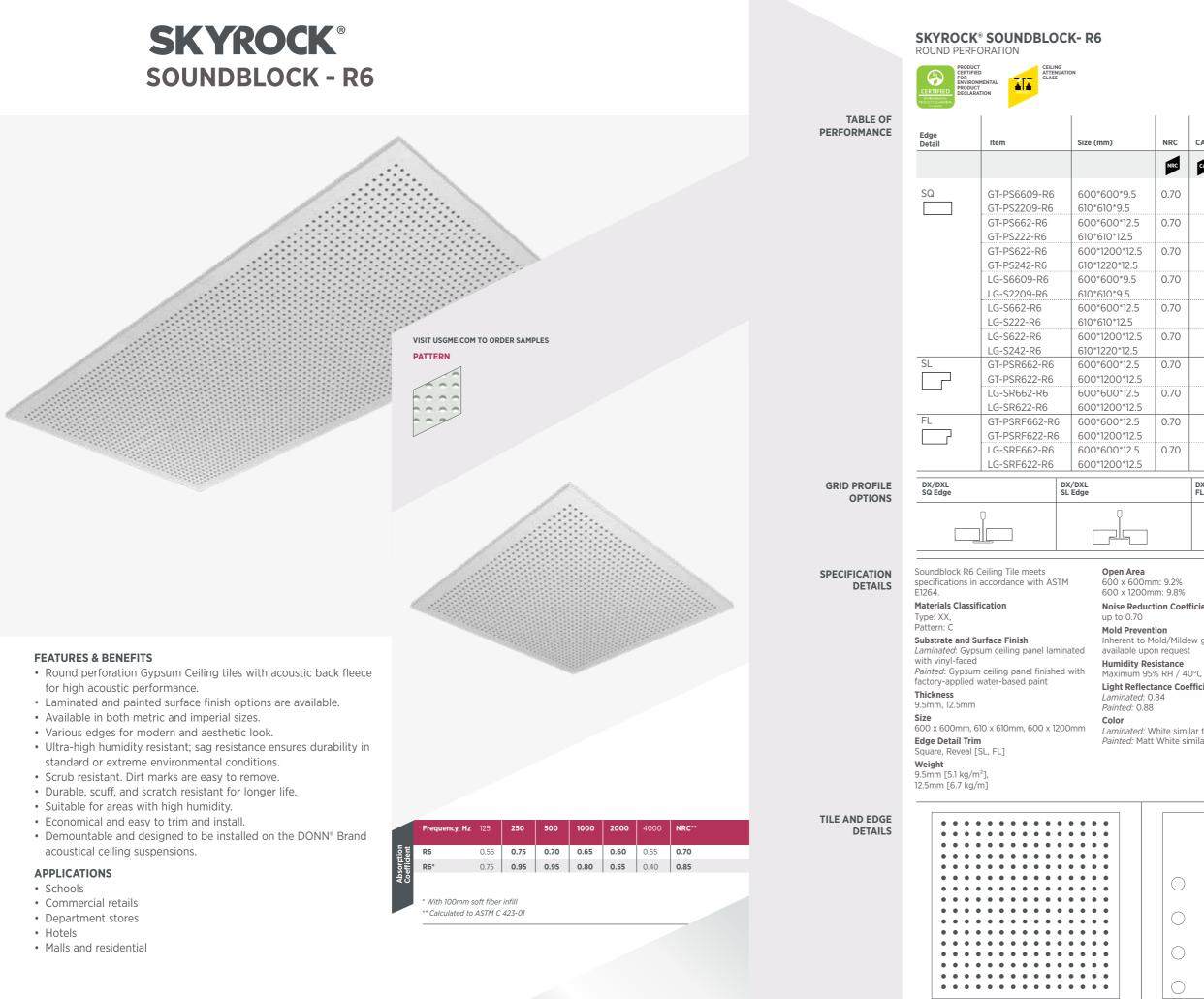
Humidity Resistance Maximum 99% RH / 40°C for ClimaPlus™ Light Reflectance Coefficient [LR]

Greenguard Gold Formaldehyde Classification Class E1 as per EN717-1 Relevant LEED® Credit EA Credit 1 | MR Credit 4 | MR Credit 5 |

MR Credit 6 | IEQ Credit 3 | IEQ Credit 3.2 | IEQ Credit 4.6 | IEQ Credit 8.1 | IEQ Credit 9



GYPSUM CEILING TILES



	NRC	CAC	Light Reflectance	Anti-Mold & Mildew/ Sag Resistance	Fire Rating	Recycled Content	VOC Emission	Cost
	NRC	CAC	Ø		0	E	<	\$
	0.70		88%			7%	Low	\$\$\$
	0.70		88%			7%	Low	\$\$\$
)	0.70		88%			7%	Low	\$\$\$
	0.70		84%			7%	Low	\$\$\$
	0.70		84%			7%	Low	\$\$\$
5	0.70		84%			7%	Low	\$\$\$
	0.70		88%			7%	Low	\$\$\$\$
	0.70		84%			7%	Low	\$\$\$\$
	0.70		88%			7%	Low	\$\$\$\$
)	0.70		84%			7%	Low	\$\$\$\$
		DXT				DXF		

DXT FL Edge	DXF FL Edge

Noise Reduction Coefficient [NRC]

Inherent to Mold/Mildew growth panels are available upon request

Light Reflectance Coefficient [LR]

Laminated: White similar to RAL 9003 Painted: Matt White similar to RAL 9016

Surface Burning Characteristics as per ASTM E84 Laminated: Class A

Painted: Class A **Thermal Resistance**

12.5mm [R 0.45]


Washability / Scrubbability as per ASTM D4828 & D2486

Laminated: Exceeds 1000 Wash/Scrub Cycles without surface break or the extent of abrasion

Formaldehyde Classification Class E1 as per EN717-1

		, 16r	nm	6mm		, 29.5mm
\circ	\bigcirc	\bigcirc	\bigcirc	\bowtie	\bigcirc	\bigcirc
0	\bigcirc	\bigcirc	\bigcirc	\bigcirc	\bigcirc	\bigcirc
0	\bigcirc	\bigcirc	\bigcirc	\bigcirc	\bigcirc	\bigcirc
\bigcirc						

SKYROCK® SOUNDBLOCK - R8-15-20



PATTERN

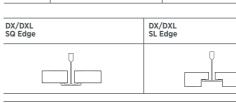
SKYROCK[®] SOUNDBLOCK - R8-15-20

ROUND PERFORATION

TABLE OF PERFORMANCE

Edge Size (mm) Detail SQ GT-PS6609-R8-15-20 600*600*9.5 LG-S6609-R8-15-20 600*600*9.5 GT-PS662-R8-15-20 600*600*12.5 GT-PS622-R8-15-20 600*1200*12.5 LG-S662-R8-15-20 600*600*12.5 LG-S622-R8-15-20 600*1200*12.5 SL GT-PSR662-R8-15-20 600*600*12.5 GT-PSR622-R8-15-20 600*1200*12.5 LG-SR662-R8-15-20 600*600*12.5 LG-SR622-R8-15-20 600*1200*12.5 FL GT-PSRF662-R8-15-20 600*600*12.5 GT-PSRF622-R8-15-20 600*1200*12.5 LG-SRF662-R8-15-20 600*600*12.5 LG-SRF622-R8-15-20 600*1200*12.5

GRID PROFILE OPTIONS



SPECIFICATION DETAILS

Soundblock R8-15-20 Ceiling Tile meets specifications in accordance with ASTM E1264

Materials Classification Type: XX,

Pattern: B, C Substrate and Surface Finish

Laminated: Gypsum ceiling panel laminated with vinyl-faced

Painted: Gypsum ceiling panel finished with factory-applied water-based paint

Thickness 9.5mm, 12.5mm

Size 600 x 600mm, 600 x 1200mm

Edge Detail Trim

Square, Reveal [SL, FL] Weight


9.5mm [4.95 kg/m²], 12.5mm [6.51 kg/m²]

Open Area

600 x 600mm: 16.4%,

* Using factory applied acoustical backer. Higher acoustic value can be achieved with additional Fiber glass/Stone wool backer panel

TILE AND EDGE DETAILS




Open Area 16.4%

- **FEATURES & BENEFITS** • Irregular round perforation Gypsum Ceiling tiles with acoustic back fleece for high acoustic performance.
- Available in laminated and painted surface finish options.
- Various edges for modern and aesthetic look.
- Ultra-high humidity resistant; sag resistance ensures durability in standard or extreme environmental conditions.
- Scrub resistant. Dirt marks are easy to remove.
- Durable, scuff, and scratch resistant for longer life.
- Suitable for areas with high humidity.
- Economical and easy to trim and install.
- Demountable and designed to be installed on the DONN[®] Brand acoustical ceiling suspensions.

APPLICATIONS

- Schools
- Commercial retails
- Department stores
- Hotels
- Malls & residential





ASTM E84 Laminated: Class A Painted: Class A **Thermal Resistance**

600 x 1200mm: 16.4%

NRC	CAC	Light Reflectance	Anti-Mold & Mildew/ Sag Resistance	Fire Rating	Recycled Content	VOC Emission	Cost
NRC	CAC	Ø		Ø	E		\$
0.70		88%			7%	Low	\$\$\$
0.70		88%			7%	Low	\$\$\$\$
0.70		84%			7%	Low	\$\$\$\$
0.70		88%			7%	Low	\$\$\$\$
0.70		84%			7%	Low	\$\$\$\$
0.70		88%			7%	Low	\$\$\$\$
0.70		84%			7%	Low	\$\$\$\$

DXT FL Edge	DXF FL Edge

Noise Reduction Coefficient [NRC]

up to 0.70*

Mold Prevention

Inherent to Mold/Mildew growth panels are available upon request

Humidity Resistance Maximum 95% RH / 40°C

Light Reflectance Coefficient [LR]

Laminated: White similar to RAL 9003 Painted: Matt White similar to RAL 9016

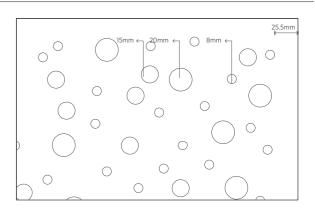
Surface Burning Characteristics as per

12.5mm [R 0.45]

Washability / Scrubbability as per ASTM D4828 & D2486

Laminated: Exceeds 1000 Wash/Scrub Cycles without surface break or the extent of abrasion

Formaldehyde Classification Class E1 as per EN717-1



SKYROCK® SOUNDBLOCK - Q3

SKYROCK[®] SOUNDBLOCK - Q3


		oduct RTIFIED VIRONMENTAL ODUCT CLARATION	NG NUATION S									
TABLE OF PERFORMANCE	Edge Detail	Item	Size (r	nm)	NRC	CAC	Light Reflectance	Anti-Mold & Mildew/ Sag Resistance	Fire Rating	Recycled Content	VOC Emission	Cost
					NRC	CAC	Ø		Ø	E.	5	5
	SQ	GT-PS6609-Q3 LG-S6609-Q3		*600*9.5 *600*9.5	0.75		88%			7%	Low	\$\$\$
		GT-PS662-Q3 GT-PS622-Q3		*600*12.5 *1200*12.5	0.75		88%			7%	Low	\$\$\$
		LG-S662-Q3 LG-S622-Q3	600*	*600*12.5 *1200*12.5	0.75		84%			7%	Low	\$\$\$
	SL	GT-PSR662-Q3 GT-PSR622-Q3	600*	*600*12.5	0.75		88%			7%	Low	\$\$\$\$
		LG-SR662-Q3 LG-SR622-Q3	600*	*600*12.5 *1200*12.5	0.75		84%			7%	Low	\$\$\$\$
	FL	GT-PSRF662-Q3 GT-PSRF622-Q3	600*	*600*12.5 *1200*12.5	0.75		88%			7%	Low	\$\$\$\$
		LG-SRF662-Q3 LG-SRF622-Q3	600*	600*12.5	0.75		84%			7%	Low	\$\$\$\$
				1200 1210								
GRID PROFILE OPTIONS	DX/DXL SQ Edge		DX/DXL SL Edge			DXT FL Ed	ge			KF _ Edge		
SPECIFICATION DETAILS	specification E1264. Materials Cl Type: XX, Pattern: C Substrate a Laminated: with vinyl-fa Painted: Gy factory-app Thickness 9.5mm, 12:5 Size 600 x 600r Edge Detail	psum ceiling panel finisl lied water-based paint mm nm, 600 x 1200mm	minated	Open Area 600 x 600n 600 x 1200n Noise Redui up to 0.75* Mold Prevei Inherent to available up Humidity R& Maximum 9: Light Reflec Laminated: 0.8 Color Laminated: Mai	mm: 11.6% ction Coe ntion Mold/Milc on reques esistance 5% RH / 4 ctance Co 0.84 8 White sim	fficient lew gro st iO°C efficien	wth panels a It [LR] RAL 9003	AST Larr Pair The 12.5 D48 Larr Cyc of a For	M E84 ininated: (oted: Cla rmal Re: mm [R shability 28 & D2 ininated: I les witho brasion maldehy	Class A ss A sistance 0.45] 7 / Scrubbal 2486 Exceeds 100	cteristics as bility as per DO Wash/So break or th cation	ASTM

ai [SL, FL]

Weight 9.5mm [5.05 kg/m²], 12.5mm [6.65 kg/m²]

* Using factory applied acoustical backer. Higher acoustic value can be achieved with additional Fiber glass/Stone wool backer panel

TILE AND EDGE DETAILS



Open Area 11.1% - 11.6%

- **FEATURES & BENEFITS**
- 3mm Square perforation gypsum ceiling tiles with acoustic back fleece for high acoustic performance.
- Available in laminated and painted surface finish options.
- Various edges for modern and aesthetic look.
- Ultra-high humidity resistant; sag resistance ensures durability in standard or extreme environmental conditions.
- Scrub resistant. Dirt marks are easy to remove.
- Durable, scuff, and scratch resistant for longer life.
- Suitable for areas with high humidity.
- Economical and easy to trim and install.
- Demountable and designed to be installed on the DONN[®] Brand acoustical ceiling suspensions.
- APPLICATIONS
- Schools
- Commercial retails
- Department stores
- Hotels
- Malls and residential

VISIT USGME.COM TO ORDER SAMPLES

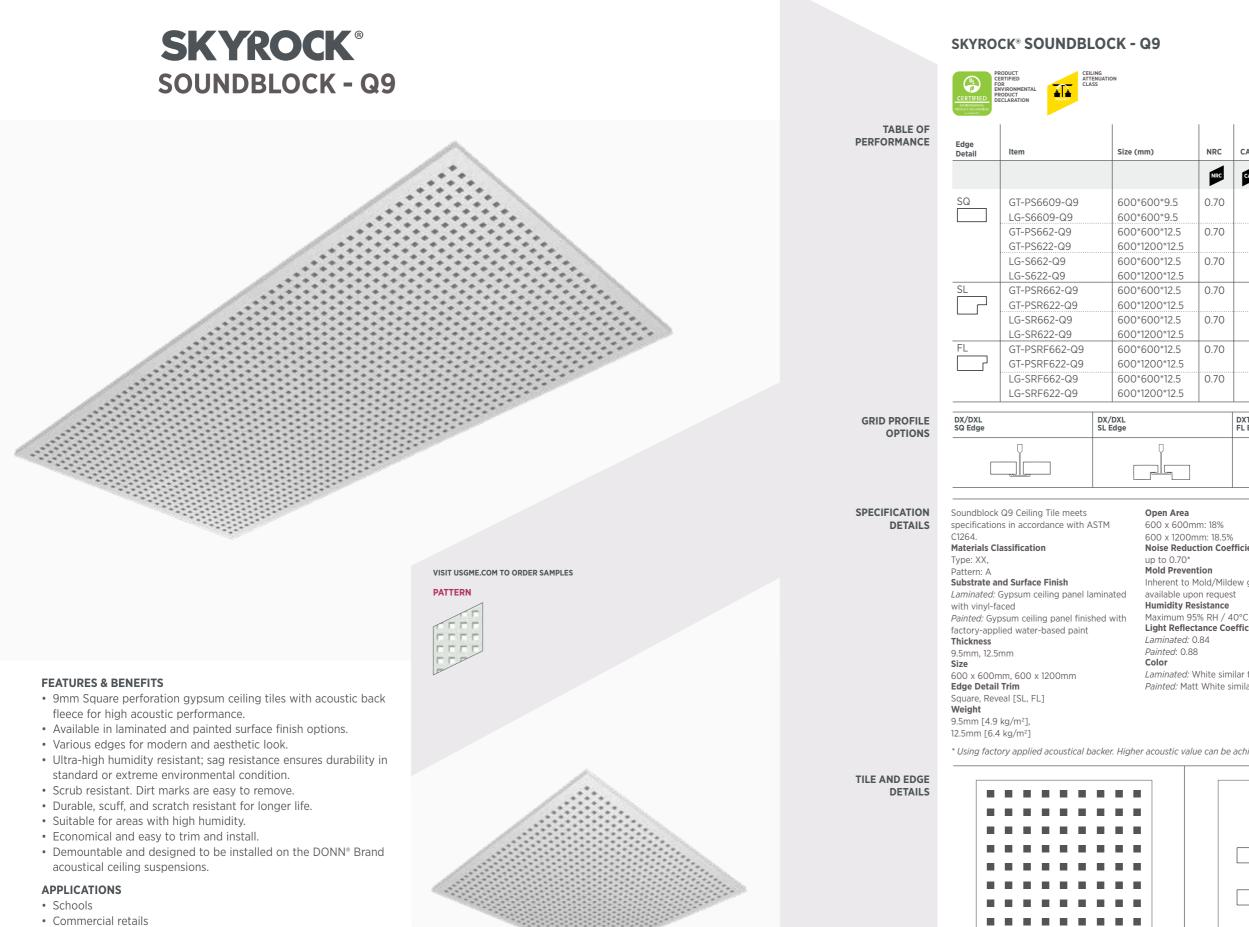




PATTERN

	NRC	CAC	Light Reflectance	Anti-Mold & Mildew/ Sag Resistance	Fire Rating	Recycled Content	VOC Emission	Cost
	NRC	CAC	Ø			E	V	5
	0.75		88%			7%	Low	\$\$\$
5	0.75		88%			7%	Low	\$\$\$
5	0.75		84%			7%	Low	\$\$\$
5	0.75		88%			7%	Low	\$\$\$\$
5	0.75		84%			7%	Low	\$\$\$\$
5	0.75		88%			7%	Low	\$\$\$\$
5	0.75		84%			7%	Low	\$\$\$\$

		8.33 k	Smm	3mm ⊬əl		ĸ	24.7mm



- Department stores
- Hotels

236

Malls and residential

Open Area 18% - 18.5%

	NRC	CAC	Light Reflectance	Anti-Mold & Mildew/ Sag Resistance	Fire Ratir	ng	Recycled Content	VOC Emission	Cost
	NRC	CAC	Ø	Ø	6		3	R	8
	0.70		88%				7%	Low	\$\$
5	0.70		88%				7%	Low	\$\$
5	0.70		84%				7%	Low	\$\$
5	0.70		88%				7%	Low	\$\$\$\$
5	0.70		84%				7%	Low	\$\$\$\$
5	0.70		88%				7%	Low	\$\$\$\$
5	0.70		84%				7%	Low	\$\$\$\$
			1						I
		DXT FL Edge	9			DXF FL I	= Edge		
			П					П	

600 x 1200mm: 18.5%

Noise Reduction Coefficient [NRC]

Inherent to Mold/Mildew growth panels are available upon request

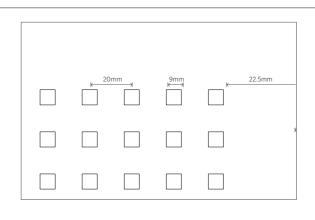
Humidity Resistance

Light Reflectance Coefficient [LR]


Laminated: White similar to RAL 9003 Painted: Matt White similar to RAL 9016 Surface Burning Characteristics as per ASTM E84

Laminated: Class A Painted: Class A Thermal Resistance 12.5mm [R 0.45] Washability / Scrubbability as per ASTM D4828 & D2486 Laminated: Exceeds 1000 Wash/Scrub Cycles without surface break or the extent of abrasion Formaldehyde Classification Class E1 as per EN717-1

* Using factory applied acoustical backer. Higher acoustic value can be achieved with additional Fiber glass/Stone wool backer panel



SKYROCK® SOUNDBLOCK - Q12








- 12mm Square perforation Gypsum Ceiling tiles with acoustic back fleece for high acoustic performance.
- Available in laminated and painted surface finish options.
- Various edges for modern and aesthetic look.
- Ultra-high humidity resistant; sag resistance ensures durability in standard or extreme environmental conditions.
- Scrub resistant. Dirt marks are easy to remove.
- Durable, scuff, and scratch resistant for longer life.
- Suitable for areas with high humidity.
- Economical and easy to trim and install.
- Demountable and designed to be installed on the DONN[®] Brand acoustical ceiling suspensions.

APPLICATIONS

- Schools
- Commercial retails
- Department stores
- Hotels
- Malls & residential



SKYROCK® SOUNDBLOCK - Q12

TABLE OF

PERFORMANCE

GRID PROFILE OPTIONS

SPECIFICATION

TILE AND EDGE

DETAILS

DETAILS

	oduct RTIFIED R NOUCT ICLARATION	LING TENUATIO ASS	N
Edge Detail	Item		Size (mm)
SQ SL	GT-PS662-Q12 GT-PS622-Q12 LG-S662-Q12 LG-S622-Q12 GT-PSR662-Q12 GT-PSR622-Q12 LG-SR662-Q12 LG-SR662-Q12		600*600*12.5 600*1200*12.5 600*600*12.5 600*600*12.5 600*600*12.5 600*1200*12.5 600*600*12.5 600*1200*12.5
FL	GT-PSRF662-Q12 GT-PSRF622-Q12 LG-SRF662-Q12 LG-SRF622-Q12		600*600*12.5 600*1200*12.5 600*1200*12.5 600*600*12.5 600*1200*12.5
DX/DXL SQ Edge		DX/E SL Ed	
specification E1264. Materials Cla Type: XX, Pattern: A Substrate ar Laminated: C with vinyl-fa Painted: Gyp factory-appl Thickness 12.5mm Size 600 x 600m Edge Detail Square, Reve Weight 6.4 kg/m ²	nd Surface Finish Gypsum ceiling panel la ced usum ceiling panel finis ied water-based paint nm, 600 x 1200mm Trim	amina hed v	Humidity R Maximum 9 Light Reflec Laminated: 0.8 Color Laminated: Painted: Ma
		•	

Open Area 18% - 19.2%

NRC CAC Light Reflectance Arit-Mold Reflectance Fire Rating Recycled Content VOC Emission Cost 0									
6 0.75 88% 7% Low \$\$\$\$ 5 0.75 84% 7% Low \$\$\$\$\$ 5 0.75 84% 7% Low \$\$\$\$\$\$ 5 0.75 88% 7% Low \$\$\$\$\$\$\$ 6 0.75 88% 7% Low \$\$\$\$\$\$\$\$\$\$\$\$ 6 0.75 84% 7% Low \$		NRC	CAC	Light Reflectance	& Mildew/				Cost
5		NRC	CAC	Ø	D	ø	E	R	\$
5	5	0.75		88%			7%	Low	\$\$\$\$
5 0.75 88% 7% Low \$\$\$\$ 5 0.75 84% 7% Low \$\$\$\$\$ 5 0.75 84% 7% Low \$\$\$\$\$\$\$ 6 0.75 88% 7% Low \$\$\$\$\$\$\$\$\$\$\$\$\$ 6 0.75 88% 7% Low \$	·	0.75		84%			 7%	Low	\$\$\$\$
5	5	0.75		88%			7%	Low	\$\$\$\$
5 0.75 88% 7% Low \$\$\$\$ 5 0.75 84% 7% Low \$\$\$\$\$\$ 5 0.75 84% 7% Low \$		0.75		84%			 7%	Low	\$\$\$\$
5 DXT DXF	5	0.75		88%			7%	Low	\$\$\$\$
		0.75		84%			 7%	Low	\$\$\$\$
· · ·									

)mm: 18% 0mm: 19.2%

uction Coefficient [NRC]

ention

Mold/Mildew growth panels are pon request

Resistance

95% RH / 40°C ectance Coefficient [LR]

: 0.84

88

White similar to RAL 9003 latt White similar to RAL 9016

Surface Burning Characteristics as per ASTM E84

Laminated: Class A Painted: Class A

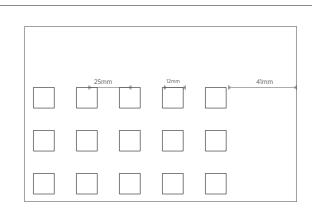
Thermal Resistance R 0.45

Washability / Scrubbability as per ASTM D4828 & D2486

Laminated: Exceeds 1000 Wash/Scrub Cycles without surface break or the extent of abrasion

Formaldehyde Classification Class E1 as per EN717-1

alue can be achieved with additional Fiber glass/Stone wool backer panel



SKYROCK® PAINTED



FEATURES & BENEFITS

- Painted Gypsum Ceiling with acrylic emulsion matte finish for smooth and brighter surface.
- High humidity resistant; sag resistance ensures durability in standard or extreme environmental conditions. Can be installed during early construction phase.
- Durable, scuff, and scratch resistant for longer life.
- High Light Reflectance (LR-0.88) reduces light fixtures & energy use.
- Economical and easy to trim and install.
- Demountable and designed to be installed on the DONN[®] Brand ceiling suspensions.

APPLICATIONS

- Laboratories
- Commercial retails
- Restrooms and wet areas
- Department stores

SKYROCK® PAINTED

	CERTIFICD CERTIFICD DECEMBER RODOLCT DECLARATION LODOLCT		NUATION	
TABLE OF PERFORMANCE	Edge Detail	Item	Size	(mm)
	SQ	GT-BS6609 GT-BS2209		0*600*9.5 *610*9.5
		GT-BS662 GT-BS222		0*600*12.5 *610*12.5
		GT-BS622 GT-BS242)*1200*12.5 *1220*12.5
	SL	GT-BSR662		0*600*12.5
		GT-BSR222 GT-BSR622	60	*610*12.5 0*1200*12.5
	FL	GT-BSR242 GT-BSRF662		*1220*12.5 D*600*12.5
		GT-BSRF222		*610*12.5
		GT-BSRF622 GT-BSRF242		0*1200*12.5 *1220*12.5
GRID PROFILE OPTIONS	DX/DXL SQ Edge		DX/DXL SL Edge	
SPECIFICATION DETAILS	Painted Gypsum C specifications in ac E1264.	-	ТМ	Weight 9.5mm [6.65 k 12.5mm [8.75 k
	Materials Classific Type: XX, Pattern: G	ation		Ceiling Attenu [35-40]
	Substrate and Sur Gypsum ceiling pa	nel finished with f	actory-	Mold Prevention Inherent to Mo available upon
	applied water-base Thickness 9.5mm, 12.5mm	ed paint		Humidity Resi Maximum 95% Light Reflecta
	Size 600 x 600mm, 610 600 x 1200mm, 61 Edge Detail Trim			0.88 Color Matt White sin

Square, Reveal [SL, FL]

SPECIFICATION DETAILS

240

	CAC	Light Reflectance	Anti-Mold & Mildew/ Sag Resistance	Fire Rating	Recycled Content	VOC Emission	Cost
	CAC	Ø		6	E	<	\$
	35	88%			7%	Low	\$
	40	88%			7%	Low	\$\$
5	40	88%			7%	Low	\$\$
	40	88%			7%	Low	\$\$
5	40	88%			7%	Low	\$\$
	40	88%			7%	Low	\$\$
5	40	88%			7%	Low	\$\$

FLI	T Edge	DXF FL Edge

kg/m²], kg/m²]

uation Class [CAC]

ion

old/Mildew growth panels are n request

istance

6 RH / 40°C

ance Coefficient [LR]

milar to RAL 9016

Surface Burning Characteristics per ASTM E 84 Class A

Thermal Resistance 12.5mm [R 0.45] Formaldehyde Classification Class E1 as per EN717-1



FEATURES & BENEFITS

- Laminated Gypsum Ceiling with washable vinyl facing for easy maintenance.
- Available in plain facings with smooth appearance.
- Ultra-high humidity resistant; sag resistance ensures durability in standard or extreme environmental conditions.
- Standard produced with aluminium foil backing which acts as a vapor barrier and resists breathing so panel stays cleaner longer.
- Scrub resistant. Dirt marks are easy to remove.
- Durable, scuff, and scratch resistant for longer life.
- Suitable for areas with high humidity.
- Economical and easy to trim and install.
- Demountable and designed to be installed on the DONN[®] Brand ceiling suspensions.

APPLICATIONS

- Laboratories
- Commercial retails
- Restrooms and wet areas
- Department stores
- Kitchen, dietary and laundry

SKYROCK® SHADES

Edge Detail	Item	Size (mm)	CAC	Light Reflectance	Anti-Mold & Mildew/ Sag Resistance	Fire Rating	Recycled Content	VOC Emission	Cost
			CAC	Ø	٥	0	S	3	\$
Q	LG-S6609 LG-S2209	600*600*9.5 610*610*9.5	35	84%			7%	Low	\$
	LG-S662 LG-S222	600*600*12.5 610*610*12.5	40	84%			7%	Low	\$
	LG-S622 LG-S242	600*1200*12.5 610*1220*12.5	40	84%			7%	Low	\$\$
	LG-SR662 LG-SR222	600*600*12.5 610*610*12.5	40	84%			7%	Low	\$\$
	LG-SR622 LG-SR242	600*1200*12.5 610*1220*12.5	40	84%			7%	Low	\$\$
	LG-SRF662 LG-SRF222	600*600*12.5 610*610*12.5	40	84%			7%	Low	\$\$
	LG-SRF622 LG-SRF242	600*1200*12.5 610*1220*12.5	40	84%			7%	Low	\$\$
X/DXL Q Edge		DX/DXL SL Edge	DXT FL Ed	ge			XF L Edge		

SPECIFICATION DETAILS E1264

OPTIONS

TABLE OF

Materials Classification

Type: XX,

faced

Size

Thickness

9.5mm, 12.5mm

Edge Detail Trim

Square, Reveal [SL, FL]

600 x 600mm, 610 x 610mm,

600 x 1200mm, 610 x 1220mm

Pattern: E. G

Shades Gypsum Ceiling Tile meets

specifications in accordance with ASTM

[35-40 dB] Substrate and Surface Finish Gypsum ceiling panel laminated with vinyl-

Weight

0.84 Color

DXT FL Edge	DXF FL Edge

9.5mm [6.65 kg/m²],

12.5mm [8.75 kg/m²]

Ceiling Attenuation Class [CAC]

Mold Prevention

Inherent to Mold/Mildew growth panels are available upon request

Humidity Resistance

Maximum 95% RH / 40°C

Light Reflectance Coefficient [LR]

White similar to RAL 9003

Surface Burning Characteristics per ASTM E 84

Class A Thermal Resistance 12.5mm [**R** 0.45] Washability / Scrubbability as per ASTM D4828 & D2486 Exceeds 1000 Wash/Scrub Cycles without surface break or the extent of abrasion Formaldehvde Classification Class E1 as per EN717-1

SKYROCK®

SOUNDBLOCK PERFORATION PATTERNS

IIIIIIIIIIIII

SKYROCK® SOUNDBLOCK PERFORATION PATTERNS

Create synergy between acoustics and aesthetics!

12

10 .9

.8


USG Middle East will continue to be your preferred choice for all your ceiling needs. We develop and manufacture a range of acoustical ceilings with high-grade reinforced gypsum. With our team's collective experience in the construction industry, USG Middle East provides the latest industrial technical knowledge to meet your project requirements. Our Skyrock[®] Soundblock line is sustainable and uses environmentally friendly materials while guaranteeing excellent indoor comfort. Soundblock offers an extensive array of ceiling design solutions with high acoustic performance. Explore new architectural design possibilities with perfect acoustics with Soundblock Perforation Patterns.

SKYROCK® SOUNDBLOCK PERFORATION PATTERNS


SKYROCK® SOUNDBLOCK PERFORATION PATTERNS

	• • • • • • • • • • • • • •	600x6	00mm	600x1	200mm
	• • • • • • • • • • • • • • • • • • •				
		Hole Diameter	6mm	Hole Diameter	6mm
	• •	Pitch	16mm	Pitch	16mm
	• •	Number of Holes	L: 34, W: 34	Number of Holes	L: 72, W: 34
	• •	Clearance	10mm	Clearance	10mm
	• • • • • • • • • • • • • • • • • • •	Panel Size	593mm	Panel Size	1197mm
		Open Area	9.2%	Open Area	9.8%
	• • • • • • • • • • • • • • •	Border	29.5mm	Border	29.5mm
	PATTERN SB1				
DBLOCK - R6 ADDITIONAL	· · · · · · · · · · · · · · · · · · ·				• • • • • • • • • • • • • • • • • • •
PATTERNS					
					• • • • • • • • • • • • • • • • • • • • • • • • • • • • • • • • • • • • • • • • • • • • • • • • • • • • • • • • • • • •
	••••• ••••• ••••• ••••• ••••• ••••• ••••• ••••• ••••• ••••• ••••• ••••• ••••• ••••• ••••• ••••• ••••• ••••• ••••• ••••• ••••• ••••• ••••• ••••• ••••• ••••• ••••• ••••• ••••• ••••• ••••• ••••• ••••• ••••• ••••• ••••• ••••• ••••• ••••• •••••			*********	• • • • • • • • • • • • • • • • • • •
	0 0				• • • • • • • • • • • • • • • • • • •
			1		
	••••• ••••• ••••• ••••• ••••• ••••• ••••• ••••• ••••• ••••• ••••• ••••• ••••• ••••• ••••• ••••• ••••• ••••• ••••• ••••• ••••• ••••• ••••• ••••• ••••• ••••• ••••• ••••• ••••• ••••• ••••• ••••• ••••• ••••• ••••• ••••• ••••• ••••• ••••• •••••				
	0 0 0 0 0 0 0 0 0 0 0 0 0 0 0 0 0 0 0 0 0 0 0 0 0 0 0 0 0 <td></td> <td></td> <td></td> <td></td>				
	•••• •••• •••• •••• •••• ••••	*****	•••••	********	•••••
	PATTERN SB2	PATTERN SB3		PATTERN SB4	
	• • • • • • • • • • • • • • • • • • •				
	• • • • • • • • • • • • • • • • • • •				
	0 0				

SOUNDBLOCK - R8-15-20




SOUNDBLOCK- Q3



Pitch Number of Clearance Panel Size Open Area Border


Hole Size


SOUNDBLOCK - Q9



Hole Size Pitch Number of Clearance Panel Size Open Area Border

SOUNDBLOCK - Q12





PATTERN SB8

246

600x	500mm	600x1	200mm
Hole Diameter	8, 15, 20mm	Hole Diameter	8, 15, 20mm
Pitch	-	Pitch	-
Number of Holes	R8: 321, R15: 110, R20: 71	Number of Holes	R8: 642, R15: 220, R20: 142
Clearance	-	Clearance	-
Panel Size	594mm	Panel Size	1194mm
Open Area	16.4%	Open Area	16.4%
Border	25.5mm	Border	25.5mm

600x600mm		600x1200mm		
	3mm x 3mm	Hole Size	3mm x 3mm	
	8.33mm	Pitch	8.33mm	
f Holes	L: 66, W: 66	Number of Holes	L: 138, W: 66	
	5.33mm	Clearance	5.33mm	
	594mm	Panel Size	1194mm	
1	11.1%	Open Area	11.6%	
	24.7mm	Border	24.7mm	

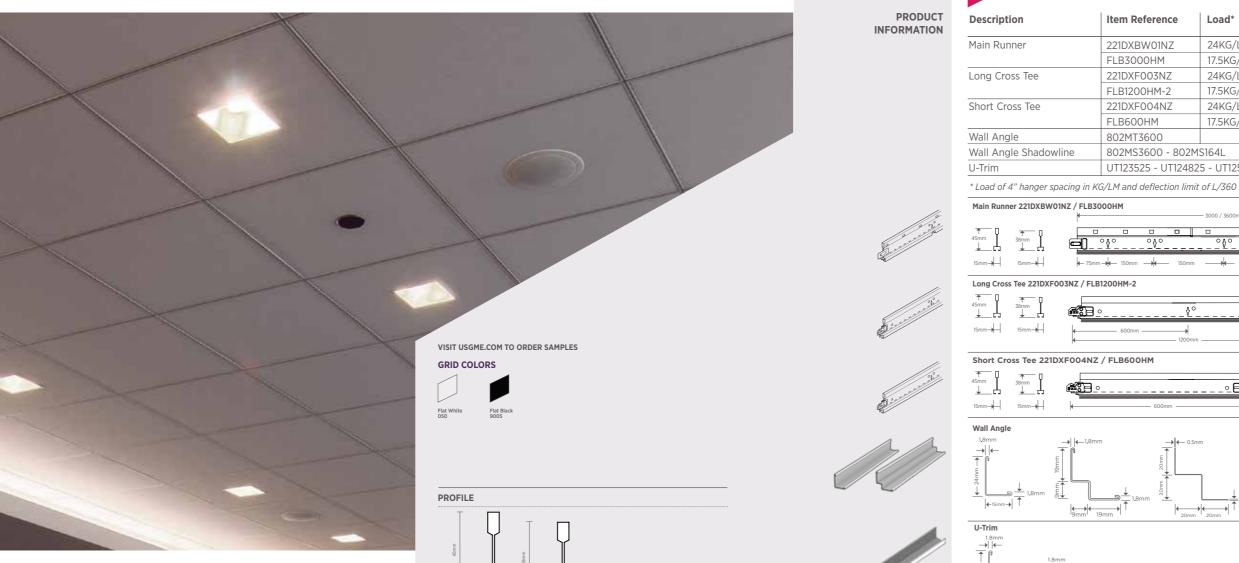
600x600mm		600x1200mm		
	9mm x 9mm	Hole Size	9mm x 9mm	
	20mm	Pitch	20mm	
f Holes	L: 28, W: 28	Number of Holes	L: 58, W: 28	
	11mm	Clearance	11mm	
	594mm	Panel Size	1194mm	
3	18%	Open Area	18.5%	
	22.50mm	Border	22.50mm	
	1	1	1	

600x600mm		600x1200mm		
	12mm x 12mm	Hole Size	12mm x 12mm	
	25mm	Pitch	25mm	
f Holes	L: 21, W: 21	Number of Holes	L: 45, W: 21	
	13mm	Clearance	13mm	
	594mm	Panel Size	1194mm	
3	18%	Open Area	19.2%	
	41mm	Border	41mm	



SUSPENDED CEILING GRID

USG DONN® BRAND DXF® FINELINE® SUSPENSION **SYSTEM**

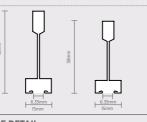


FEATURES AND BENEFITS

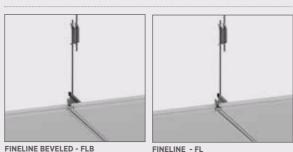
- Narrow-profile, slotted grid system with 6.35mm reveal provides streamlined appearance.
- Reveal accommodates partition attachments and pendantmounted light fixtures.
- Mitered intersections offer a clean, tailored appearance.
- Optional integrated air diffuser.
- Custom colors available.
- High recycled content (HRC) available.
- ICC-ES evaluated for seismic installations (ESR-1222).

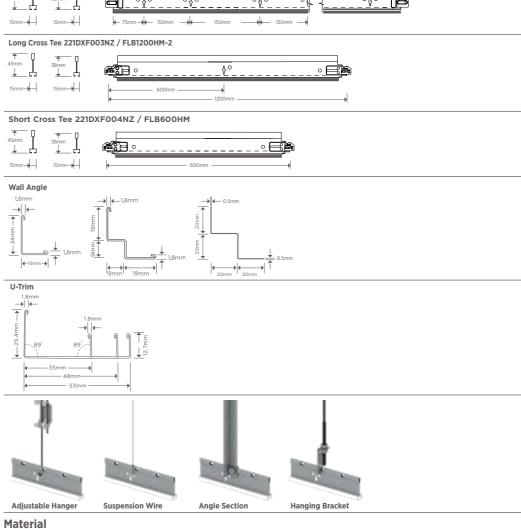
APPLICATIONS

- Fire-rated interior general-use areas
- All interior general-use areas



EDGE DETAIL





SUSPENSION

PHYSICAL DATA

OPTIONS

Min. G30 pre-painted galvanized steel.

Installation

Install according to ASTM C636, ASTM E580 and USG requirements.

Limitations

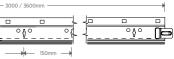
- suspension systems.

ASTM Load Compliance

Classified as Light, Intermediate or Heavy Duty when tested in accordance with ASTM C635.

USG DONN® BRAND DXF® FINELINE® SUSPENSION SYSTEM

	Load*	Profile Height	Component Length
	24KG/LM	45MM	3600/3660MM
	17.5KG/LM	38MM	3000MM
	24KG/LM	45MM	1200/1220MM
	17.5KG/LM	38MM	1200MM
	24KG/LM	45MM	600/610MM
	17.5KG/LM	38MM	600MM
		24MM	3600MM
S164L		19/9MM - 20/20MM	3600MM
2	5 - UT125325	25.4/12.7MM	3000MM









• For exposed grids in non-fire-rated, high-humidity applications, use USG Donn® Brand ZXLA™ painted

• For exterior applications, the suspension system should be reviewed by a structural engineer.

USG DONN® BRAND DXI® IDENTITEE® SUSPENSION SYSTEM

USG DONN® BRAND DXI® IDENTITEE® SUSPENSION SYSTEM

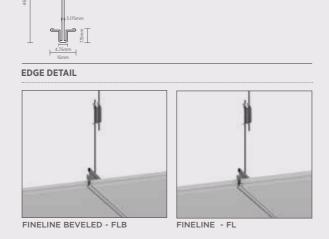
	\nearrow		
	\rightarrow	VISIT USGME.COM TO ORDER SAMPLES GRID COLORS	
1		Flat White Parchment 246 Beige Straw Sandstone 103 Flat White Parchment 246 Beige Straw Sandstone Taupe Charcoal Flat Black Silver Stain Mist Silver Stone	
		Taupe Charcoal Flat Black Silver Stain Mist Silver Stone 052 PROFILE	

FEATURES AND BENEFITS

- Narrow-profile grid system with double 3.175mm reveal.
- Seamless reveal at intersections.
- Meets or exceeds all national code requirements including seismic.
- Compatible with USG Logix[™] Integrated System.
- Custom colors available.
- ICC-ES evaluated for seismic installations (ESR-1222).
- G30 hot-dipped galvanized steel body and cap inhibits red rust.
- All USG Donn[®] Brand Identitee[®] DXI[™] items have High Recycled Content (HRC).
- Available in metric and imperial sizes.
- Proprietary cap lance allows a variety of color and coating options to meet unique project requirements.
- Comply with CDPH 01350 V.2-2017 for low VOC emission.

APPLICATIONS

- All interior general-use areas
- USG Logix[™] Integrated System



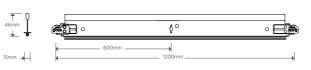
PRODUCT INFORMATION

Description	Item Reference	Load*	Profile Height	Component Length
Main Runner	DXI26HRC	24KG/LM	46MM	3600/3660MM
Long Cross Tee	DXI424HRC	24KG/LM	46MM	1200/1220MM
Short Cross Tee	DXI224HRC	24KG/LM	46MM	600/610MM
Wall Angle	802MT3600		24MM	3600MM
Wall Angle Shadowline	802MS3600 - 80	2MS164L	19/9MM - 20/20MM	3600MM
J-Trim	UT123525 - UT124	UT123525 - UT124825 - UT125325		3000MM



1 4 75mm

Long Cross Tee DXI424HRC




Short Cross Tee DXI224HRC





SUSPENSION OPTIONS



PHYSICAL DATA

Material

Installation

Install according to ASTM C636, ASTM E580 and USG requirements.

Limitations

- humidity applications.
- Interior applications only.

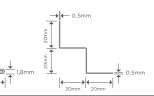
Optional accessories

- Face Sleeve Seismic expansion joints.
 - Intersection Sleeve for off-module intersection.

252



• **E**



Min. G30 hot-dipped galvanized steel body and cap. Baked-on polyester paint.

• Please refer to USG Donn[®] Brand AX[™] or ZXLA[™] for exposed suspension systems in non-fire-rated, high-

USG ME DONN[®] BRAND DX[®]/DXL[®] T24 FIRE RATED **SUSPENSION SYSTEM**





PRODUCT INFORMATION	Description	Item Re Metric	eference Imperial	Profile Height	Body Thickness	Component Length	Reaction To Fire*
	Main Runner	801DXL3600	801DXL3660	38MM	0.38MM	3600/3660MM	Class A
	Long Cross Tee	803DX1200H38	803DX1220H38	38MM	0.30MM	1200/1220MM	Class A
	Short Cross Tee	804DX600H38	804DX610H38	38MM	0.30MM	600/610MM	Class A
	Wall Angle	802MT3600		22MM	0.50MM	3600MM	Class A
	Wall Angle Shadowline	802MS3600 - 80	2MS164L	19/9MM - 20/20MM	0.50MM	3600MM	Class A
	U-Trim	UT123525 - UT124	825 - UT125325	25.4/12.7MM	0.50MM	3000MM	Class A
	* As per EN 1364 : 2014 and	EN 13501-1 : 2018				•	
	Long Cross Tee 803DX1200H38						
1 North Contraction of the second sec	30mm ↓	₩ mm 1200mm	۰Ę				
Short Cross Tee 804DX600H38							
1 2 2							
	Wall Angle						
1 Or	$\begin{array}{c} 1.8 \text{mm} & \longrightarrow \\ \hline \end{array}$	↓ ↓ ↓ ↓ ↓ ↓ ↓ ↓ ↓ ↓ 8mm ↓ ↓ 8mm	→ ← 0.5mm	↓ 0.5mm			
	U-Trim 1.8mm 1.8mm 1.8mm 1.8mm 1.8mm 4.89' 89' 4.89' 89' 4.89' 48mm 4.	12.7mm					
SUSPENSION OPTIONS			· 0				

MAXIMUM ALLOWED OF TILES WEIGHT KG PER M^{2**}





1500







CONCEALED EDGE (BESK, S-BESK, D-BESK)



- Main tees are designed to expand at the fire lance in the event of a fire. This maintains the structural integrity of the ceiling and holds tiles in place.
- DONN[®] Brand DX[®]/DXL[™] T24 Heavy Duty Fire Rated features a body and cap made of G30 hot-dip galvanized steel as per EN 10346/ASTM A653 with pre-painted 24mm width capping to ensure that the cap remains clean and rust-free.
- Four-step coating process that outperforms in paint adhesion and corrosion resistance, as proven by industry-standard salt spray tests conducted by an Independent laboratory.
- Safe, fast and simple to install & easily accessible.
- Maximum economy and design simplicity.
- Cross-tees with override-ends resist twisting and give professionally finished look with no exposed steel edges.
- Patented QUICK-RELEASE™ clip design: demountable without tools.
- Compatible with Square, SLT, and Concealed ceiling tile edges.
- Audible Click means you know when tees are connected.
- Exceeds load compliance specifications as per ASTM C 635.
- Available in metric and imperial sizes.

APPLICATIONS

• Fire-rated interior general-use area

254

Applied Load (N) Hanger distance (mm) 79.45 900 44.68 1200

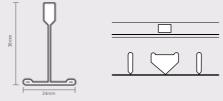
** The load per m² must be distributed uniformly (no point loads) over the ceiling area. After loading, the deflection of any grid component will remain within the maximum deflection per span.

Please consult USG ME for layouts, load or hanger distance.

35.75

Suspension Wire





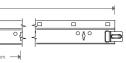
FIRE LANCE

VISIT USGME.COM TO ORDER SAMPLES

GRID COLORS

PROFILE

EDGE DETAIL














ilities of Main Runners					
Equivalent Uniform Load (N/M)	Allowable Midspan Deflection (mm)	Deflection Limit			
260.5	0.339	L/360			
146.5	0.339	L/360			
117.2	0.339	L/360			

USG ME DONN[®] BRAND DX[®]/DXL[®] T15 CENTRICITEE-**FIRE RATED SUSPENSION SYSTEM**

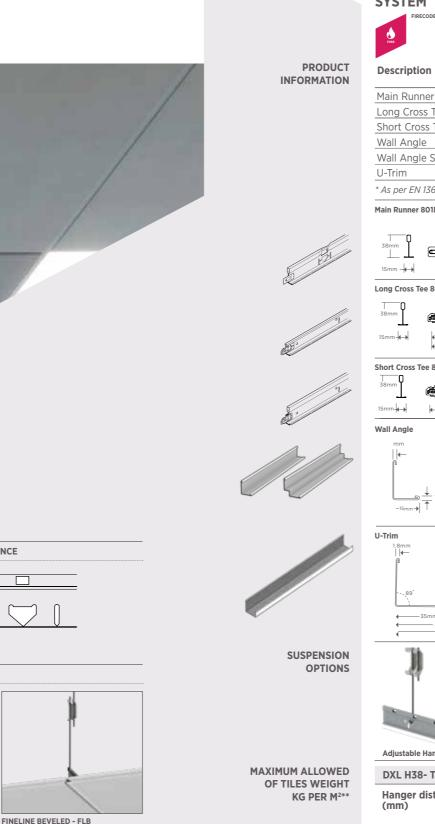


FEATURES AND BENEFITS

- Main tees are designed to expand at the fire lance in the event of a fire. This maintains the structural integrity of the ceiling and holds tiles in place.
- DONN[®] Brand DX[®]/DXL[™] T15 Centricitee Fire Rated features a body and cap made of G30 hot-dip galvanized steel as per EN 10346/ASTM A653 with pre-painted 15mm width capping to ensure that the cap remains clean and rust-free.
- Four-step coating process that outperforms in paint adhesion and corrosion resistance, as proven by industry-standard salt spray tests conducted by an Independent laboratory.
- Safe, fast and simple to install & easily accessible.
- Maximum economy and design simplicity.
- Cross-tees with override-ends resist twisting and give professionally finished look with no exposed steel edges.
- Patented QUICK-RELEASE™ clip design: demountable without tools.
- Compatible with Square, SLT, and Concealed ceiling tile edges.
- Audible Click means you know when tees are connected.
- Exceeds load compliance specifications as per ASTM C 635.
- Available in metric and imperial sizes.

APPLICATIONS

- Fire-rated interior general-use areas
- Logix[™] Integrated Ceiling Systems



SYSTEM



Description	Item Re Metric	ference Imperial	Profile Height	Body Thickness	Component Length	Reaction To Fire*
Main Runner	801DXLT15-3600	8801DXLT15-3660	38MM	0.38MM	3600/3660MM	Class A
Long Cross Tee	803DXT15-1200H38	803DXT15-1220H38	38MM	0.30MM	1200/1220MM	Class A
Short Cross Tee	803DXT15-600H38	803DXT15-610H38	38MM	0.30MM	600/610MM	Class A
Wall Angle	802MT15-3600		24MM	0.50MM	3600MM	Class A
Wall Angle Shadowline	802MS3600 - 802M	S164L	19/9MM - 20/20MM	0.50MM	3600MM	Class A
U-Trim	UT123525 - UT12482	25 - UT125325	25.4/12.7MM	0.50MM	3000MM	Class A
* As per EN 1364 : 2014 and	I EN 13501-1 : 2018					
	3000 / 30 0 0 0 0 0 0 0 0 0 0 0 0 0 0 0 0 0 0 0					
Long Cross Tee 803DXT15-120	0H38 00mm →	 ○ ■]			
k Short Cross Tee 803DXT15-600	1200mm	*				
38mm						
15mm + +						
Wall Angle						
	L.8mm	← 0.5mm ↓ 0.5mm ↓ 0.5mm				
U-Trim 1.8mm ← 0 1.8mm 89 [°] 89 [°] 89 [°] 80 [°] 80 [°] 89 [°] 80 [°]						
	ispension Wire Ang	le Section Har	nging Bracket			
	um Load - Carrying C					
Hanger distance	Applied Load	Equivalent Un		Midspan	Deflection Lin	nit
(mm)	(N)	Load (N/M)	Deflection	n (mm)	Denection Lin	

DXL H38- T15 - Minimum Load - Carrying Capabilities of Main Runners					
Hanger distance (mm)	Applied Load (N)	Equivalent Uniform Load (N/M)	Allowable Midspan Deflection (mm)	Deflection Limit	
900	72.01	236.1	0.339	L/360	
1200	40.50	132.8	0.339	L/360	
1500	32.40	106.2	0.339	L/360	

will remain within the maximum deflection per span.

Please consult USG ME for layouts, load or hanger distance.



SQUARE EDGE - SQ

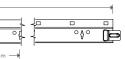
<u></u>

EDGE DETAIL

FIRE LANCE



USG ME DONN® BRAND DX®/DXL® T15 CENTRICITEE- FIRE RATED SUSPENSION











** The load per m² must be distributed uniformly (no point loads) over the ceiling area. After loading, the deflection of any grid component

USG ME DONN® BRAND DXH® 38 T24 SUSPENSION SYSTEM


PRODUCT INFORMATION Main Runner 801DX3600H38 đ 4 75mm _____24mm Long Cross Tee 803DX1200H38 ı E Short Cross Tee 804DX600H38 **611** • VISIT USGME.COM TO ORDER SAMPLES GRID COLORS _________ Wall Angle WF1 PROFILE **U-Trim** FEATURES AND BENEFITS <u></u> • DONN[®] Brand DXH[®] 38 T24 Heavy Duty features a body and cap made of G30 hot-dip galvanized steel as per EN 10346/ASTM EDGE DETAIL A653 with pre-painted 24mm width capping to ensure that the SUSPENSION cap remains clean and rust-free. OPTIONS

- Four-step coating process that outperforms in paint adhesion and corrosion resistance, as proven by industry-standard salt spray tests conducted by an Independent laboratory.
- Safe, fast and simple to install & easily accessible.
- Maximum economy and design simplicity.
- Cross-tees with override-ends resist twisting and give professionally finished look with no exposed steel edges.
- Patented QUICK-RELEASE[™] clip design: demountable without tools.
- Compatible with Square, SLT, and Concealed ceiling tile edges.
- Audible Click means you know when tees are connected.
- Exceeds load compliance specifications as per ASTM C 635.
- Available in metric and imperial sizes.

APPLICATIONS

• Interior general-use areas

SQUARE EDGE - SQ SHADOWLINE TAPERED - SLT



CONCEALED EDGE (BESK, S-BESK, D-BESK)

USG ME DONN® BRAND DXH® 38 T24 SUSPENSION SYSTEM



Description	Item Re Metric	eference Imperial	Profile Height	Body Thickness	Component Length
Main Runner	801DX3600H38	801DX3660H38	38MM	0.30MM	3600/3660MM
Long Cross Tee	803DX1200H38	803DX1220H38	38MM	0.30MM	1200/1220MM
Short Cross Tee	804DX600H38	804DX610H38	38MM	0.30MM	600/610MM
Wall Angle	802MT3600		22MM	0.50MM	3600MM
Wall Angle Shadowline	802MS3600 - 802MS164L		19/9MM - 20/20MM	0.50MM	3600MM
U-Trim	UT123525 - UT1248	25 - UT125325	25.4/12.7MM	0.50MM	3000MM





DXH 38 - T24 - Minimum Load - Carrying Capabilities of Main Runners					
Hanger distance (mm)	Applied Load (N)	Equivalent Uniform Load (N/M)	Allowable Midspan Deflection (mm)	Deflection Limit	
900	66.43	217.8	0.339	L/360	
1200	37.36	122.5	0.339	L/360	
1500	29.89	98.0	0.339	L/360	

* The load per m² must be distributed uniformly (no point loads) over the ceiling area. After loading, the deflection of any grid component will remain within the maximum deflection per span.

Please consult USG ME for layouts, load or hanger distance.









USG DONN[®] BRAND AX[™]/AXCE[™] SUSPENSION SYSTEM (ALUMINIUM)

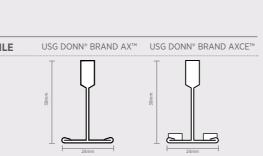


FEATURES AND BENEFITS

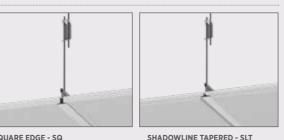
- Meets 2018 Guidelines For Healthcare Facilities.
- Noncorrosive aluminium 24mm exposed grid system with stainless steel clip, ideal for high-humidity or wet-cleaned areas.
- Capable of withstanding cleaning and/or disinfecting chemicals as tested in accordance with ASTM D5402.
- Tested for environmental conditions in accordance with ASTM C635.
- Aluminum components can be used in nonmagnetic environments and meet USDA/FSIS requirements.
- Cross-tee override-ends resist twisting and give a professionally finished look.
- Proprietary stainless steel Quick-Release[™] clip.
- Up to 90% recycled content.
- Factory applied, white closed cell foam gasket.

APPLICATIONS

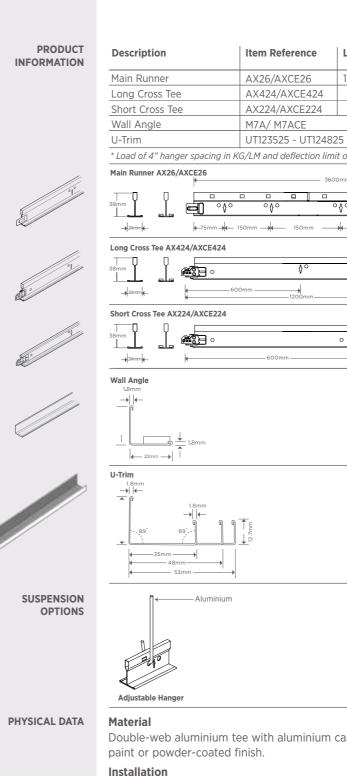
- Healthcare facilities, restricted and semi-restricted areas
- MRI rooms
- Magnetic-free zones
- High-humidity areas
- Food processing areas
- Certified to meet ISO 14644-1 Class 5 (Fed. Standard 209E Class 100)



EDGE DETAIL



SQUARE EDGE - SQ



- Limitations
- sun or weather.
- prior to panel installation.
- The standard gasket is not recommended for installations with metal panels.
- Brand DXACE[™] suspension system through special order.

ASTM Load Compliance

Classified as Light, Intermediate or Heavy Duty when tested in accordance with ASTM C635.

260

4









Double-web aluminium tee with aluminium cap and stainless steel Quick-Release™ clip. Baked-on polyester

Install according to ASTM C636, ASTM E580 and USG requirements.

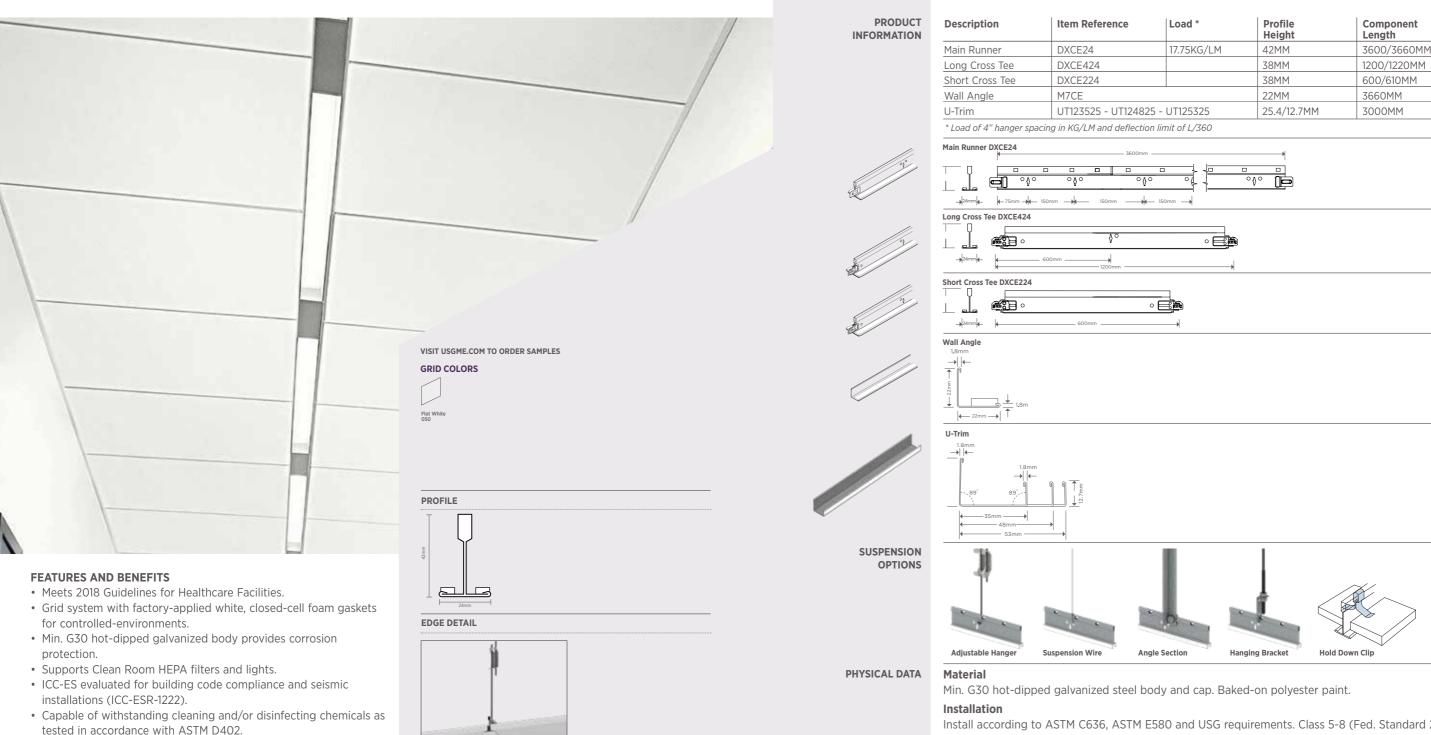
• Non-fire-rated applications only. Finish is not UV-resistant; should not be installed with direct exposure to

• Indirect exposure to severe environmental conditions may shorten the lifespan of the product. • The gasket face applied to USG Donn[®] Brand AXCE[™] contains a protective strip that must be removed

• If metal panels are desired, a special gasket suitable for metal panels may be applied to the USG Donn®

USG DONN® BRAND CE® SUSPENSION SYSTEM

USG DONN® BRAND CE® SUSPENSION SYSTEM



APPLICATIONS

- Clean Rooms
- Hospitals
- Food processing areas
- Healthcare facilities, restricted and semi-restricted areas
- Certified to meet ISO 14644-1 Class 5-8 (Fed. Standard 209E Class 100-100,000)

SQUARE EDGE - SQ

Install according to ASTM C636, ASTM E580 and USG requirements. Class 5-8 (Fed. Standard 209E Class 100-100,000) installations require hold-down clips. Install a L15 hold-down clip within 76mm of each panel corner. For a 610mm x 1220mm system install an additional L15 hold-down clip centered on the 1220mm side. Border panels shall have a C-8 hold-down clip within 76mm of each panel corner. For a 610mm x 1220mm system install an additional C-8 hold-down clip centered on the 1220mm side. Alternative assemblies and installation methods may be utilized when approved by the authority having jurisdiction.

Limitations

- Interior applications only.

- Brand CE[™] Acoustical Suspension System through special order.

ASTM Load Compliance

Classified as Light, Intermediate or Heavy Duty when tested in accordance with ASTM C635.

ad *	Profile Height	Component Length	
.75KG/LM	42MM	3600/3660MM	
	38MM	1200/1220MM	
	38MM	600/610MM	
	22MM	3660MM	
125325	25.4/12.7MM	3000MM	
of 1 /360			

• The gasket face contains a protective strip that must be removed prior to panel installation.

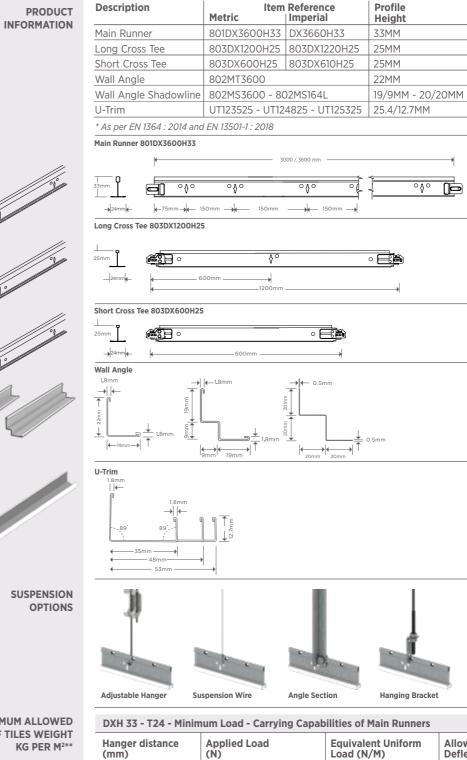
• The standard gasket is not recommended for installations with metal panels.

• If metal panels are desired, a special gasket suitable for metal panels may be applied to the USG Donn®

USG ME DONN® BRAND DX®/DXH® 33 T24 SUSPENSION SYSTEM

USG ME DONN[®] BRAND DX[®]/DXH[®] 33 T24 SUSPENSION SYSTEM





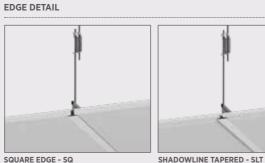
GRID COLORS PROFILE

FEATURES AND BENEFITS

- DONN* Brand DX*/DXH* 33 T24 features a body and cap made of G30 hot-dip galvanized steel as per EN 10346/ ASTM A653 with pre-painted 24mm width capping to ensure that the cap remains clean and rust-free.
- Four-step coating process that outperforms in paint adhesion and corrosion resistance, as proven by industry-standard salt spray tests conducted by an Independent laboratory.
- Safe, fast and simple to install & easily accessible.
- Maximum economy and design simplicity.
- Cross-tees with override-ends resist twisting and give professionally finished look with no exposed steel edges.
- Patented QUICK-RELEASE[™] clip design: demountable without tools.
- Compatible with Square and SLT ceiling tiles edges.
- Audible Click means you know when tees are connected.
- Exceeds load compliance specifications as per ASTM C 635.
- Available in metric and imperial sizes.

APPLICATIONS

- Interior general-use areas
- Logix[™] Integrated Ceiling Systems



SQUARE EDGE - SQ

-

VISIT USGME.COM TO ORDER SAMPLES

MAXIMUM ALLOWED

OF TILES WEIGHT KG PER M^{2**}

(mm) 45.90 900 25.82 1200

1500

* The load per m² must be distributed uniformly (no point loads) over the ceiling area. After loading, the deflection of any grid component will remain within the maximum deflection per span.

Please consult USG ME for layouts, load or hanger distance.

20.65

e	Profile Height	Body Thickness	Component Length	Reaction To Fire*
-133	33MM	0.30MM	3600/3660MM	Class A
20H25	25MM	0.30MM	1200/1220MM	Class A
0H25	25MM	0.30MM	600/610MM	Class A
	22MM	0.50MM	3600MM	Class A
	19/9MM - 20/20MM	0.50MM	3600MM	Class A
125325	25.4/12.7MM	0.50MM	3000MM	Class A

ities of Main Runners					
Equivalent Uniform Load (N/M)	Allowable Midspan Deflection (mm)	Deflection Limit			
50.5	0.339	L/360			
34.7	0.339	L/360			
67.7	0.339	L/360			

USG ME BRAND QUADRA T24 SAFE CEILING CARRIER





• USG ME Brand QUADRA T24 Safe Ceiling Carrier features a body

and cap made of G30 hot-dip galvanized steel as per EN 10346/

ASTM A653 with pre-painted 24mm width capping to ensure

• Four-step coating process that outperforms in paint adhesion and corrosion resistance, as proven by industry-standard salt spray tests conducted by an Independent laboratory. • Safe, fast and simple to install & easily accessible.

that the cap remains clean and rust-free.

• Maximum economy and design simplicity.

• Available in metric and imperial sizes.

• Compatible with Square, SLT ceiling tile edges.

• Cross-tees with override-ends resist twisting and give

professionally finished look with no exposed steel edges.

• Exceeds load compliance specifications as per ASTM C 635. • Tees are stitched on the web for additional load bearing

FEATURES AND BENEFITS

capacity.

APPLICATIONS

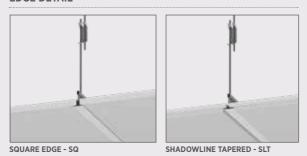
• Interior general-use areas

GRID COLORS


Flat White 9010











DA GOADRA 124 Finimum Eodu Currying cupabilities of Ham Rumers					
Hanger distance (mm)	Applied Load (N)	Equivalent Uniform Load (N/M)	Allowable Midspan Deflection (mm)	Deflection Limit	
900	61.71	202.3	0.339	L/360	
1200	34.71	113.8	0.339	L/360	
1500	27.77	91.0	0.339	L/360	

will remain within the maximum deflection per span.

Please consult USG ME for layouts, load or hanger distance.

• •
S
_
-
U
<u> </u>
. 11
~
$\mathbf{\mathbf{u}}$
U
-
\mathbf{c}
2
I
~
n)
0
G R
J
~
-
9

rence nperial	Profile Height	Body Thickness	Component Length
3660H38	38MM	0.28MM	3600/3660MM
1220H25	24.5MM	0.28MM	1200/1220MM
610H25	24.5MM	0.28MM	600/610MM
	22MM	0.4MM	3600MM
64L	19/9MM - 20/20MM	0.4MM	3600MM
- UT125325	25.4/12.7MM	0.4MM	3000MM

pabilities of	Main	Runners
---------------	------	---------

* The load per m² must be distributed uniformly (no point loads) over the ceiling area. After loading, the deflection of any grid component

ROD HANGER & ADJUSTABLE BUTTERFLY CLIP

Rod Hanger Butterfly Clip Drywall ceiling Exposed ceiling grid Adjustable rod hanger system consists of top and bottom rod hangers with butterfly adjustment clip. The system is used to hang the suspension systems for the exposed ceiling grid and Drywall ceiling. **Rod Hangers:** • Made from Galvanized Carbon Steel Wire • Zinc Coating by Hot-Dip Process

- Wire Diameter 2.67, 3.5 and 3.75 mm
- Dynamic Load 250 N
- Length 250 mm to 3000 mm
- Adjustable Butterfly Clip:
- Stainless steel SUS 304H 0.5 mm (Gauge 25) thick Spring Steel
- Size: 18 mm x 30 mm x 55 mm
- Holes Diameter: 4 mm

MECHANICAI PROPERTIE

DESCRIPTION

MATERIALS

	Rod Hangers Diameter (mm)	Section Area (mm²)	Yield Strength (N/mm ²)	Steel Mechanical Properties Tensile Strength (N/mm ²)	Elongation (%)	Coating Weight (gms/m²)
-	2.67	5.599	275-300	410.0	21.0	125.0
	3.50	9.621	275-300	414.0	21.0	125.0
	3.75	11.044	275-300	436.0	21.0	125.0

NUMBER OF HANGERS PER 100 M²

PACKAGING

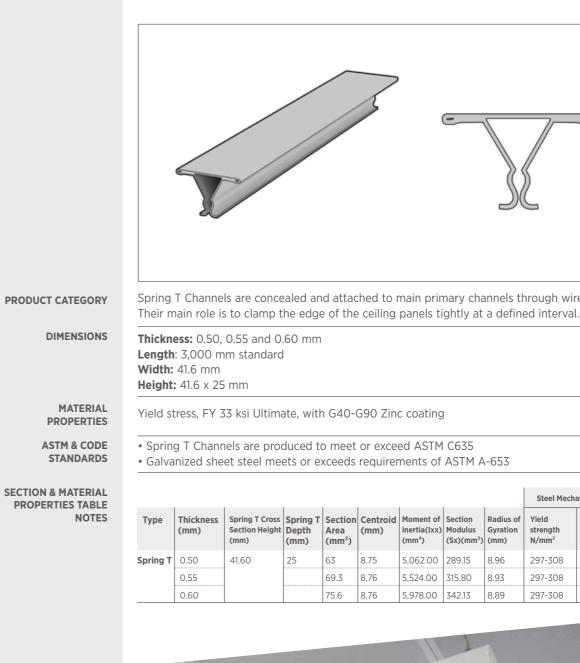
• Space at 1200 x 600mm 140 Sets for 100m ² exposed ceiling grid.
Top and Bottom Hanger 100 Pcs./ Bundle.Adjustable Butterfly Clip 500 Pcs./Box.

• Space at 1200 x 1200mm 70 Sets for 100m² exposed ceiling grid.

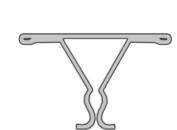
STORAGE

• Keep away from water, dust, and fire. • Protect from corrosive chemicals.

SPRING T FOR METAL CEILING PANELS







Spring T Channels are concealed and attached to main primary channels through wire connecting clips.

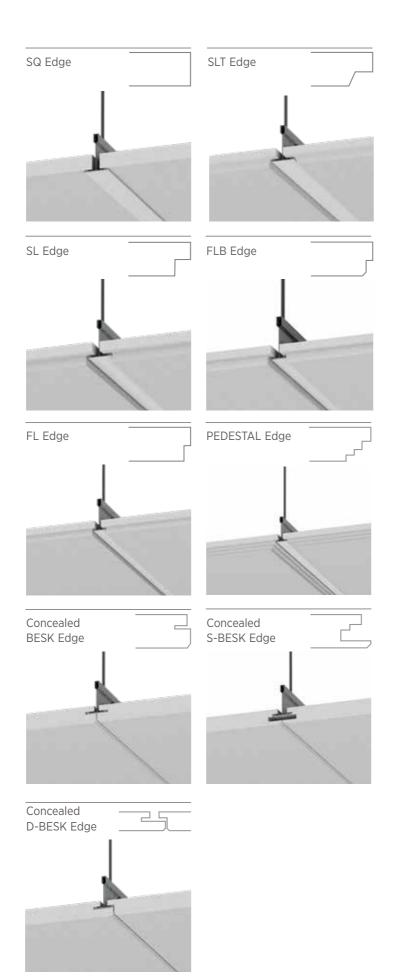
			Steel Mecha	anical Properties	5	
entroid nm)	Moment of inertia(Ixx) (mm⁴)		Radius of Gyration (mm)	Yield strength N/mm²	Tensile strength N/mm ²	Elongation (%)
75	5,062.00	289.15	8.96	297-308	366-372	29-30
76	5,524.00	315.80	8.93	297-308	366-372	30-31
76	5,978.00	342.13	8.89	297-308	366-372	30-31

269

GREAT DESIGNS FOR ALL APPLICATIONS



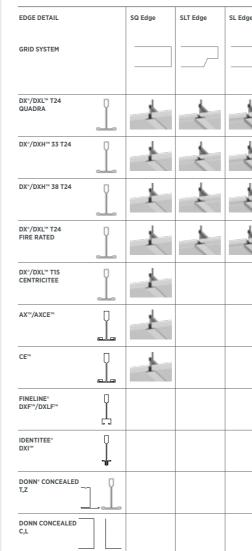
EDGE DETAILS



ACOUSTICAL CEILING TILE EDGE DETAILS

DONN[®] and Quadra are the most widely specified grids in Middle East. They include a wide range of profiles and colors and are fully compatible with all USG ME ceiling tiles as well as most third party brands. Precision design and quality manufacturing ensure both structural and aesthetic integrity in all ceiling designs.

USG ME offers the following suspension system and edge detail options. Select a suspension system and match it with a corresponding panel edge detail, or vice versa, to assure proper system fit and assembly.



ge	FLB Edge	FL Edge	Pedestal	Concealed BESK Edge	Concealed S-BESK Edge	Concealed D-BESK Edge
al la						
a l						
-				A.	A	1
-						
	-	-	A.			
	-	A.				
	-	A				
	1	ł				
					×	1

INSTALLING DONN® BRAND ACOUSTICAL SUSPENSION SYSTEM

The original and most widely used acoustical suspension system.

CONFIDENCE WITH A CLICK

CHOOSING THE BEST CEILING FOR YOUR PROJECT CAN MAKE ALL THE DIFFERENCE. For over 50 years, USG ME Donn[®] Brand has led the industry with innovations that make suspension systems easier, faster, and more reliable to install.


With an unparalleled variety of choices, no matter what your ceiling needs, we have you covered.

1. PRODUCTIVITY	Tight, reliable connections with low insertion force are the hallmark of USG ME Donn [®] Brand Acoustical Suspension Systems. The main tee and cross tee clips are removable without tools— making layout changes quicker—and The Donn Click [™] audible cross tee sound lets you know when the tee is engaged. Precise dimensional tolerances prevent the modules from distorting and help keep the system square. All of this adds up to easier and faster installation.
2. FULL PRODUCT PORTFOLIO	USG Middle East offers a full line of ceilings suspension system styles and functionality. With nine different profiles to choose from, USG ME has the look design professionals want. USG Donn [®] is the global most recognized ceilings suspension system. USG ME Logix [™] systems are-designed for layouts that integrate modern, linear lighting designs.
3. CODE COMPLIANCE	All USG ME Donn [®] Brand Acoustical Suspension Systems have been thoroughly tested and comply with all industrial related international standards and Saudi building code jurisdictions, including seismic category C, and D-F. our Donn [®] Brand Acoustical Suspension Systems are exceeds load compliance specifications as per ASTM C 635.
4. CUSTOM OPTIONS	USG offers suspension systems in different colors, including widen finish. USG ME also has the ability to create suspension system components for custom installations with nonstandard module sizes.

INSTALLING DONN® BRAND ACOUSTICAL SUSPENSION SYSTEM, LAY-IN


LAY-IN

The appearance of a suspended acoustical ceiling is dependent both on the materials used and on the quality of the installation. USG ME manufactures components to meet ASTM C635 assuring that the material, structural and guality standards are as prescribed. Install according to ASTM C636, ASTM E580 and USG requirements, assuring proper level and secure attachment as prescribed. Good construction conditions are very important when successfully installing a suspended ceiling. It is recommended that the temperature and humidity range be 14 - 25°C and max. 75% relative humidity. Store materials in a protected area, store tiles on the job at least 3 days prior to installation.





Use a laser beam to measure and plan the ceiling layout in advance so that the tiles adjacent to the walls are not less than 300mm width




Mark with laser the hanger spacing at 1200 mm o.c.



(Adjustable hanger)



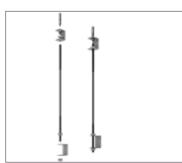
using screws at 450 mm o.c



Fix hangers at 1200 mm o.c in a gradient scheme above the lines of wall angle




Use the specified hanging system (Primary Channel hanger)



Use the specified hanging system (Threaded rod)

LAY-IN





Fix the main tee at 1200 mm spacing and lay it on the wall angle.


Insert the long cross tee to main tee in place for 600x600 module



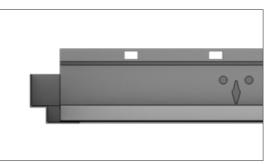
Insert the long cross tee to main tee in place for 600x600 module (Angle View)



Insert the short cross tee to long tee in place



DONN[®] brand audible click



Lay-In-Wall Section Detail




INSTALLING DONN® BRAND ACOUSTICAL SUSPENSION SYSTEM, CLIP-IN


CLIP-IN

The appearance of a suspended acoustical ceiling is dependent both on the materials used and on the quality of the installation. USG ME manufactures components to meet ASTM C636, 2006 IBC (2007 CBC), CISCA Ceiling Systems Handbook, (UL Design) and any applicable code requirement, assuring that the material, structural and quality standards are as prescribed. Install according to ASTM C636, ASTM E580 and USG requirements, assuring proper level and secure attachment as prescribed. Good construction conditions are very important when successfully installing a suspended ceiling. It is recommended that the temperature and humidity range be 14 - 25°C and max. 75% relative humidity. Store materials in a protected area, store tiles on the job at least 3 days prior to installation.





Use a laser beam to measure and plan the ceiling installation process where the min distance of Spring tee shall be 300 mm and shall not exceed 450 mm from wall



Mark with laser the hanger spacing at 1200 mm o.c.



(Adjustable hanger)



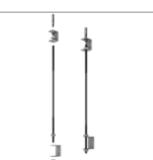
Install wall angles around the perimeter at marked locations using screws at 450 mm o.c



Fix hangers at 1200 mm o.c in a gradient scheme above the lines of primary channels



Use the specified hanging system (Primary Channel hanger)



Use the specified hanging system (Threaded rod)

DONN® SUSPENSION SYSTEM LOADINGS

CLIP-IN

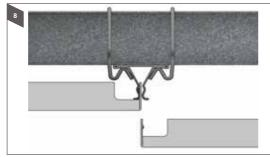


Fix the primary channel at 1200 mm spacing



Hang the wire connecting clip WCC to the primary channel





Connect the spring tee to the primary channel at 600 spacing Insert the clip in panel to the exposed spring tee using wire connecting clip WCC



Spring Tee



Primary Channel



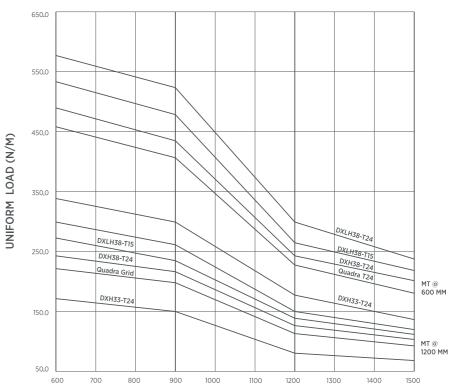
Important Tips:

- Ensure that the ceiling grid is level and straight throughout the installation process.
- · Always use safety gear such as gloves and eye protection when handling the metal ceiling components.
- Cut the metal ceiling panels with the appropriate tools to ensure clean cuts and prevent damage to the panels.
- Do not apply excessive force when inserting the clip in the panel as this may cause damage to the ceiling components.

Use of Maximum Allowable Gross Ceiling Weight Charts:

- (refer USG ME Representative for details).

MAIN TEE



DONN [®] DX Main Tee	Point Load KG hanger spacing - 600mm OC	
DX3600H38	15.65	7.9
DX3600H33	10.35	5.5

Point loads are loads that transfer to a Tee at a single point (or several points) over a very small area. The weakest point is assumed to be mid span. The maximum allowable point load is the lesser of either main or cross Tee values.

CROSS TEE

DONN [®] DX	Cross Tee Spacin	ng
Cross Tee Type	600mm	120
DX600H25	40	20
DX1200H38	80	40
DX1200H25	40	20

Notes:

- arrangements.
- should be used as for 1200x1200mm module.
- carrying limits.

• Determine the maximum allowable ceiling weight for the chosen Main Tee and hanger spacing from Graph. • Determine the maximum allowable ceiling weight for the chosen Cross Tee spacing from table.

- The maximum allowable gross weight is the lower of the values from step 1 and 2.
- Note that any heavy lighting or other mechanical fixtures should be independently supported.
- · Seismic considerations for in-plane loads may take precedence in determining the required section

HANGER SPACINGS (MM)

Minimum load carrying capabilities of main runners spaced at 1200mm and 600mm On Center.

oint Load KG hanger pacing - 1200mm OC

00mm

• Values are based on simple span tests in accordance with recognized International Standard ASTM C635. Higher values can often be attained by allowing for the effect of continuous spans, the actual increase being subject to span

• For cross-nogged configurations e.g.: where a 1200x600 mm panel runs parallel with the main tee, the spacing values

• Main tees are based on a 1200mm span, creating a 600x600mm configuration does not significantly increase load

DONN[®] SUSPENSION SYSTEM SEISMIC **SOLUTIONS**

Categories D, E, and F Category C as per IBC

Since 1957 DONN® brand suspension systems have set the standard, using the strongest gauge steel to produce the tightest systems available with the greatest lateral and torsional stiffness. Building on this commitment to quality, USG teamed with the University at Buffalo (SUNY), the Department of Civil, Structural and Environmental Engineering – Structural Engineering and Earthquake Simulation Laboratory (SEESL) and the Earthquake Engineering Research Center (EERC) University of California, Berkeley to conduct full-scale seismic testing to evaluate and gualify the seismic performance of these systems. This testing proved that DONN[®] suspension systems provide a superior code-compliant solution to meeting International Building Code (IBC) requirements, including installations in Categories D, E and F, and Category C. USG is the only manufacturer to team with two separate earthquake engineering laboratories to qualify the performance of our systems.

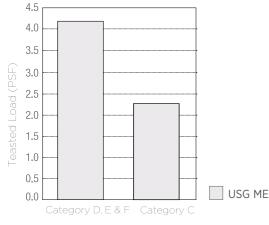
When seismic requirements are a critical design issue, architects, contractors and building officials can rely on DONN[®] suspension systems to:

- Meet or exceed all national code requirements with 22mm wall molding.
- Fulfill requirements for IBC seismic design categories C, D, E, and F.
- Provide evidence of compliance (and greatly exceed) ICC Evaluation Service, Inc. (ICC-ES) AC156 and AC368 requirements.
- Offer an aesthetically attractive option to traditional 5mm angle molding.
- Provide approved solutions certified with the maximum m². weights accommodating complete ceilings systems.
- Offer compliant systems tested and verified by two separate earthquake engineering laboratories.
- Offer a seismic clip laboratory-tested to greatly exceed all structural requirements including tension, compression & tee fallout.

SEISMIC **QUALIFICATION /** SPECIFICATIONS

Seismic testing typically focuses primarily on the suspension system itself. Any ceiling panel can be installed in the test assembly regardless of how little it weighs, and components such as light fixtures and air handling equipment are usually excluded. In practical application, however, the suspension system must support and carry the weight of a fully functional ceiling system, including ceiling panels that can weigh as much as 1kg m²./sg. Therefore, USG tested suspension systems with weights commensurate with those found in real-world installations, including light fixtures and air handling equipment, using a wide variety of the ceiling panels that USG ME offers. Full-scale testing performed at the University at Buffalo (SUNY) the department of Civil, Structural and Environmental Engineering – Structural Engineering and Earthquake Simulation Laboratory (SEESL) and the Earthquake Engineering Research Center (EERC) University of California, Berkelev certifies that USG ME IBC-compliant assemblies are able to accommodate loads commensurate with those found in real-world installations.





Seismic Design Category

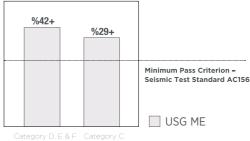
DONN® SUSPENSION SYSTEM SEISMIC SOLUTIONS

The USG figures presented are based on full-scale testing and evaluation performed at the University at Buffalo (SUNY) the department of Civil, Structural and Environmental Engineering – Structural Engineering and Earthquake Simulation Laboratory (SEESL) and the Earthquake Engineering Research Center (EERC) University of California. Berkeley, Comparative data obtained from public sources includes ICC-ES Reports. product literature and Web sites.

TESTING

A complete range of USG ceiling systems was subjected to various levels of earthquake acceleration levels for the purpose of seismic qualification. The experimental studies were performed in the University at Buffalo (SUNY) the department of Civil, Structural and Environmental Engineering • Structural Engineering and Earthquake Simulation Laboratory (SEESL) and the Earthquake Engineering Research Center (EERC) University of California, Berkeley using an earthquake simulator. System performance was certified to tolerate forces in seismic Categories D, E and F that exceeded the minimum pass criterion of AC156 and AC368 by 42%.

USG ME Exceeds AC156 Test Criteria



Seismic Design Category

Testing per ICC Evaluation Service, Inc. (ICC-ES) AC156 and AC368:

System Design	Seismic Design Category	Maximum Ceiling System Weight Tested	Allowed Suspension System Load Carrying Capacity	Test Result
System DXL-H	D,E,F	12.2 kg/m ²	Heavy Duty	Passed
System DXL-I-C	С	11 kg/m ²	Intermediate Duty	Passed

With these certified IBC-compliant assemblies, USG ME is the only manufacturer to offer: • A seismic system that exceeds the minimum pass criterion of AC156 and AC368 by more than 42%. Seismic-system weights commensurate with typical ceiling systems.

- tension, compression and tee fallout.

CODE APPROVAL

Testing and evaluation performed at the University at Buffalo (SUNY), the Department of Civil, Structural and Environmental Engineering – Structural Engineering and Earthquake Simulation Laboratory (SEESL) and the Earthquake Engineering Research Center (EERC) University of California, Berkeley qualify the performance of these systems according to the AC156 - Seismic Qualification Specification, and AC368 - Acceptance Criteria for Suspended Ceiling Framing Systems. Several alternative materials, designs and methods of construction were evaluated and tested. Results of this investigation indicate that these tested alternative designs are at least the equivalent of that prescribed in the code for quality, strength, effectiveness, fire resistance, durability and safety. The data and test results presented provide technical evidence on which a code official can base approval. Construction details for these systems are shown on the following pages.

A seismic clip laboratory-tested to greatly exceed all structural and seismic requirements including

· Compliant systems tested and verified by two separate earthquake engineering laboratories.

DONN® SUSPENSION SYSTEM SEISMIC SOLUTIONS

DONN® SUSPENSION SYSTEM SEISMIC SOLUTIONS Categories D, E, and F Category C as per IBC

SEISMIC TEST
RESULTS

System Design	System DXL-H	System DXL-I-C
Seismic Category	D, E, F	D, E, F
Suspension System	DONN [®] double-web, galvanized steel meeting or hot-dipped exceeding ASTM C635	DONN [®] double-web, hot-dipped galvanized steel meeting or exceeding ASTM C635
Duty rating	Heavy Duty	Heavy Duty
Wall molding	22mm	22mm
Seismic Clip	ACM7	ACM7
Shake Table	Six degrees of freedom	Six degrees of freedom
Test Protocol	Simulated earthquake	Simulated earthquake
Qualification	AC156 and AC368	AC156 and AC368
Result	Passed	Passed
Minimum Acceleration Requirement	Exceeds by 42%	Exceeds by 42%
Two Adjacent Floating Sides – With Gap	Fastener attachment to tee through slot optional), no fastener through wall molding	Fastener attachment to tee through slot optional), no fastener through wall molding
Two Adjacent Fixed Sides – Tight, No Gap	Fastener attachment to tee (optional), one fastener through wall molding (optional)	Fastener attachment to tee (optional), one fastener through wall molding (optional)
Perimeter Wires	Yes	Yes
Stabilizer Bars	No	No
System Weight	12.2kg/m ²	12.2kg/m ²
		I

Convenience holes located in the tee bulb may be used for any and all hanger wires. Load tests performed on 12-gauge hanger wires through convenience holes found the failure to be in excess of 180kg. This far exceeds the required 90kg. The performance of DONN® seismic systems is based on the specific combination of superior components, and design and installation methods shown. Components from other manufacturers were not evaluated, and their use or any mixed use is not recommended.

SYSTEMS SUMMARY

	Category D,E,F Alternate Seismi
	DXL-H
	Heavy Duty D)
Suspension System Duty Rating	Heavy
Wall Molding	22mm
Seismic Clip	ACM7
Two Adjacent Floating Sides – With Gap	ACM7 seismic through slot (c wall molding
Two Adjacent Fixed Sides – Tight, No Gap0	ACM7 seismic (optional), and (optional)
Perimeter Hanger Wires	Yes
Stabilizer Bars	None
	Category C

	Category C Alternate Seismic
	DXL-I-C
	intermediate D
Suspension System Duty Rating	Heavy
Wall Molding	22mm
Seismic Clip	ACM7
Two Adjacent Floating Sides - With Gap	ACM7 seismic o through slot (op wall molding
Two Adjacent Fixed Sides – Tight, No Gap0	ACM7 seismic c (optional), and (optional)
Perimeter Hanger Wires	Yes
Stabilizer Bars	None

Convenience holes located in the tee bulb may be used for any and all hanger wires. Load tests performed on 12-gauge hanger wires through convenience holes found the failure to be in excess of 180kg. This far exceeds the required 90kg. The performance of DONN[®] seismic systems is based on the specific combination of superior components, and design and installation methods shown. Components from other manufacturers were not evaluated, and their use or any mixed use is not recommended.

c Application	Standard Seismic Application
XL-H System 22mm Molding	Heavy Duty System 5mm Molding
	Неаvy
	5mm
	None
clip with fastener attachment to tee optional), and no fastener through	No attachment of tee to molding
clip with fastener attachment to tee d one fastener through wall molding	Pop-rivet attachment of tee to molding
	Yes
	Yes
	Standard Seismic Application
c Application	Standard Seismic Application
c Application	Standard Seismic Application
c Application Duty System 22mm Molding	Standard Seismic Application Intermediate Duty System 22mm Molding, Stabilizer Bars
	Intermediate Duty System 22mm
	Intermediate Duty System 22mm Molding, Stabilizer Bars
	Intermediate Duty System 22mm Molding, Stabilizer Bars Heavy
	Intermediate Duty System 22mm Molding, Stabilizer Bars Heavy 5mm
Duty System 22mm Molding	Intermediate Duty System 22mm Molding, Stabilizer Bars Heavy 5mm None (unless utilized in lieu of stabilizer bar)
Duty System 22mm Molding Duty System 22mm Molding Clip with fastener attachment to tee optional), and no fastener through Clip with fastener attachment to tee	Intermediate Duty System 22mm Molding, Stabilizer Bars Heavy 5mm None (unless utilized in lieu of stabilizer bar) No attachment of tee to molding

DONN® SUSPENSION SYSTEM SEISMIC SOLUTIONS

ACM7 CLIP,

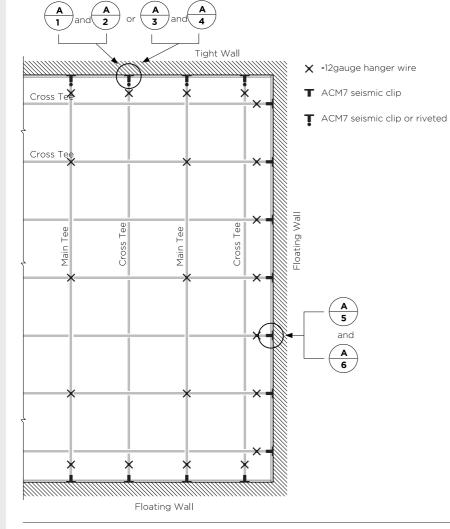
TIGHT WALL

DONN® SUSPENSION SYSTEM SEISMIC SOLUTIONS Categories D, E, and F Category C as per IBC

SYSTEM SUMMARY

Suspension System Duty Rating	Heavy
Wall Molding	22mm
Seismic Clip	ACM7
Two Adjacent Floating Sides - With Gap	3/49 gap; ACM7 seismic clip with fastener attachment to tee through slot (optional), and no fastener through wall molding.
Two Adjacent Fixed Sides – Tight, No Gap	Tight, no gap; ACM7 seismic clip with fastener attachment to tee (optional), and one fastener through wall molding (optional)
Perimeter Hanger Wires	Yes
Stabilizer Bars	None

CONSTRUCTION DETAILS

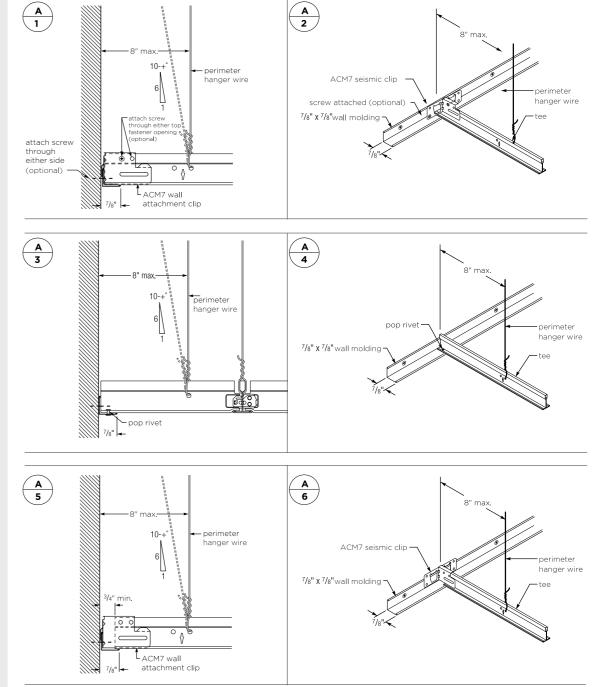


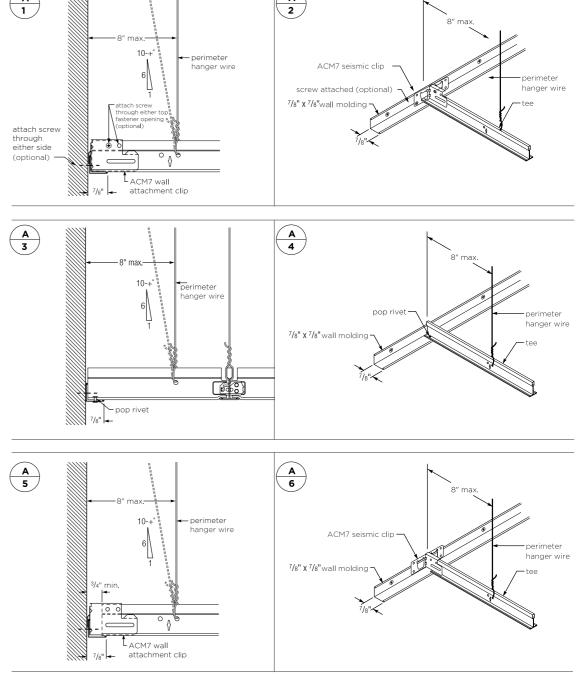
All main DONN[®] suspension systems – DX/DXL, Fineline DXF, Fineline 1/8 DXFF, Centricitee DXT/DXLT, CE, DXW, DXLA, and ZXLA – include the Code compliment and heavy-duty main tees for Seismic Design Categories D, E, and F.

For ceiling areas exceeding (232 m²), a seismic separation joint may be required. See SC2496 for information on seismic separation joints.

The performance of DONN[®] seismic systems is based on the specific combination of superior components, and design and installation methods shown. Components from other manufacturers were not evaluated, and their use or any mixed use is not recommended.

Convenience holes located in the tee bulb may be used for any and all hanger wires.







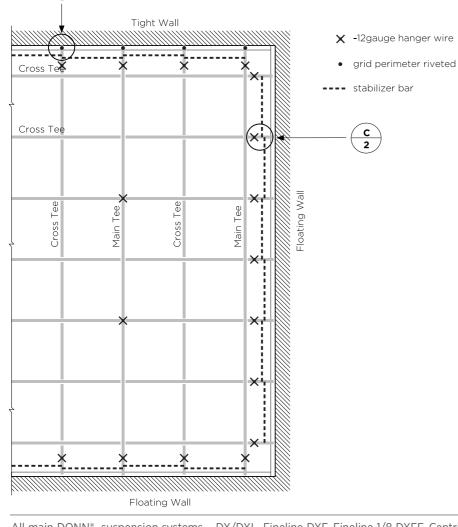
DONN® SUSPENSION SYSTEM SEISMIC SOLUTIONS

DONN® SUSPENSION SYSTEM SEISMIC SOLUTIONS Categories D, E, and F Category C as per IBC

SYSTEM SUMMARY

Suspension System Duty Rating	Неаvy
Wall Molding	5mm
Seismic Clip	ACM7
Two Adjacent Floating Sides – With Gap	None (unless utilized in lieu of stabilizer bars)
Two Adjacent Fixed Sides – Tight, No Gap	19mm gap; no attachment of tee to molding
Perimeter Hanger Wires	Yes
Stabilizer Bars	Yes

CONSTRUCTION DETAILS <u>c</u>

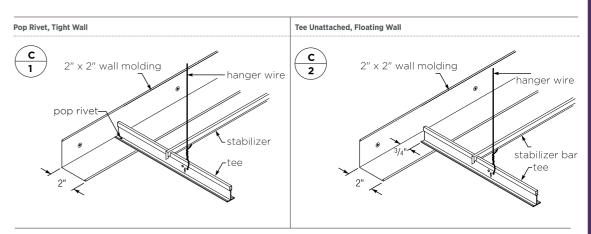


All main DONN[®] suspension systems – DX/DXL, Fineline DXF, Fineline 1/8 DXFF, Centricitee DXT/DXLT, CE, DXW, DXLA, and ZXLA - include the Code compliment heavy-duty main tees for Seismic Design Categories D, E, and F.

For ceiling areas exceeding 232 m², a seismic separation joint may be required. See SC2496 for information on seismic separation joints.

The performance of DONN[®] seismic systems is based on the specific combination of superior components, and design and installation methods shown. Components from other manufacturers were not evaluated, and their use or any mixed use is not recommended.

Convenience holes located in the tee bulb may be used for any and all hanger wires.

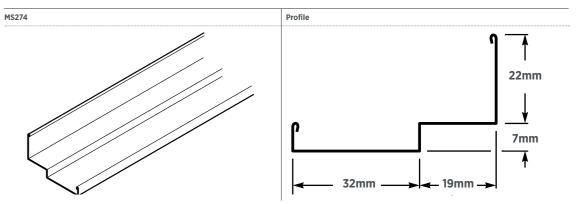


5MM SEISMIC SHADOW MOLDING

ACM7 CLIP,

TIGHT WALL

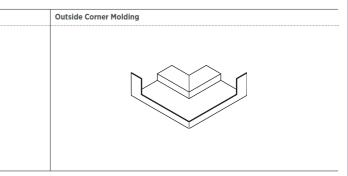
With a 19mm reveal located by the wall to disguise its width, 5mm shadow molding provides an aesthetically pleasing option to traditional 5mm seismic molding. Designed for use with 24mm exposed DONN® DX/DXL suspension systems, this seismic shadow molding meets or exceeds all national code requirements and fulfills requirements for Seismic Design Categories D, E, and F.



Preformed corners are available, eliminating the need to miter this molding.

Inside Corner Molding

For more information about the MS274 5mm seismic shadow molding, see Seismic Mold data sheet (AC3184) or Ceiling Systems catalogue (SC2000).



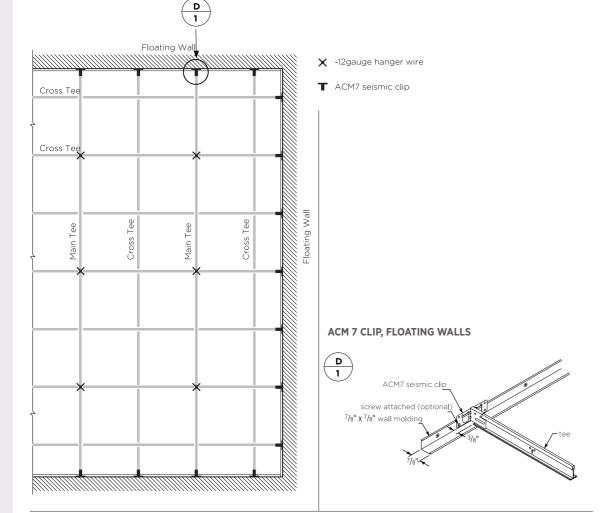
CATEGORY C ALTERNATE SEISMIC APPLICATION

Intermediate Duty DXL-I-C System 22mm Molding

SYSTEM SUMMARY

Suspension System Duty Rating	Intermediate
Wall Molding	22mm
Seismic Clip	ACM7
Two Adjacent Floating Sides – With Gap	ACM7 seismic clip with fastener attachment to tee through slot (optional), and one fastener through wall molding (optional).
Two Adjacent Fixed Sides – Tight, No Gap	Tight, no gap; pop-rivet attachment of tee to molding
Perimeter Hanger Wires	None
Stabilizer Bars	None

CONSTRUCTION DETAILS



All main DONN[®] suspension systems - DX/DXL, Fineline DXF, Fineline 1/8 DXFF, Centricitee DXT/DXLT, CE, DXW, DXLA, and ZXLA - include the Code compliment intermediate-duty main tees for Seismic Design Categories A, B and C.

The performance of DONN[®] seismic systems is based on the specific combination of superior components, and design and installation methods shown. Components from other manufacturers were not evaluated, and their use or any mixed use is not recommended.

Convenience holes located in the tee bulb may be used for any and all hanger wires. Alternate Seismic Application

CATEGORY C STANDARD SEISMIC APPLICATION

Intermediate Duty System 22mm Molding, Stabilizer Bars

Suspension System Duty Rating Wall Molding Seismic Clip **Floating Sides** Perimeter Hanger Wires

Stabilizer Bars

SYSTEM

SUMMARY

CONSTRUCTION DETAILS

		ing Wall	
Cross Tee			
Cross Tee		×	
	0		
Main Tee	Cross Tee	Main Tee	Croce Tee
×		×	
×		×	
	<u></u>		

Floating Wall

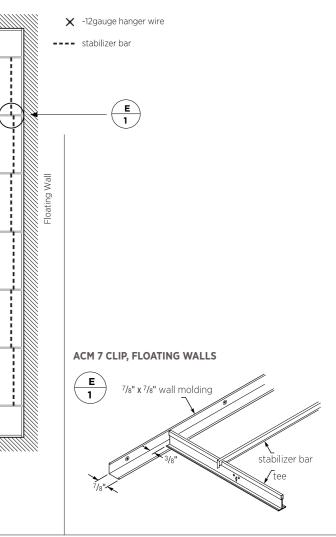
All main DONN[®] suspension systems - DX/DXL, Fineline DXF, Fineline 1/8 DXFF, Centricitee DXT/DXLT, CE, DXW, DXLA, and ZXLA - include the Code compliment intermediate-duty main tees for Seismic Design Categories A, B and C.

The performance of DONN[®] seismic systems is based on the specific combination of superior components, and design and installation methods shown. Components from other manufacturers were not evaluated, and their use or any mixed use is not recommended.

Convenience holes located in the tee bulb may be used for any and all hanger wires. Standard Seismic Application

SUSPENDED CEILING GRID

Intermediate
22mm
None
10mm gap; no attachment of tee to molding
None
 Yes





ADDITIONAL RESOURCES

USG ME CEILINGS ACOUSTIC PERFORMANCE

Celebretto [®] Metal Ceiling Perforation Pattern and Infill Option	Open Area%	NRC	CLASS	CAC dB	125Hz	250Hz	500Hz	1000Hz	2000Hz	4000H
A1 Pattern with Acoustic fleece	20%	0.75	Class B	-	0.70	0.95	0.75	0.75	0.80	0.80
A1 Pattern with 19mm Soft Fiber infill	20%	0.90	Class A	-	0.65	0.85	0.80	1.00	1.00	1.00
A1 Pattern with 15mm Mineral Fiber infill	20%	-	-	32	-	-	-	-	-	-
A1 Pattern with Acoustic fleece & 30mm	20%	0.90	Class B	32	0.50	0.55	0.85	1.00	1.00	1.00
Stone Wool & 19mm Mineral Fiber infill										
A1 Pattern with Acoustic fleece & 25mm	20%	0.85	Class C	30	0.55	0.45	0.75	1.00	1.00	1.00
Glass Wool & 12mm Gypsum infill										
A1 Pattern with Acoustic fleece & 30mm	20%	1.00	Class A	34	0.70	0.90	1.00	1.00	1.00	1.00
Stone Wool & Aluminum Foil										
B2 Pattern with Acoustic fleece	16%	0.60	Class C	-	0.65	0.75	0.55	0.55	0.60	0.65
15D Pattern with Acoustic fleece	22%	0.60	Class C	-	0.70	0.65	0.55	0.55	0.60	0.55
15D Pattern with Acoustic fleece & 30mm	22%	0.80	Class B	30	0.70	0.85	0.75	0.75	0.80	0.70
Stone Wool & Aluminum Foil										
15E Pattern with Acoustic fleece	11%	0.65	Class C	-	0.60	0.80	0.60	0.60	0.70	0.70
15E Pattern with Acoustic fleece & 30mm	11%	0.80	Class B	27	0.80	0.80	0.75	0.80	0.85	0.70
Stone Wool & Aluminum Foil										
7E Pattern with Acoustic fleece	1%	0.65	Class C	-	0.80	0.75	0.65	0.65	0.60	0.50
7E Pattern with Acoustic fleece & 30mm	1%	0.90	Class C	26	0.80	0.85	0.85	0.95	0.85	0.55
Stone Wool & Aluminum Foil										
A1 Pattern - Intersecto Metal Ceiling	20%	0.70	Class C	35	0.50	0.60	0.65	0.75	0.70	0.70
with Infill										
A1 Pattern - Paraline Baffles 40X120, C120	20%	0.85	-	-	0.25	0.50	1.00	1.00	1.00	1.00
with 38mm Soft Fiber infill										
					0.15	~ 75	0 50	0 75	0.70	0.00
A1 Pattern - Paraline Baffles 50X100,	20%	0.60	Class D	-	0.15	0.35	0.50	0.75	0.70	0.60
	20%	0.60	Class D	-	0.15	0.35	0.50	0.75	0.70	0.60
A1 Pattern - Paraline Baffles 50X100,	20%	0.60 α _w	Class D CLASS	- CAC dB					0.70 2000Hz	
A1 Pattern - Paraline Baffles 50X100, C100 with 50mm Soft Fiber infill				CAC						
A1 Pattern - Paraline Baffles 50X100, C100 with 50mm Soft Fiber infill Soft Fiber Tile Details	NRC	α _w	CLASS	CAC dB	125Hz	250Hz	500Hz	1000Hz	2000Hz	4000H
A1 Pattern - Paraline Baffles 50X100, C100 with 50mm Soft Fiber infill Soft Fiber Tile Details Halcyon™ 15mm SQ Edge Halcyon™ 19mm SQ Edge	NRC 0.85	α _w 0.80	CLASS Class B	CAC dB	125Hz 0.45	250Hz	500Hz	1000Hz 0.75 0.90	2000Hz	0.75
A1 Pattern - Paraline Baffles 50X100, C100 with 50mm Soft Fiber infill Soft Fiber Tile Details Halcyon™ 15mm SQ Edge Halcyon™ 19mm SQ Edge Halcyon™ 19mm Concealed Edge	NRC 0.85 0.95 0.95	α _w 0.80 0.95 0.90	CLASS Class B Class A Class A	CAC dB - 24 24	125Hz 0.45 0.50 0.65	250Hz 0.85 0.90 0.85	500Hz 1.00 1.00 0.80	1000Hz 0.75 0.90 0.95	2000Hz 0.80 0.95 1.00	4000H 0.75 0.90 1.00
A1 Pattern - Paraline Baffles 50X100, C100 with 50mm Soft Fiber infill Soft Fiber Tile Details Halcyon™ 15mm SQ Edge Halcyon™ 19mm SQ Edge Halcyon™ 19mm Concealed Edge Halcyon™ 25mm SQ Edge	NRC 0.85 0.95 0.95 1.00	a _w 0.80 0.95 0.90 1.00	CLASS Class B Class A Class A Class A	CAC dB - 24 24 25	125Hz 0.45 0.50 0.65 0.40	250Hz 0.85 0.90 0.85 0.90	500Hz 1.00 1.00 0.80 1.00	1000Hz 0.75 0.90 0.95 0.95	2000Hz 0.80 0.95 1.00 1.00	4000H 0.75 0.90 1.00 1.00
A1 Pattern - Paraline Baffles 50X100, C100 with 50mm Soft Fiber infill Soft Fiber Tile Details Halcyon™ 15mm SQ Edge Halcyon™ 19mm SQ Edge Halcyon™ 25mm SQ Edge Halcyon™ 25mm SQ Edge	NRC 0.85 0.95 0.95 1.00 1.00	a _w 0.80 0.95 0.90 1.00 0.95	CLASS Class B Class A Class A Class A Class A Class A	CAC dB - 24 24 25 25	125Hz 0.45 0.50 0.65 0.40 0.75	250Hz 0.85 0.90 0.85 0.90 0.85	500Hz 1.00 1.00 0.80 1.00 0.85	1000Hz 0.75 0.90 0.95 0.95 1.00	2000Hz 0.80 0.95 1.00 1.00 1.00	4000H 0.75 0.90 1.00 1.00
A1 Pattern - Paraline Baffles 50X100, C100 with 50mm Soft Fiber infill Soft Fiber Tile Details Halcyon™ 15mm SQ Edge Halcyon™ 19mm Concealed Edge Halcyon™ 25mm SQ Edge Halcyon™ 25mm Concealed Edge Halcyon™ 38mm SQ Edge	NRC 0.85 0.95 1.00 1.00 1.00	<i>a</i> w 0.80 0.95 0.90 1.00 0.95 1.00	CLASS Class B Class A Class A Class A Class A Class A Class A	CAC dB - 24 24 25 25 31	125Hz 0.45 0.50 0.65 0.40 0.75 0.60	250Hz 0.85 0.90 0.85 0.90 0.85 0.90	500Hz 1.00 1.00 0.80 1.00 0.85 1.00	1000Hz 0.75 0.90 0.95 0.95 1.00 1.00	2000Hz 0.80 0.95 1.00 1.00 1.00 1.00	4000H 0.75 0.90 1.00 1.00 1.00 1.00
A1 Pattern - Paraline Baffles 50X100, C100 with 50mm Soft Fiber infill Soft Fiber Tile Details Halcyon™ 15mm SQ Edge Halcyon™ 19mm SQ Edge Halcyon™ 25mm SQ Edge Halcyon™ 25mm SQ Edge Halcyon™ 38mm SQ Edge Halcyon™ 38mm SQ Edge	NRC 0.85 0.95 0.95 1.00 1.00	a _w 0.80 0.95 0.90 1.00 0.95	CLASS Class B Class A Class A Class A Class A Class A	CAC dB - 24 24 25 25	125Hz 0.45 0.50 0.65 0.40 0.75	250Hz 0.85 0.90 0.85 0.90 0.85	500Hz 1.00 1.00 0.80 1.00 0.85	1000Hz 0.75 0.90 0.95 0.95 1.00	2000Hz 0.80 0.95 1.00 1.00 1.00	4000H 0.75 0.90 1.00 1.00 1.00 1.00
A1 Pattern - Paraline Baffles 50X100, C100 with 50mm Soft Fiber infill Soft Fiber Tile Details Halcyon™ 15mm SQ Edge Halcyon™ 19mm SQ Edge Halcyon™ 25mm SQ Edge Halcyon™ 25mm Concealed Edge Halcyon™ 38mm SQ Edge Halcyon™ 38mm SQ Edge	NRC 0.85 0.95 1.00 1.00 1.00	<i>a</i> w 0.80 0.95 0.90 1.00 0.95 1.00	CLASS Class B Class A Class A Class A Class A Class A Class A	CAC dB - 24 24 25 25 31	125Hz 0.45 0.50 0.65 0.40 0.75 0.60	250Hz 0.85 0.90 0.85 0.90 0.85 0.90	500Hz 1.00 1.00 0.80 1.00 0.85 1.00	1000Hz 0.75 0.90 0.95 0.95 1.00 1.00	2000Hz 0.80 0.95 1.00 1.00 1.00 1.00	4000H 0.75 0.90 1.00 1.00 1.00 1.00 1.00
A1 Pattern - Paraline Baffles 50X100, C100 with 50mm Soft Fiber infill Soft Fiber Tile Details Halcyon™ 15mm SQ Edge Halcyon™ 19mm SQ Edge Halcyon™ 19mm Concealed Edge Halcyon™ 25mm SQ Edge	NRC 0.85 0.95 0.95 1.00 1.00 1.00 0.90	<i>a</i> w 0.80 0.95 0.90 1.00 0.95 1.00 0.90	Class B Class A Class A Class A Class A Class A Class A Class A	CAC dB - 24 25 25 31 33	125Hz 0.45 0.50 0.65 0.40 0.75 0.60 0.40	250Hz 0.85 0.90 0.85 0.90 0.85 0.90 0.85 0.90 0.70	500Hz 1.00 1.00 0.80 1.00 0.85 1.00 0.85	1000Hz 0.75 0.90 0.95 0.95 1.00 1.00 1.00	2000Hz 0.80 0.95 1.00 1.00 1.00 1.00 1.00	4000H 0.75 0.90 1.00 1.00 1.00 1.00 1.00 1.00
A1 Pattern - Paraline Baffles 50X100, C100 with 50mm Soft Fiber infill Soft Fiber Tile Details Halcyon™ 15mm SQ Edge Halcyon™ 19mm SQ Edge Halcyon™ 25mm SQ Edge Halcyon™ 25mm Concealed Edge Halcyon™ 38mm SQ Edge Halcyon™ 38mm SQ Edge Halcyon™ 50mm SQ Edge Louna™ Elegant 19mm Reveal Edge	NRC 0.85 0.95 1.00 1.00 1.00 0.90 0.95	a, 0.80 0.95 0.90 1.00 0.95 1.00 0.90 0.95	CLASS Class B Class A Class A Class A Class A Class A Class A Class A	CAC dB - 24 25 25 31 33 32	125Hz 0.45 0.50 0.65 0.40 0.75 0.60 0.40 0.40 0.60	250Hz 0.85 0.90 0.85 0.90 0.85 0.90 0.70 0.75	500Hz 1.00 1.00 0.80 1.00 0.85 1.00 0.85 0.90	1000Hz 0.75 0.90 0.95 0.95 1.00 1.00 1.00 1.00	2000Hz 0.80 0.95 1.00 1.00 1.00 1.00 1.00 1.00	4000H 0.75 0.90 1.00 1.00 1.00 1.00 1.00 1.00 1.00
A1 Pattern - Paraline Baffles 50X100, C100 with 50mm Soft Fiber infill Soft Fiber Tile Details Halcyon™ 15mm SQ Edge Halcyon™ 19mm Concealed Edge Halcyon™ 25mm SQ Edge Halcyon™ 25mm Concealed Edge Halcyon™ 25mm Concealed Edge Halcyon™ 38mm SQ Edge Halcyon™ 40mm SQ Edge Louna™ Elegant 19mm Reveal Edge	NRC 0.85 0.95 1.00 1.00 1.00 0.90 0.95 0.85	<i>a</i> w 0.95 0.90 1.00 0.95 1.00 0.90 0.95 0.85	CLASS Class B Class A Class A Class A Class A Class A Class A Class A Class A	CAC dB - 24 24 25 25 25 31 33 32 27	125Hz 0.45 0.50 0.65 0.40 0.75 0.60 0.40 0.60 0.60 0.55	250Hz 0.85 0.90 0.85 0.90 0.85 0.90 0.70 0.70 0.75 0.80	500Hz 1.00 1.00 0.80 1.00 0.85 1.00 0.85 0.90 0.75	1000Hz 0.75 0.90 0.95 0.95 1.00 1.00 1.00 1.00 0.90 0.95	2000Hz 0.80 0.95 1.00 1.00 1.00 1.00 1.00 1.00 1.00 1.0	4000H 0.75 0.90 1.00 1.00 1.00 1.00 1.00 1.00 1.00
A1 Pattern - Paraline Baffles 50X100, C100 with 50mm Soft Fiber infill Soft Fiber Tile Details Halcyon™ 15mm SQ Edge Halcyon™ 19mm SQ Edge Halcyon™ 25mm SQ Edge Halcyon™ 25mm Concealed Edge Halcyon™ 25mm Concealed Edge Halcyon™ 38mm SQ Edge Halcyon™ 38mm SQ Edge Halcyon™ 50mm SQ Edge Louna™ Elegant 19mm Reveal Edge Louna™ Elegant 19mm SQ Edge	NRC 0.85 0.95 1.00 1.00 1.00 0.90 0.95 0.85 0.90 0.90	a _w 0.90 0.95 0.90 1.00 0.95 1.00 0.90 0.95 0.85 0.95 0.90	CLASS Class B Class A Class A Class A Class A Class A Class A Class B Class A Class A	CAC dB - 24 24 25 25 31 33 32 27 25 28	125Hz 0.45 0.50 0.65 0.40 0.75 0.60 0.40 0.60 0.55 0.60 0.60	250Hz 0.85 0.90 0.85 0.90 0.85 0.90 0.70 0.70 0.75 0.80 0.85 0.80	500Hz 1.00 1.00 0.80 1.00 0.85 1.00 0.85 0.90 0.75 0.85 0.80	1000Hz 0.75 0.90 0.95 1.00 1.00 1.00 1.00 0.90 0.95 1.00	2000Hz 0.80 0.95 1.00 1.00 1.00 1.00 1.00 1.00 1.00 1.0	4000H 0.75 0.90 1.00 1.00 1.00 1.00 1.00 1.00 1.00
A1 Pattern - Paraline Baffles 50X100, C100 with 50mm Soft Fiber infill Soft Fiber Tile Details Halcyon™ 15mm SQ Edge Halcyon™ 19mm SQ Edge Halcyon™ 19mm Concealed Edge Halcyon™ 25mm SQ Edge Halcyon™ 25mm Concealed Edge Halcyon™ 25mm SQ Edge Halcyon™ 38mm SQ Edge Halcyon™ 40mm SQ Edge Louna™ Elegant 19mm Reveal Edge Louna™ Elegant 19mm SQ Edge Louna™ Elegant 25mm Reveal Edge	NRC 0.85 0.95 1.00 1.00 1.00 0.90 0.95 0.85 0.90 0.90 0.95	a, 0.80 0.95 0.90 1.00 0.95 1.00 0.95 0.95 0.95 0.95 0.90 1.00	CLASS Class B Class A Class A Class A Class A Class A Class A Class B Class A Class A Class A Class A	CAC dB - 24 25 25 31 33 32 27 25 28 28 26	125Hz 0.45 0.50 0.65 0.40 0.75 0.60 0.40 0.55 0.60 0.55 0.60 0.55 0.60 0.55 0.60 0.65	250Hz 0.85 0.90 0.85 0.90 0.85 0.90 0.70 0.75 0.80 0.85 0.80 0.85	500Hz 1.00 1.00 0.80 1.00 0.85 1.00 0.85 0.90 0.75 0.85 0.80 0.90	1000Hz 0.75 0.90 0.95 0.95 1.00 1.00 1.00 1.00 0.95 1.00 1.00 0.95	2000Hz 0.80 0.95 1.00 1.00 1.00 1.00 1.00 1.00 1.00 1.0	4000H 0.75 0.90 1.00 1.00 1.00 1.00 1.00 1.00 1.00
A1 Pattern - Paraline Baffles 50X100, C100 with 50mm Soft Fiber infill Soft Fiber Tile Details Halcyon™ 15mm SQ Edge Halcyon™ 19mm SQ Edge Halcyon™ 25mm SQ Edge Halcyon™ 25mm Concealed Edge Halcyon™ 25mm Concealed Edge Halcyon™ 38mm SQ Edge Halcyon™ 38mm SQ Edge Halcyon™ 50mm SQ Edge Louna™ Elegant 19mm Reveal Edge Louna™ Elegant 25mm Reveal Edge Louna™ Elegant 25mm SQ Edge	NRC 0.85 0.95 1.00 1.00 1.00 0.90 0.95 0.85 0.90 0.90 0.95 0.90	aw 0.80 0.95 0.90 1.00 0.95 1.00 0.95 0.90 0.95 0.95 0.95 0.95 0.95 0.95 0.95 0.95 0.90 1.00 0.90	CLASS Class B Class A Class A Class A Class A Class A Class A Class B Class A Class A Class A Class A Class A	CAC dB - 24 25 25 31 33 32 27 25 28 28 26 35	125Hz 0.45 0.50 0.65 0.40 0.75 0.60 0.40 0.60 0.65 0.60 0.65 0.40	250Hz 0.85 0.90 0.85 0.90 0.85 0.90 0.70 0.75 0.80 0.85 0.80 0.85 0.80 0.95 0.70	500Hz 1.00 1.00 0.80 1.00 0.85 1.00 0.85 0.90 0.75 0.85 0.80 0.90 0.85	1000Hz 0.75 0.90 0.95 1.00 1.00 1.00 1.00 0.90 0.95 1.00 1.00 1.00	2000Hz 0.80 0.95 1.00 1.00 1.00 1.00 1.00 1.00 1.00 1.0	4000H 0.75 0.90 1.00 1.00 1.00 1.00 1.00 1.00 1.00
A1 Pattern - Paraline Baffles 50X100, C100 with 50mm Soft Fiber infill Soft Fiber Tile Details Halcyon™ 15mm SQ Edge Halcyon™ 19mm SQ Edge Halcyon™ 19mm Concealed Edge Halcyon™ 25mm SQ Edge Halcyon™ 25mm SQ Edge Halcyon™ 38mm SQ Edge Halcyon™ 40mm SQ Edge Halcyon™ 50mm SQ Edge Louna™ Elegant 19mm Reveal Edge Louna™ Elegant 25mm Reveal Edge Louna™ Elegant 25mm SQ Edge Louna™ Elegant 25mm SQ Edge	NRC 0.85 0.95 0.95 1.00 1.00 1.00 0.90 0.90 0.95 0.85 0.90 0.90 0.95 0.90 0.90	a _w 0.80 0.95 0.90 1.00 0.95 1.00 0.90 0.85 0.85 0.90 1.00 0.90 0.85	Class B Class A Class A	CAC dB - 24 25 25 31 33 32 27 25 28 28 26	125Hz 0.45 0.50 0.65 0.40 0.75 0.60 0.40 0.60 0.55 0.60 0.60 0.65 0.40 0.45	250Hz 0.85 0.90 0.85 0.90 0.85 0.90 0.70 0.70 0.70 0.85 0.80 0.85 0.80 0.95 0.70 0.65	500Hz 1.00 1.00 0.80 1.00 0.85 1.00 0.85 0.90 0.75 0.85 0.80 0.90 0.85 0.80	1000Hz 0.75 0.90 0.95 1.00 1.00 1.00 1.00 0.95 1.00 1.00 1.00 1.00 0.95	2000Hz 0.80 0.95 1.00 1.00 1.00 1.00 1.00 1.00 1.00 1.0	4000H 0.75 0.90 1.00 1.00 1.00 1.00 1.00 1.00 1.00
A1 Pattern - Paraline Baffles 50X100, C100 with 50mm Soft Fiber infill Soft Fiber Tile Details Halcyon™ 15mm SQ Edge Halcyon™ 19mm SQ Edge Halcyon™ 19mm Concealed Edge Halcyon™ 25mm SQ Edge Halcyon™ 25mm SQ Edge Halcyon™ 38mm SQ Edge Halcyon™ 40mm SQ Edge Halcyon™ 50mm SQ Edge Louna™ Elegant 19mm Reveal Edge Louna™ Elegant 25mm Reveal Edge Louna™ Elegant 25mm SQ Edge Louna™ Elegant 25mm SQ Edge	NRC 0.85 0.95 1.00 1.00 1.00 0.90 0.95 0.85 0.90 0.90 0.95 0.90	aw 0.80 0.95 0.90 1.00 0.95 1.00 0.95 0.90 0.95 0.95 0.95 0.95 0.95 0.95 0.95 0.95 0.90 1.00 0.90	CLASS Class B Class A Class A Class A Class A Class A Class A Class B Class A Class A Class A Class A Class A	CAC dB - 24 25 25 31 33 32 27 25 28 28 26 35	125Hz 0.45 0.50 0.65 0.40 0.75 0.60 0.40 0.60 0.65 0.60 0.65 0.40	250Hz 0.85 0.90 0.85 0.90 0.85 0.90 0.70 0.75 0.80 0.85 0.80 0.85 0.80 0.95 0.70	500Hz 1.00 1.00 0.80 1.00 0.85 1.00 0.85 0.90 0.75 0.85 0.80 0.90 0.85	1000Hz 0.75 0.90 0.95 1.00 1.00 1.00 1.00 0.90 0.95 1.00 1.00 1.00	2000Hz 0.80 0.95 1.00 1.00 1.00 1.00 1.00 1.00 1.00 1.0	4000H 0.75 0.90 1.00 1.00 1.00 1.00 1.00 1.00 1.00
A1 Pattern - Paraline Baffles 50X100, C100 with 50mm Soft Fiber infill Soft Fiber Tile Details Halcyon™ 15mm SQ Edge Halcyon™ 19mm SQ Edge Halcyon™ 25mm SQ Edge Halcyon™ 25mm Concealed Edge Halcyon™ 25mm Concealed Edge Halcyon™ 38mm SQ Edge Halcyon™ 38mm SQ Edge Halcyon™ 50mm SQ Edge Louna™ Elegant 19mm Reveal Edge Louna™ Elegant 25mm Reveal Edge Louna™ Elegant 25mm SQ Edge Louna™ Elegant 25mm SQ Edge Louna™ Elegant 25mm SQ Edge	NRC 0.85 0.95 0.95 1.00 1.00 1.00 0.90 0.90 0.95 0.85 0.90 0.90 0.95 0.90 0.90	a _w 0.80 0.95 0.90 1.00 0.95 1.00 0.90 0.85 0.85 0.90 1.00 0.90 0.85	Class B Class A Class A	CAC dB - 24 25 25 31 33 32 27 25 28 26 35 39	125Hz 0.45 0.50 0.65 0.40 0.75 0.60 0.40 0.60 0.55 0.60 0.60 0.65 0.40 0.45	250Hz 0.85 0.90 0.85 0.90 0.85 0.90 0.70 0.70 0.70 0.85 0.80 0.85 0.80 0.95 0.70 0.65	500Hz 1.00 1.00 0.80 1.00 0.85 1.00 0.85 0.90 0.75 0.85 0.80 0.90 0.85 0.80	1000Hz 0.75 0.90 0.95 1.00 1.00 1.00 1.00 0.95 1.00 1.00 1.00 1.00 0.95	2000Hz 0.80 0.95 1.00 1.00 1.00 1.00 1.00 1.00 1.00 1.0	4000H 0.75 0.90 1.00 1.00 1.00 1.00 1.00 1.00 1.00
A1 Pattern - Paraline Baffles 50X100, C100 with 50mm Soft Fiber infill Soft Fiber Tile Details Halcyon™ 15mm SQ Edge Halcyon™ 19mm SQ Edge Halcyon™ 25mm SQ Edge Halcyon™ 25mm Concealed Edge Halcyon™ 25mm Concealed Edge Halcyon™ 38mm SQ Edge Halcyon™ 38mm SQ Edge Halcyon™ 50mm SQ Edge Louna™ Elegant 19mm Reveal Edge Louna™ Elegant 19mm SQ Edge	NRC 0.85 0.95 1.00 1.00 1.00 0.90 0.95 0.85 0.90 0.90 0.95 0.90 0.85 0.90	aw 0.80 0.95 0.90 1.00 0.95 1.00 0.95 0.90 0.95 0.90 0.95 0.90 0.95 0.90 0.95 0.90 0.95 0.90 0.90 0.90 0.90 0.90 0.90	CLASS Class B Class A Class A Class A Class A Class A Class A Class B Class A Class A Class A Class A Class A Class A Class A	CAC dB - 24 25 25 31 33 32 27 25 28 26 35 39 -	125Hz 0.45 0.50 0.65 0.40 0.75 0.60 0.40 0.55 0.60 0.60 0.60 0.65 0.60 0.65 0.40 0.65 0.40 0.65 0.40 0.45 0.60	250Hz 0.85 0.90 0.85 0.90 0.85 0.90 0.70 0.75 0.80 0.85 0.80 0.95 0.70 0.65 0.85	500Hz 1.00 1.00 0.80 1.00 0.85 1.00 0.85 0.90 0.75 0.85 0.80 0.90 0.85 0.80 0.90	1000Hz 0.75 0.90 0.95 1.00 1.00 1.00 1.00 0.95 1.00 1.00 1.00 1.00 0.95 0.95	2000Hz 0.80 0.95 1.00 1.00 1.00 1.00 1.00 1.00 1.00 1.0	4000H 0.75 0.90 1.00 1.00 1.00 1.00 1.00 1.00 1.00
A1 Pattern - Paraline Baffles 50X100, C100 with 50mm Soft Fiber infill Soft Fiber Tile Details Halcyon™ 15mm SQ Edge Halcyon™ 19mm SQ Edge Halcyon™ 19mm Concealed Edge Halcyon™ 25mm SQ Edge Halcyon™ 25mm Concealed Edge Halcyon™ 38mm SQ Edge Halcyon™ 38mm SQ Edge Halcyon™ 50mm SQ Edge Louna™ Elegant 19mm Reveal Edge Louna™ Elegant 19mm SQ Edge Louna™ Elegant 25mm Reveal Edge Louna™ Elegant 25mm SQ Edge Louna™ Elegant 25mm SQ Edge	NRC 0.85 0.95 0.95 1.00 1.00 1.00 0.90 0.95 0.85 0.90 0.90 0.95 0.90 0.85 0.90 0.85	aw 0.80 0.95 0.90 1.00 0.95 1.00 0.95 0.90 0.90 0.95 0.90 0.95 0.90 0.95 0.95 0.95 0.90 1.00 0.90 0.85 0.90 0.85 0.90 0.85 0.90 0.95	CLASS Class B Class A Class A	CAC dB - 24 24 25 25 31 33 32 27 25 28 26 35 39 - 25	125Hz 0.45 0.50 0.65 0.40 0.75 0.60 0.40 0.60 0.65 0.60 0.65 0.40 0.45 0.60 0.60	250Hz 0.85 0.90 0.85 0.90 0.85 0.90 0.70 0.70 0.75 0.80 0.85 0.80 0.95 0.70 0.65 0.85 0.90	500Hz 1.00 1.00 0.80 1.00 0.85 1.00 0.85 0.90 0.75 0.85 0.80 0.90 0.85 0.80 0.80 0.80 0.80	1000Hz 0.75 0.90 0.95 1.00 1.00 1.00 0.95 1.00 0.95 1.00 1.00 0.95 1.00 1.00 0.95 1.00	2000Hz 0.80 0.95 1.00 1.00 1.00 1.00 1.00 1.00 1.00 1.0	4000H 0.75 0.90 1.00 1.00 1.00 1.00 1.00 1.00 1.00

Gypsum Tiles	NRC	a_w	CLASS	CAC dB	125Hz	250Hz	500Hz	1000Hz	2000Hz	4000Hz
Soundblock Gypsum Ceiling - R6	0.70	0.65	Class C	-	0.55	0.75	0.70	0.65	0.60	0.55
Soundblock Gypsum Ceiling - R6 with	0.85	0.55	Class D	-	0.75	0.95	0.95	0.80	0.55	0.40
100mm Soft Fiber Infill										

USG ME CEILINGS ACOUSTIC PERFORMANCE

Mineral Fiber Tile Details	NRC	α _w	CLASS	CAC	125Hz	250Hz	500Hz	1000Hz	2000Hz	4000Hz
Athena 16mm	0.70	0.65	Class C	dB 35	0.30	0.35	0.65	0.90	1.00	0.95
Athena 19mm HNRC Concealed Edge	0.65	0.65	Class C	40	0.35	0.35	0.80	0.70	0.65	0.50
Auratone Designer Series 19mm QCFSR	0.60	0.60	Class C	35	0.45	0.40	0.50	0.70	0.70	0.60
Auratone Designer Series 19mm QOLPCR	0.65	0.70	Class C	37	0.30	0.45	0.70	0.70	0.70	0.60
Auratone Designer Series 19mm QRDSR	0.60	0.60	Class C	35	0.35	0.40	0.50	0.65	0.80	0.90
Auratone Designer Series 19mm QTPSR	0.70	0.65	Class C	35	0.35	0.40	0.65	0.85	0.85	0.70
Cleanroom™ 15mm Non-Perforated	0.10	0.15	Class E	37	0.35	0.15	0.10	0.10	0.15	0.25
Cleanroom™ 19mm Perforated	0.55	0.60	Class C	38	0.35	0.40	0.65	0.65	0.55	0.50
Cross Fissured 15mm	0.50	-	-	35	0.40	0.35	0.40	0.55	0.70	0.75
Cross Fissured 19mm	0.60	0.60	Class C	37	0.45	0.40	0.50	0.70	0.70	0.60
Favia 15mm	0.25	0.25	Class E	35	0.35	0.25	0.20	0.20	0.30	0.50
Favia Acoustic 16mm HNRC	0.65	0.60	Class C	35	0.30	0.35	0.60	0.80	0.90	0.85
Favia Acoustic 19mm	0.55	0.55	Class D	37	0.35	0.35	0.45	0.70	0.75	0.65
Glacier™ 19mm	0.65	-	-	35	0.36	0.26	0.55	0.99	1.02	1.02
Olympia Micro™ 15mm ClimaPlus™	0.55	0.55	Class D	35	0.35	0.35	0.50	0.65	0.60	0.50
Olympia Micro™ 19mm	0.65	0.70	Class C	37	0.30	0.45	0.70	0.70	0.70	0.60
Olympia Micro™ 19mm HNRC	0.70	0.75	Class C	37	0.45	0.50	0.75	0.85	0.80	0.65
Olympia™ 15mm ClimaPlus™	0.15	0.20	Class E	33	0.35	0.25	0.15	0.05	0.20	0.30
Radar™ 12mm	0.50	0.50	Class D	35	0.30	0.30	0.40	0.45	0.75	0.85
Radar™ 15mm ClimaPlus™	0.50	0.55	Class D	36	0.40	0.35	0.45	0.60	0.70	0.70
Radar™ 19mm Firechief	0.60	0.55	Class D	38	0.30	0.35	0.50	0.75	0.80	0.75
Radar™ 19mm HNRC	0.70	0.65	Class C	40	0.25	0.35	0.65	0.85	0.90	0.90
Radar™ 19mm Standard	0.60	0.60	Class C	38	0.25	0.35	0.50	0.65	0.80	0.90
Radar™ 22mm	0.80	0.75	Class C	39	0.35	0.50	0.75	0.05	1.00	0.90
Radar™ Ceramic 15mm	0.50	-	-	39	0.35	0.28	0.38	0.60	0.76	0.77
Skylite Acoustic 19mm	0.70	0.65	Class C	39	0.30	0.35	0.65	0.90	0.95	0.70
Skylite Clean 15mm	0.60	0.50	Class D	38	0.30	0.30	0.40	0.70	0.95	0.65
Skylite Clean 19mm	0.85	0.85	Class B	31	0.50	0.65	0.85	1.00	0.90	0.65
Sonata 19mm	0.75	0.65	Class C	37	0.40	0.40	0.65	0.95	1.00	1.00
Sonata 22mm	0.80	0.75	Class C	40	0.45	0.45	0.75	0.95	1.00	1.00
Sonata Healthcare 19mm	0.75	0.65	Class C	37	0.40	0.40	0.65	0.95	1.00	1.00
Sonata Healthcare 22mm	0.80	0.75	Class C	40	0.45	0.45	0.75	0.95	1.00	1.00
Taiga 15mm	0.15	0.15	Class E	33	0.35	0.25	0.10	0.15	0.20	0.45
Taiga 19mm - Chessboard Design	0.30	0.30	Class D	35	0.30	0.25	0.25	0.30	0.40	0.60
Taiga 19mm - Comet Line Design	0.30	0.30	Class D	35	0.25	0.25	0.25	0.30	0.35	0.50
Taiga Hygiene 15mm	0.15	0.15	Class E	33	0.25	0.25	0.23	0.30	0.20	0.45
Taiga Perforated 12mm	0.50	0.50	Class D	35	0.25	0.30	0.40	0.55	0.65	0.70
Taiga Perforated 15mm	0.45	0.50	Class D	35	0.25	0.40	0.40	0.55	0.55	0.55
Taiga Perforated 16mm HNRC	0.70	0.60	Class C	37	0.30	0.35	0.40	0.90	0.85	0.75
Taiga Perforated 19mm	0.70	0.65	Class C	37	0.35	0.35	0.65	0.85	0.85	0.70
	0.70	0.00		57	0.55	0.40	0.05	0.05	0.00	0.70
Skynest™ Wood Wool	NRC	aw	CLASS	CAC dB	125Hz	250Hz	500Hz	1000Hz	2000H	z 4000Hz
Skynest™ Wood Wool 15mm	0.60	0.55	Class D	-	0.55	0.60	0.45	0.60	0.70	0.75
Skynest™ Wood Wool 15mm with	1.00	1.00	Class A	-	0.80	1.00	1.00	1.00	1.00	1.00
Acoustical Infill										
Skynest™ Wood Wool 25mm Skynest™ Wood Wool 25mm with	0.65	0.65	Class C	-	0.60	0.60	0.55	0.65	0.85	0.95
Acoustical Infill	1.00	1.00	Class A	-	0.85	1.00	1.00	1.00	1.00	1.00

Product Name	Item Code	Size (mm)	nm) Edge Carton Volume Pallet Volume Weight		nht				
		Size (mm)	Detail	Number Of	M ² Per	Number Of	M ² Per	Carton	Pallet
				Tiles Per Carton	Carton	Carton Per Pallet	Pallet	Weight Kg/Ctn	Weight Kg/Pall
Athena Acoustical Ceiling	ATX666	600*600*16	SQ	12	4.32	40	172.80	21.7	796
Athena Acoustical Ceiling	ATX226	610*610*16	SQ	12	4.46	40	178.56	22.4	821
Athena Acoustical Ceiling	ATX626	600*1200*16	SQ	8	5.76	40	230.40	28.9	1,157
Athena Acoustical Ceiling	ATX246	610*1220*16	SQ	8	5.95	40	238.08	29.9	1,196
Athena Acoustical Ceiling	ATXR666	600*600*16	SLT	12	4.32	40	172.80	21.7	868
Athena Acoustical Ceiling	ATXR226	610*610*16	SLT	12	4.46	40	178.56	22.4	896
Athena Acoustical Ceiling	ATXRF666	600*600*16	FLB	12	4.32	40	172.80	21.7	868
Athena Acoustical Ceiling	ATXRF226	610*610*16	FLB	12	4.46	40	178.56	22.4	896
Athena Acoustical Ceiling	ATRFDC669-HNRC	600*600*19	D-BESK	10	3.60	32	115.20	24.7	789
Athena Acoustical Ceiling	ATRFDC229-HNRC	610*610*19	D-BESK	10	3.72	32	119.04	25.5	815
Athena Acoustical Ceiling	ATFC669-HNRC	600*600*19	BESK	10	3.60	52	187.20	24.7	1,282
Athena Acoustical Ceiling	ATFC229-HNRC	610*610*19	BESK	10	3.72	52	193.44	25.5	1,325
Clean Room™ Acoustical Ceiling	CLX665	600*600*15	SQ	12	4.32	40	172.80	21.7	868
Clean Room™ Acoustical Ceiling	CLX225	610*610*15	SQ	12	4.46	40	172.00	22.4	896
Clean Room™ Acoustical Ceiling	CLX625	600*1200*15	SQ	8	5.76	40	230.40	21.3	853
<u>,</u>	CLX245		SQ	8	5.95	40	238.08	22.0	881
Clean Room™ Acoustical Ceiling		610*1220*15		10			144.00	24.7	986
Clean Room™ Acoustical Ceiling	CLX669	600*600*19	SQ	10	3.60	40		25.5	1.019
Clean Room™ Acoustical Ceiling	CLX229	610*610*19	SQ		3.72	40	148.80		,
Clean Room™ Acoustical Ceiling	CLX629	600*1200*19	SQ	6	4.32	40	172.80	16.0	640
Clean Room™ Acoustical Ceiling	CLX249	610*1220*19	SQ	6	4.46	40	178.56	16.5	661
Clean Room™ Acoustical Ceiling	CLXP669	600*600*19	SQ	10	3.60	40	144.00	17.0	680
Clean Room™ Acoustical Ceiling	CLXP229	610*610*19	SQ	10	3.72	40	148.80	17.6	703
Clean Room™ Acoustical Ceiling	CLXP629	600*1200*19	SQ	6	4.32	40	172.80	16.0	640
Clean Room™ Acoustical Ceiling	CLXP249	610*1220*19	SQ	6	4.46	40	178.56	16.5	661
Cross Fissured Acoustical Ceiling	CFS665	600*600*15	SQ	12	4.32	56	241.92	15.3	857
Cross Fissured Acoustical Ceiling	CFS225	610*610*15	SQ	12	4.46	56	249.98	15.8	885
Cross Fissured Acoustical Ceiling	CFC665	600*600*15	SQ	12	4.32	56	241.92	15.3	857
Cross Fissured Acoustical Ceiling	CFC225	610*610*15	SQ	12	4.46	56	249.98	15.8	885
Cross Fissured Acoustical Ceiling	CFC625	600*1200*15	SQ	8	5.76	40	230.40	20.4	816
Cross Fissured Acoustical Ceiling	CFC245	610*1220*15	SQ	8	5.95	40	238.08	21.1	843
Cross Fissured Acoustical Ceiling	CFX665	600*600*15	SQ	12	4.32	40	172.80	21.7	868
Cross Fissured Acoustical Ceiling	CFX225	610*610*15	SQ	12	4.46	40	178.56	22.4	896
Cross Fissured Acoustical Ceiling	CFS669	600*600*19	SQ	10	3.60	52	187.20	16.0	832
Cross Fissured Acoustical Ceiling	CFS229	610*610*19	SQ	10	3.72	52	193.44	16.5	860
Cross Fissured Acoustical Ceiling	CFX669	600*600*19	SQ	10	3.60	40	144.00	24.7	986
Cross Fissured Acoustical Ceiling	CFX229	610*610*19	SQ	10	3.72	40	148.80	25.5	1,019
Cross Fissured Acoustical Ceiling	CFSR665	600*600*15	SLT	12	4.32	56	241.92	15.3	857
Cross Fissured Acoustical Ceiling	CFSR225	610*610*15	SLT	12	4.46	56	249.98	15.8	885
Cross Fissured Acoustical Ceiling	CFCR665	600*600*15	SLT	12	4.32	56	241.92	15.3	857
Cross Fissured Acoustical Ceiling	CFCR225	610*610*15	SLT	12	4.46	56	249.98	15.8	885
Cross Fissured Acoustical Ceiling	CFXR665	600*600*15	SLT	12	4.32	40	172.80	21.7	868
Cross Fissured Acoustical Ceiling	CFXR225	610*610*15	SLT	12	4.46	40	172.00	22.4	896
Auratone Designer Series	QCFSR669	600*600*19	SLT	10	3.60	52	178.30	16.0	832
5	QCFSR009 QCFSR229	610*610*19	SLT	10	3.72	52	193.44	16.5	860
Auratone Designer Series	QTPSR669			10				16.0	832
Auratone Designer Series		600*600*19	SLT		3.60	52	187.20	16.0	860
Auratone Designer Series	QTPSR229	610*610*19	SLT	10	3.72	52	193.44		860
Auratone Designer Series	QTCR669	600*600*19	SLT	10	3.60	52	187.20	16.0	
Auratone Designer Series	QTCR229	610*610*19	SLT	10	3.72	52	193.44	16.5	860
Auratone Designer Series	QTCR669 (36/15)	600*600*19	SLT	10	3.60	52	187.20	16.0	832
Auratone Designer Series	QTCR229 (36/15)	610*610*19	SLT	10	3.72	52	193.44	16.5	860
uratone Designer Series	QOLPCR669	600*600*19	SLT	10	3.60	52	187.20	16.0	832
uratone Designer Series	QOLPCR229	610*610*19	SLT	10	3.72	52	193.44	16.5	860
uratone Designer Series	QRDSR669	600*600*19	SLT	10	3.60	52	187.20	16.0	832
uratone Designer Series	QRDSR229	610*610*19	SLT	10	3.72	52	193.44	16.5	860
uratone Designer Series	QRDCR669	600*600*19	SLT	10	3.60	52	187.20	16.0	832
Auratone Designer Series	QRDCR229	610*610*19	SLT	10	3.72	52	193.44	16.5	860
avia Acoustical Ceiling	FNS665	600*600*15	SQ	12	4.32	56	241.92	15.3	857
avia Acoustical Ceiling	FNS225	610*610*15	SQ	12	4.46	56	249.98	15.8	885
avia Acoustical Ceiling	FNSR665	600*600*15	SLT	12	4.32	56	241.92	15.3	857
avia Acoustical Ceiling	FNSR225	610*610*15	SLT	12	4.46	56	249.98	15.8	885
avia Acoustic Acoustical Ceiling	FAS666	600*600*16	SQ	12	4.32	52	224.64	15.3	796
avia Acoustic Acoustical Ceiling	FAS226	610*610*16	SQ	12	4.46	52	232.13	15.8	821
	FAS669	600*600*19	SQ	10	3.60	52	187.20	16.0	832

Product Name	Item Code	Size (mm)	Edge	Carton Vo	olume	Pallet V	olume	Weight	
			Detail	Number Of Tiles Per Carton	M ² Per Carton	Number Of Carton Per Pallet	M² Per Pallet	Carton Weight Kg/Ctn	Pallet Weight Kg/Pall
Favia Acoustic Acoustical Ceiling	FAS229	610*610*19	SQ	10	3.72	52	193.44	16.5	860
Favia Acoustic Acoustical Ceiling	FASR666	600*600*16	SLT	12	4.32	52	224.64	15.3	796
Favia Acoustic Acoustical Ceiling	FASR226	610*610*16	SLT	12	4.46	52	232.13	15.8	821
Favia Acoustic Acoustical Ceiling	FASR669	600*600*19	SLT	10	3.60	52	187.20	16.0	832
Favia Acoustic Acoustical Ceiling	FASR229	610*610*19	SLT	10	3.72	52	193.44	16.5	860
Metal Face Acoustical Ceiling	MCX666	600*600*16	SQ	12	4.32	40	172.80	20.5	820
Metal Face Acoustical Ceiling	MCX226	610*610*16	SQ	12	4.46	40	178.56	21.2	847
Metal Face Acoustical Ceiling	MCX626	600*1200*16	SQ	8	5.76	40	230.40	27.3	1,093
Metal Face Acoustical Ceiling	MCX246	610*1220*16	SQ	8	5.95	40	238.08	28.2	1,130
Olympia™ Acoustical Ceiling	OLS665	600*600*15	SQ	12	4.32	56	241.92	16.7	932
Olympia™ Acoustical Ceiling	OLS225	610*610*15	SQ	12	4.46	56	249.98	17.2	963
Olympia™ Acoustical Ceiling	OLC665	600*600*15	SQ	12	4.32	56	241.92	16.7	932
Olympia™ Acoustical Ceiling	OLC225	610*610*15	SQ	12	4.46	56	249.98	17.2	963
Olympia™ Acoustical Ceiling	OLC625	600*1200*15	SQ	8	5.76	40	230.40	22.2	888
Olympia™ Acoustical Ceiling	OLC245	610*1220*15	SQ	8	5.95	40	238.08	22.9	917
Olympia™ Acoustical Ceiling	OLX665	600*600*15	SQ	12	4.32	40	172.80	21.7	868
Olympia™ Acoustical Ceiling	OLX225	610*610*15	SQ	12	4.46	40	178.56	22.4	896
Olympia™ Acoustical Ceiling	OLC325	300*1200*15	SQ	12	4.32	40	172.80	32.1	1,285
Olympia™ Acoustical Ceiling	OLC145	310*1220*15	SQ	12	4.54	40	181.54	33.2	1,327
Olympia™ Acoustical Ceiling	OLS669	600*600*19	SQ	10	3.60	52	187.20	17.6	913
Olympia™ Acoustical Ceiling	OLS229	610*610*19	SQ	10	3.72	52	193.44	18.1	943
Olympia™ Acoustical Ceiling	OLC669	600*600*19	SQ	10	3.60	52	187.20	16.0	832
Olympia™ Acoustical Ceiling	OLC229	610*610*19	SQ	10	3.72	52	193.44	16.5	860
Olympia™ Acoustical Ceiling	OLC359	300*1500*19	SQ	6	2.70	32	86.40	13.2	421
Olympia™ Acoustical Ceiling	OLC159	310*1520*19	SQ	6	2.83	32	90.47	13.8	441
Olympia™ Acoustical Ceiling	OLSR665	600*600*15	SLT	12	4.32	56	241.92	16.7	932
Olympia™ Acoustical Ceiling	OLSR225	610*610*15	SLT	12	4.46	56	249.98	17.2	963
Olympia™ Acoustical Ceiling	OLCR665	600*600*15	SLT	12	4.32	56	241.92	16.7	932
Olympia™ Acoustical Ceiling	OLCR225	610*610*15	SLT	12	4.46	56	249.98	17.2	963
Olympia™ Acoustical Ceiling	OLCR325	300*1200*15	SLT	12	4.32	40	172.80	21.7	868
Olympia™ Acoustical Ceiling	OLCR145	310*1220*15	SLT	12	4.54	40	181.54	22.4	896
Olympia™ Acoustical Ceiling	OLSR669	600*600*19	SLT	10	3.60	52	187.20	17.6	913
Olympia™ Acoustical Ceiling	OLSR229	610*610*19	SLT	10	3.72	52	193.44	18.1	943
Olympia™ Acoustical Ceiling	OLC629	600*1200*19	SLT	6	4.32	40	172.80	20.9	834
Olympia™ Acoustical Ceiling	OLC249	610*1220*19	SLT	6	4.46	40	178.56	21.5	862
Olympia™ Acoustical Ceiling	OLCR629	600*1200*19	SLT	6	4.32	40	172.80	20.9	834
Olympia™ Acoustical Ceiling	OLCR249	610*1220*19	SLT	6	4.46	40	178.56	21.5	862
Olympia™ Acoustical Ceiling	OLSRF665	600*600*15	FLB	12	4.32	56	241.92	16.7	932
Olympia™ Acoustical Ceiling	OLSRF225	610*610*15	FLB	12	4.46	56	249.98	17.2	963
Olympia [™] Acoustical Ceiling	OLCRF665	600*600*15	FLB	12	4.32	56	241.92	16.7	932
Olympia™ Acoustical Ceiling	OLCRF225	610*610*15	FLB	12	4.46	56	249.98	17.2	963
Olympia [™] Acoustical Ceiling	OLCRF325	300*1200*15	FLB	12	4.32	40	172.80	16.7	666
Olympia [™] Acoustical Ceiling	OLCRF145	310*1220*15	FLB	12	4.54	40	181.54	17.2	688
Olympia™ Acoustical Ceiling	OLSRF669	600*600*19	FLB	10	3.60	52	187.20	17.6	913
Olympia [™] Acoustical Ceiling	OLSRF229	610*610*19	FLB	10	3.72	52	193.44	18.1	943
Olympia™ Acoustical Ceiling	OLXR629	600*1200*19	FLB	6	4.32	40	172.80	30.8	1,231
Olympia™ Acoustical Ceiling	OLXR249	610*1220*19	FLB	6	4.46	40	178.56	31.8	1,272
Olympia [™] Acoustical Ceiling	OLCRF629	600*1200*19	FLB	6	4.32	40	172.80	20.9	834
Olympia™ Acoustical Ceiling	OLCRF249	610*1220*19	FLB	6	4.46	40	178.56	21.5	862
Pedestal [™] Acoustical Ceiling	DP1C669	600*600*19	Pedestal		3.60	52	187.20	20.9	1,084
Pedestal [™] Acoustical Ceiling	DP1C229	610*610*19	Pedestal		3.60	52	187.20	20.9	1,084
Pedestal [™] Acoustical Ceiling	DP4C669	600*600*19	Pedestal		3.60	52	187.20	20.9	1,084
Pedestal [™] Acoustical Ceiling	DP4C229	610*610*19	Pedestal		3.60	52	187.20	20.9	1,084
Pedestal Olympia [™] Acoustical Ceiling	DP10LCRI669	600*600*19	Pedestal		3.60	52	187.20	20.9	1,084
Pedestal Olympia [™] Acoustical Ceiling	DP10LCRI229	610*610*19	Pedestal		3.60	52	187.20	20.9	1,084
Pedestal Olympia [™] Acoustical Ceiling	DP40LCRI669	600*600*19	Pedestal		3.60	52	187.20	20.9	1,084
Pedestal Olympia [™] Acoustical Ceiling	DP40LCRI229	610*610*19	Pedestal		3.60	52	187.20	20.9	1,084
Olympia Micro™ Acoustical Ceiling	OLPS665	600*600*15	SQ	12	4.32	56	241.92	16.7	932
Olympia Micro™ Acoustical Ceiling	OLPS225	610*610*15	SQ	12	4.46	56	249.98	17.2	963
Olympia Micro™ Acoustical Ceiling	OLPS225	600*600*15	SQ	12	4.40	56	249.98	16.7	932
	OLPC005	610*610*15	SQ	12	4.32	56	249.92	17.2	963
Olympia Micro™ Acoustical Ceiling Olympia Micro™ Acoustical Ceiling	OLPC225	600*1200*15	SQ	8	5.76	40	230.40	22.2	888
and a micro " ACOUSTICAL CENTRE	ULF CUZJ	1000 1200 15	1 202	0	J./0	140	1230.40	1 22.2	000

Product Name	Item Code	Size (mm)	Edge	Carton Volume		e Pallet Volume			Weight		
			Detail	Number Of Tiles Per Carton	M ² Per Carton	Number Of Carton Per Pallet		Carton Weight Kg/Ctn	Pallet Weight Kg/Pallet		
Olympia Micro™ Acoustical Ceiling	OLPX665	600*600*15	SQ	12	4.32	40	172.80	22.8	912		
Olympia Micro™ Acoustical Ceiling	OLPX225	610*610*15	SQ	12	4.46	40	178.56	23.5	942		
Olympia Micro™ Acoustical Ceiling	OLPX625	600*1200*15	SQ	8	5.76	40	230.40	22.2	888		
Olympia Micro™ Acoustical Ceiling	OLPX245	610*1220*15	SQ	8	5.95	40	238.08	22.9	918		
Olympia Micro™ Acoustical Ceiling	OLPC325	300*1200*15	SQ	12	4.32	40	172.80	20.5	820		
Olympia Micro™ Acoustical Ceiling	OLPC145	310*1220*15	SQ	12	4.54	40	181.54	21.2	847		
Olympia Micro™ Acoustical Ceiling	OLPC669-HNRC	600*600*19	SQ	10	3.60	52	187.20	17.6	915		
Olympia Micro™ Acoustical Ceiling	OLPC229-HNRC	610*610*19	SQ	10	3.72	52	193.44	18.2	946		
Olympia Micro™ Acoustical Ceiling	OLPS669	600*600*19	SQ	10	3.60	52	187.20	17.6	913		
Olympia Micro™ Acoustical Ceiling	OLPS229	610*610*19	SQ	10	3.72	52	193.44	18.1	943		
Olympia Micro™ Acoustical Ceiling	OLPC329	300*1200*19	SQ	10	3.60	40	144.00	17.6	704		
Olympia Micro™ Acoustical Ceiling	OLPC149	310*1220*19	SQ	10	3.78	40	151.28	18.5	740		
Olympia Micro™ Acoustical Ceiling	OLPC629-HNRC	600*1200*19	SQ	6	4.32	40	172.80	20.9	834		
Olympia Micro™ Acoustical Ceiling	OLPC249-HNRC	610*1220*19	SQ	6	4.46	40	178.56	21.5	862		
Olympia Micro™ Acoustical Ceiling	OLPSR665	600*600*15	SLT	12	4.32	56	241.92	16.7	932		
Olympia Micro™ Acoustical Ceiling	OLPSR225	610*610*15	SLT	12	4.46	56	249.98	17.2	963		
Olympia Micro™ Acoustical Ceiling	OLPCR665	600*600*15	SLT	12	4.32	56	241.92	16.7	932		
Olympia Micro [™] Acoustical Ceiling	OLPCR225	610*610*15	SLT	12	4.46	56	249.98	17.2	963		
Olympia Micro™ Acoustical Ceiling	OLPSR669	600*600*19	SLT	10	3.60	52	187.20	17.6	913		
Olympia Micro™ Acoustical Ceiling	OLPSR229	610*610*19	SLT	10	3.72	52	193.44	18.1	943		
Olympia Micro [™] Acoustical Ceiling	OLPCR669-HNRC	600*600*19	SLT	10	3.60	52	187.20	17.6	915		
Olympia Micro™ Acoustical Ceiling	OLPCR229-HNRC	610*610*19	SLT	10 6	3.72	52	193.44	18.2 25.7	946		
Olympia Micro™ Acoustical Ceiling	OLPXR629	600*1200*19	SLT	6	4.32	40	172.80	26.6	1,028		
Olympia Micro [™] Acoustical Ceiling	OLPXR249	610*1220*19	SLT	-		40		20.0	834		
Olympia Micro [™] Acoustical Ceiling	OLPCR629-HNRC	600*1200*19	SLT	6	4.32	40	172.80	20.9	854		
Olympia Micro™ Acoustical Ceiling Olympia Micro™ Acoustical Ceiling	OLPCR249-HNRC OLPSRF665	610*1220*19	SLT FLB	12	4.40	56	241.92	16.7	932		
Olympia Micro™ Acoustical Ceiling	OLPSRF005	600*600*15	FLB	12	4.46	56	249.98	17.2	963		
Olympia Micro™ Acoustical Ceiling	OLPCRF665	600*600*15	FLB	12	4.32	56	243.30	16.7	932		
Olympia Micro™ Acoustical Ceiling	OLPCRF225	610*610*15	FLB	12	4.46	56	249.98	17.2	963		
Olympia Micro™ Acoustical Ceiling	OLPCRF325	300*1200*15	FLB	12	4.32	40	172.80	16.7	666		
Olympia Micro [™] Acoustical Ceiling	OLPCRF145	310*1220*15	FLB	12	4.54	40	181.54	17.5	700		
Olympia Micro [™] Acoustical Ceiling	OLPSRF669	600*600*19	FLB	10	3.60	52	187.20	17.6	913		
Olympia Micro™ Acoustical Ceiling	OLPSRF229	610*610*19	FLB	10	3.72	52	193.44	18.1	943		
Olympia Micro™ Acoustical Ceiling	OLPCRF669-HNRC	600*600*19	FLB	10	3.60	52	187.20	17.6	915		
Olympia Micro™ Acoustical Ceiling	OLPCRF229-HNRC	610*610*19	FLB	10	3.72	52	193.44	18.2	946		
Olympia Micro™ Acoustical Ceiling	OLPCRF629-HNRC	600*1200*19	FLB	6	4.32	40	172.80	20.9	834		
Olympia Micro™ Acoustical Ceiling	OLPCRF249-HNRC	610*1220*19	FLB	6	4.46	40	178.56	21.5	862		
Olympia Micro™ Acoustical Ceiling	OLPCRF329	300*1200*19	FLB	10	3.60	40	144.00	16.0	640		
Olympia Micro™ Acoustical Ceiling	OLPCRF349	310*1220*19	FLB	10	3.78	40	151.28	16.8	672		
Olympia Micro™ Acoustical Ceiling	OLPXFC665	600*600*15	BESK	12	4.32	32	138.24	22.8	730		
Olympia Micro™ Acoustical Ceiling	OLPXFC625	600*1200*15	BESK	8	5.76	32	184.32	30.4	973		
Olympia Micro™ Acoustical Ceiling	OLPXFC669	600*600*19	BESK	10	3.60	32	115.20	19.0	608		
Olympia Micro™ Acoustical Ceiling	OLPXFC629	600*1200*19	BESK	6	4.32	32	138.24	25.7	822		
Olympia Micro™ Acoustical Ceiling	OLPXRFDC325	300*1200*15	BESK	12	4.32	32	138.24	29.6	947		
Olympia Micro™ Acoustical Ceiling	OLPXRFDC355	300*1500*15	D-BESK	8	3.60	32	115.20	22.8	730		
Olympia Micro™ Acoustical Ceiling	OLPXRFDC385	300*1800*15	D-BESK	8	4.32	32	138.24	27.4	876		
Olympia Micro™ Acoustical Ceiling	OLPXRFDC625	600*1200*15	D-BESK	8	5.76	32	184.32	36.5	1,167		
Olympia Micro™ Acoustical Ceiling	OLPXRFDC655	600*1500*15	D-BESK	8	7.20	30	216.00	30.4	912		
Olympia Micro™ Acoustical Ceiling	OLPXRFDC685	600*1800*15	D-BESK	8	8.64	30	259.20	36.5	1,094		
Olympia Micro™ Acoustical Ceiling	OLPXRFDC329	300*1200*19	D-BESK	10	3.60	32	115.20	21.4	685		
Olympia Micro™ Acoustical Ceiling	OLPXRFDC359	300*1500*19	D-BESK	6	2.70	32	86.40	16.1	514		
Olympia Micro™ Acoustical Ceiling	OLPXRFDC389	300*1800*19	D-BESK	6	3.24	32	103.68	19.3	617		
Olympia Micro™ Acoustical Ceiling	OLPXRFDC629	600*1200*19	D-BESK	6	4.32	32	138.24	25.7	822		
Olympia Micro™ Acoustical Ceiling	OLPXRFDC659	600*1500*19	D-BESK	6	5.40	30	162.00	32.1	964		
Olympia Micro™ Acoustical Ceiling	OLPXRFDC689	600*1800*19	D-BESK	6	6.48	30	194.40	38.6	1,157		
Omni Acoustical Ceiling	OMS665	600*600*15	SQ	12	4.32	56	241.92	15.3	857		
Omni Acoustical Ceiling	OMS225	610*610*15	SQ	12	4.46	56	249.98	15.8	885		
Omni Acoustical Ceiling	OMC625	600*1200*15	SQ	8	5.76	40	230.40	20.4	816		
Omni Acoustical Ceiling	OMC245	610*1220*15	SQ	8	5.95	40	238.08	21.1	843		
Omni Acoustical Ceiling	OMX665	600*600*15	SQ	12	4.32	40	172.80	21.7	868		
Omni Acoustical Ceiling	OMX225	610*610*15	SQ	12	4.46	40	178.56	22.4	896		
Omni Acoustical Ceiling	OMS669	600*600*19	SQ	10	3.60	52	187.20	16.0	832		

Product Name	Item Code	Size (mm)	Edge	Carton Vo	olume	Pallet V	olume	Weig	ght
			Detail	Number Of Tiles Per Carton	M ² Per Carton	Number Of Carton Per Pallet		Carton Weight Kg/Ctn	Pallet Weight Kg/Palle
Omni Acoustical Ceiling	OMS229	610*610*19	SQ	10	3.72	52	193.44	16.5	860
Omni Acoustical Ceiling	OMX669	600*600*19	SQ	10	3.60	40	144.00	24.7	986
Omni Acoustical Ceiling	OMX229	610*610*19	SQ	10	3.72	40	148.80	25.5	1,019
Omni Acoustical Ceiling	OMSR665	600*600*15	SLT	12	4.32	56	241.92	15.3	857
Omni Acoustical Ceiling	OMSR225	610*610*15	SLT	12	4.46	56	249.98	15.8	885
Radar™ Acoustical Ceiling	RDS662	600*600*12	SQ	16	5.76	52	299.52	21.6	1,123
Radar™ Acoustical Ceiling	RDS222	610*610*12	SQ	16	5.95	52	309.50	22.3	1,161
Radar™ Acoustical Ceiling	RDS665	600*600*15	SQ	12	4.32	56	241.92	15.3	857
Radar™ Acoustical Ceiling	RDS225	610*610*15	SQ	12	4.46	56	249.98	15.8	885
Radar™ Acoustical Ceiling	RDC665	600*600*15	SQ	12	4.32	56	241.92	15.3	857
Radar™ Acoustical Ceiling	RDC225	610*610*15	SQ	12	4.46	56	249.98	15.8	885
Radar™ Acoustical Ceiling	RDX665	600*600*15	SQ	12	4.32	40	172.80	21.7	868
Radar™ Acoustical Ceiling	RDX225	610*610*15	SQ	12	4.46	40	178.56	22.4	896
Radar™ Acoustical Ceiling	RDX625	600*1200*15	SQ	8	5.76	40	230.40	20.4	816
Radar™ Acoustical Ceiling	RDX245	610*1220*15	SQ	8	5.95	40	238.08	21.1	843
Radar™ Acoustical Ceiling	RDX669	600*600*19	SQ	10	3.60	40	144.00	24.7	986
Radar™ Acoustical Ceiling	RDX229	610*610*19	SQ	10	3.72	40	148.80	25.5	1,019
Radar™ Acoustical Ceiling	RDC325	300*1200*15	SQ	12	4.32	40	172.80	15.3	612
Radar™ Acoustical Ceiling	RDC145	310*1220*15	SQ	12	4.54	40	181.54	16.1	643
Radar™ Acoustical Ceiling	RDS669	600*600*19	SQ	10	3.60	52	187.20	16.0	832
Radar™ Acoustical Ceiling	RDS229	610*610*19	SQ	10	3.72	52	193.44	16.5	860
Radar™ Acoustical Ceiling	RDC669-HNRC	600*600*19	SQ	10	3.60	52	187.20	16.0	832
Radar™ Acoustical Ceiling	RDC229-HNRC	610*610*19	SQ	10	3.72	52	193.44	16.5	860
Radar™ Acoustical Ceiling	RDC329	300*1200*19	SQ	10	3.60	40	144.00	27.8	1,113
Radar™ Acoustical Ceiling	RDC149	310*1220*19	SQ	10	3.78	40	151.28	29.2	1,170
Radar™ Acoustical Ceiling	RDC669	600*600*19	SQ	10	3.60	52	187.20	16.0	832
Radar™ Acoustical Ceiling	RDC229	610*610*19	SQ	10	3.72	52	193.44	16.5	860
Radar™ Acoustical Ceiling	RDC6622	600*600*22	SQ	8	2.88	56	161.28	18.5	1,039
Radar™ Acoustical Ceiling	RDC2222	610*610*22	SQ	8	2.98	56	166.66	19.2	1,073
Radar™ Acoustical Ceiling	RDSR665	600*600*15	SLT	12	4.32	56	241.92	15.3	857
Radar™ Acoustical Ceiling	RDSR225	610*610*15	SLT	12	4.46	56	249.98	15.8	885
Radar™ Acoustical Ceiling	RDCR665	600*600*15	SLT	12	4.32	56	241.92	15.3	857
Radar™ Acoustical Ceiling	RDCR225	610*610*15	SLT	12	4.46	56	249.98	15.8	885
Radar™ Acoustical Ceiling	RDXR669	600*1200*19	SLT	10	3.60	40	144.00	24.7	986
Radar™ Acoustical Ceiling	RDXR229	610*1220*19	SLT	10	3.72	40	148.80	25.5	1,019
Radar [™] Acoustical Ceiling	RDCR325	300*1200*15	SLT	12	4.32	40	172.80	15.7	628
Radar™ Acoustical Ceiling	RDCR145	310*1220*15	SLT	12	4.54	40	181.54	16.2	648
Radar™ Acoustical Ceiling	RDSR669	600*600*19	SLT	10	3.60	52	187.20	16.0	832
Radar™ Acoustical Ceiling	RDSR009	610*610*19	SLT	10	3.72	52	193.44	16.5	860
Radar™ Acoustical Ceiling	RDCR669-HNRC	600*600*19	SLT	10	3.60	52	187.20	16.0	832
Radar™ Acoustical Ceiling Radar™ Acoustical Ceiling	RDCR069-HNRC	610*610*19	SLT	10	3.72	52	193.44	16.5	860
-		300*1200*19		10	3.60	40	193.44	16.0	640
Radar™ Acoustical Ceiling Radar™ Acoustical Ceiling	RDCR329		SLT	10	3.78	40	151.28	16.8	672
Radar™ Acoustical Ceiling Radar™ Acoustical Ceiling	RDCR149 RDCR669	310*1220*19 600*600*19	SLT SLT	10	3.60	52	187.20	16.0	832
Radar™ Acoustical Ceiling Radar™ Acoustical Ceiling				10	3.72	52	193.44	16.5	860
5	RDCR229	610*610*19	SLT	8	2.88		195.44	18.5	1,039
Radar™ Acoustical Ceiling	RDCR6622	600*600*22	SLT	8	2.88	56	161.28	18.5	1,039
Radar™ Acoustical Ceiling	RDCR2222	610*610*22	SLT		4.32	56		19.2	857
Radar™ Acoustical Ceiling	RDSRF665	600*600*15	FLB	12		56	241.92		
Radar™ Acoustical Ceiling	RDSRF225	610*610*15	FLB		4.46	56	249.98	15.8	885
Radar™ Acoustical Ceiling	RDCRF665	600*600*15	FLB	12	4.32	56	241.92	15.3	857
Radar™ Acoustical Ceiling	RDCRF225	610*610*15	FLB	12	4.46	56	249.98	15.8	885
Radar™ Acoustical Ceiling	RDCRF325	300*1200*15	FLB	12	4.32	40	172.80	15.7	628
Radar™ Acoustical Ceiling	RDCRF145	310*1220*15	FLB	12	4.54	40	181.54	16.2	648
Radar™ Acoustical Ceiling	RDCRF329	300*1200*19	FLB	10	3.60	40	144.00	15.7	628
Radar™ Acoustical Ceiling	RDCRF149	310*1220*19	FLB	10	3.78	40	151.28	16.5	660
Radar Ceramic™ Acoustical Ceiling	RDXX665	600*600*15	SQ	12	4.32	40	172.80	33.4	1,336
Radar Ceramic™ Acoustical Ceiling	RDXX225	610*610*15	SQ	12	4.46	40	178.56	34.5	1,381
Skylite Acoustic	SKA669-R6	600*600*19	SQ	10	3.60	52	187.20	16.0	832
Skylite Acoustic	SKA229-R6	610*610*19	SQ	10	3.72	52	193.44	16.5	860
Skylite Acoustic	SKA629-R6	600*1200*19	SQ	6	4.32	40	172.80	19.2	768
Skylite Acoustic	SKA249-R6	610*1220*19	SQ	6	4.46	40	178.56	19.8	794
Skylite Acoustic	SKAC669-R6	600*600*19	SQ	10	3.60	52	187.20	16.0	832
Skylite Acoustic	SKAC229-R6	610*610*19	SQ	10	3.72	52	193.44	16.5	860

Product Name	Item Code	Size (mm)	Edge	Carton Volume		Pallet V	Wei	ght	
			Detail	Number Of Tiles Per Carton	M ² Per Carton	Number Of Carton Per Pallet	M ² Per Pallet	Carton Weight Kg/Ctn	Pallet Weight Kg/Pallet
Skylite Acoustic	SKAC629-R6	600*1200*19	SQ	6	4.32	40	172.80	19.2	768
Skylite Acoustic	SKAC249-R6	610*1220*19	SQ	6	4.46	40	178.56	19.8	794
Skylite Acoustic	SKAR669-R6	600*600*19	SL	10	3.60	52	187.20	16.0	832
Skylite Acoustic	SKAR229-R6	610*610*19	SL	10	3.72	52	193.44	16.5	860
Skylite Acoustic	SKAR629-R6	600*1200*19	SL	6	4.32	40	172.80	19.2	768
Skylite Acoustic	SKAR249-R6	610*1220*19	SL	6	4.46	40	178.56	19.8	794
Skylite Acoustic	SKACR669-R6	600*600*19	SL	10	3.60	52	187.20	16.0	832
Skylite Acoustic	SKACR229-R6	610*610*19	SL	10	3.72	52	193.44	16.5	860
Skylite Acoustic	SKACR629-R6	600*1200*19	SL	6	4.32	40	172.80	19.2	768
Skylite Acoustic	SKACR249-R6	610*1220*19	SL	6	4.46	40	178.56	19.8	794
Skylite Acoustic	SKARF669-R6	600*600*19	FL	10	3.60	52	187.20	16.0	832
Skylite Acoustic	SKARF229-R6	610*610*19	FL	10	3.72	52	193.44	16.5	860
Skylite Acoustic	SKARF629-R6	600*1200*19	FL	6	4.32	40	172.80	19.2	768
Skylite Acoustic	SKARF249-R6	610*1220*19	FL	6	4.46	40	178.56	19.8	794
Skylite Acoustic	SKACRF669-R6	600*600*19	FL	10	3.60	52	187.20	16.0	832
Skylite Acoustic	SKACRF229-R6	610*610*19	FL	10	3.72	52	193.44	16.5	860
Skylite Acoustic	SKACRF629-R6	600*1200*19	FL	6	4.32	40	172.80	19.2	768
Skylite Acoustic	SKACRF249-R6	610*1220*19	FL	6	4.46	40	178.56	19.8	794
Skylite Clean	SKCC665-R6	600*600*15	SQ	12	4.32	40	172.80	19.5	781
Skylite Clean	SKCC225-R6	610*610*15	SQ	12	4.46	40	178.56	20.2	807
Skylite Clean	SKCC625-R6	600*1200*15	SQ	8	5.76	40	230.40	26.0	1,042
Skylite Clean	SKCC245-R6	610*1220*15	SQ	8	5.95	40	238.08	26.9	1,076
Skylite Clean	SKCC669-R6	600*600*19	SQ	12	4.32	40	172.80	19.5	781
Skylite Clean	SKCC229-R6	610*610*19	SQ	12	4.46	40	178.56	20.2	807
Skylite Clean	SKCC629-R6	600*1200*19	SQ	8	5.76	40	230.40	26.0	1.042
Skylite Clean	SKCC249-R6	610*1220*19	SQ	8	5.95	40	238.08	26.9	1,076
Sonata Acoustical Ceiling	SC669	600*600*19	SQ	10	3.60	52	187.20	16.0	832
Sonata Acoustical Ceiling	SC009	610*610*19	SQ	10	3.72	52	193.44	16.5	860
Sonata Acoustical Ceiling	SC629	600*1200*19	SQ	6	4.32	40	172.80	19.2	768
	SC029 SC249	610*1200*19	SQ	6	4.32	40	172.80	19.2	708
Sonata Acoustical Ceiling				8	2.88	56	161.28	19.0	1.039
Sonata Acoustical Ceiling	SC6622	600*600*22	SQ	8	2.00			19.2	1,039
Sonata Acoustical Ceiling	SC2222	610*610*22	SQ	10	3.60	56	166.66	19.2	832
Sonata Acoustical Ceiling	SCR669	600*600*19	SLT			52			
Sonata Acoustical Ceiling	SCR229	610*610*19	SLT	10	3.72	52	193.44	16.5	860
Sonata Acoustical Ceiling	SCR629	600*1200*19	SLT	6	4.32	40	172.80	19.2	768
Sonata Acoustical Ceiling	SCR249	610*1220*19	SLT	6	4.46	40	178.56	19.8	794
Sonata Acoustical Ceiling	SCR6622	600*600*22	SLT	8	2.88	56	161.28	18.5	1,039
Sonata Acoustical Ceiling	SCR2222	610*610*22	SLT	8	2.98	56	166.66	19.2	1,073
Sonata Acoustical Ceiling	SCRF669	600*600*19	FLB	10	3.60	52	187.20	16.0	832
Sonata Acoustical Ceiling	SCRF229	610*610*19	FLB	10	3.72	52	193.44	16.5	860
Sonata Acoustical Ceiling	SCRF629	600*1200*19	FLB	6	4.32	40	172.80	19.2	768
Sonata Acoustical Ceiling	SCRF249	610*1220*19	FLB	6	4.46	40	178.56	19.8	794
Sonata Acoustical Ceiling	SCRF6622	600*600*22	FLB	8	2.88	56	161.28	18.5	1,039
Sonata Acoustical Ceiling	SCRF2222	610*610*22	FLB	8	2.98	56	166.66	19.2	1,073
Sonata Acoustical Ceiling	SCFC669	600*600*19	BESK	10	3.60	32	115.20	23.5	752
Sonata Acoustical Ceiling	SCRFDC669	600*600*19	D-BESK	10	3.60	32	115.20	23.5	752
Sonata Healthcare Acoustical Ceiling	SC669HC	600*600*19	SQ	10	3.60	52	187.20	16.0	832
Sonata Healthcare Acoustical Ceiling	SC229HC	610*610*19	SQ	10	3.72	52	193.44	16.5	860
Sonata Healthcare Acoustical Ceiling	SC629HC	600*1200*19	SQ	6	4.32	40	172.80	19.2	768
Sonata Healthcare Acoustical Ceiling	SC249HC	610*1220*19	SQ	6	4.46	40	178.56	19.8	794
Sonata Healthcare Acoustical Ceiling	SC6622HC	600*600*22	SQ	8	2.88	40	115.20	18.5	742
Sonata Healthcare Acoustical Ceiling	SC2222HC	610*610*22	SQ	8	2.98	40	119.04	19.2	767
Sonata Healthcare Acoustical Ceiling	SCR669HC	600*600*19	SLT	10	3.60	52	187.20	16.0	832
Sonata Healthcare Acoustical Ceiling	SCR229HC	610*610*19	SLT	10	3.72	52	193.44	16.5	860
Sonata Healthcare Acoustical Ceiling	SCR629HC	600*1200*19	SLT	6	4.32	40	172.80	19.2	768
Sonata Healthcare Acoustical Ceiling	SCR029HC	610*1220*19	SLT	6	4.46	40	178.56	19.8	794
				8	2.88	40	115.20	19.0	742
Sonata Healthcare Acoustical Ceiling	SCR6622HC	600*600*22	SLT		2.88	40	119.04	18.5	742
Sonata Healthcare Acoustical Ceiling	SCR2222HC	610*610*22	SLT	8					
Sonata Healthcare Acoustical Ceiling	SCRF669HC	600*600*19	FLB	10	3.60	52	187.20	16.0	832
Sonata Healthcare Acoustical Ceiling	SCRF229HC	610*610*19	FLB	10	3.72	52	193.44	16.5	860
Sonata Healthcare Acoustical Ceiling	SCRF629HC	600*1200*19	FLB	6	4.32	40	172.80	19.2	768
Sonata Healthcare Acoustical Ceiling	SCRF249HC	610*1220*19	FLB	6	4.46	40	178.56	19.8	794
Sonata Healthcare Acoustical Ceiling	SCRF6622HC	600*600*22	FLB	8	2.88	40	115.20	18.5	742

Product Name	Item Code	Size (mm)	Edge	Carton Volume		Pallet Volume		Weight	
			Detail	Number Of Tiles Per Carton	M ² Per Carton	Number Of Carton Per Pallet	M ² Per Pallet	Carton Weight Kg/Ctn	Pallet Weight Kg/Palle
Sonata Healthcare Acoustical Ceiling	SCRF2222HC	610*610*22	FLB	8	2.98	40	119.04	19.2	767
Sparta Acoustical Ceiling	LSP665	600*600*15	SQ	12	4.32	56	241.92	15.3	857
Sparta Acoustical Ceiling	LSP225	610*610*15	SQ	12	4.46	56	249.98	15.8	885
Sparta Acoustical Ceiling	LPW665	600*600*15	SQ	12	4.32	56	241.92	15.3	857
Sparta Acoustical Ceiling	LPW225	610*610*15	SQ	12	4.46	56	249.98	15.8	885
Sparta Acoustical Ceiling	LSP669	600*600*19	SQ	10	3.60	52	187.20	16.0	832
Sparta Acoustical Ceiling	LSP229	610*610*19	SQ	10	3.72	52	193.44	16.5	860
Sparta Acoustical Ceiling	LPW669	600*600*19	SQ	10	3.60	52	187.20	16.0	832
Sparta Acoustical Ceiling	LPW229	610*610*19	SQ	10	3.72	52	193.44	16.5	860
Taiga Acoustical Ceiling	TS665	600*600*15	SQ	12	4.32	56	241.92	15.3	857
Taiga Acoustical Ceiling	TS225	610*610*15	SQ	12	4.46	56	249.98	15.8	885
Taiga Acoustical Ceiling	TS669	600*600*19	SQ	10	3.60	52	187.20	16.0	832
Taiga Acoustical Ceiling	TS229	610*610*19	SQ	10	3.72	52	193.44	16.5	860
Taiga Acoustical Ceiling	TSR665	600*600*15	SLT	12	4.32	56	241.92	15.3	857
Taiga Acoustical Ceiling	TSR225	610*610*15	SLT	12	4.46	56	249.98	15.8	885
Taiga Acoustical Ceiling	TSR669	600*600*19	SLT	10	3.60	52	187.20	16.0	832
Taiga Acoustical Ceiling	TSR229	610*610*19	SLT	10	3.72	52	193.44	16.5	860
aiga Acoustical Ceiling	TSRF665	600*600*15	FLB	12	4.32	56	241.92	15.3	857
aiga Acoustical Ceiling	TSRF225	610*610*15	FLB	12	4.46	56	249.98	15.8	885
Taiga Chessboard Design Acoustical Ceiling		600*600*19	SLT	10	3.60	52	187.20	16.0	832
Taiga Chessboard Design Acoustical Ceiling	CHSR229	610*610*19	SLT	10	3.72	52	193.44	16.5	860
Taiga Comet Line Design Acoustical Ceiling	CSR669	600*600*19	SLT	10	3.60	52	187.20	16.0	832
Taiga Comet Line Design Acoustical Ceiling	CSR229	610*610*19	SLT	10	3.72	52	193.44	16.5	860
Taiga Hygiene Acoustical Ceiling	THS665	600*600*15	SQ	12	4.32	56	241.92	15.3	857
Taiga Hygiene Acoustical Ceiling	THS225	610*610*15	SQ	12	4.46	56	249.98	15.8	885
aiga Hygiene Acoustical Ceiling	THS669	600*600*19	SQ	10	3.60	52	187.20	16.0	832
aiga Hygiene Acoustical Ceiling	THS229	610*610*19	SQ	10	3.72	52	193.44	16.5	860
Taiga Hygiene Acoustical Ceiling	THSR665	600*600*15	SLT	12	4.32	56	241.92	15.3	857
Taiga Hygiene Acoustical Ceiling	THSR225	610*610*15	SLT	12	4.46	56	249.98	15.8	885
Taiga Hygiene Acoustical Ceiling	THSR669	600*600*19	SLT	10	3.60	52	187.20	16.0	832
Taiga Hygiene Acoustical Ceiling	THSR229	610*610*19	SLT	10	3.72	52	193.44	16.5	860
aiga Hygiene Acoustical Ceiling	THSRF669	600*600*19	FLB	10	3.60	52	187.20	16.0	832
Taiga Hygiene Acoustical Ceiling	THSRF229	610*610*19	FLB	10	3.72	52	193.44	16.5	860
Taiga Perforated Acoustical Ceiling	TPS662	600*600*12	SQ	16	5.76	52	299.52	21.6	1,123
Taiga Perforated Acoustical Ceiling	TPS222	610*610*12	SQ	16	5.95	52	309.50	22.3	1,161
Taiga Perforated Acoustical Ceiling	TPS665	600*600*15	SQ	12	4.32	56	241.92	15.3	857
Taiga Perforated Acoustical Ceiling	TPS225	610*610*15	SQ	12	4.46	56	249.98	15.8	885
Taiga Perforated Acoustical Ceiling	TPC665	600*600*15	SQ	12	4.32	56	241.92	15.3	857
Taiga Perforated Acoustical Ceiling	TPC225	610*610*15	SQ	12	4.46	56	249.98	15.8	885
Taiga Perforated Acoustical Ceiling	TPC625	600*1200*15	SQ	8	5.76	40	230.40	27.2	1,088
aiga Perforated Acoustical Ceiling	TPC245	610*1220*15	SQ	8	5.95	40	238.08	28.1	1,124
Taiga Perforated Acoustical Ceiling	TPC666-HNRC	600*600*16	SQ	12	4.32	52	224.64	15.3	796
aiga Perforated Acoustical Ceiling	TPC226-HNRC	610*610*16	SQ	12	4.46	52	232.13	15.8	821
Taiga Perforated Acoustical Ceiling	TPC669	600*600*19	SQ	10	3.60	52	187.20	16.0	832
aiga Perforated Acoustical Ceiling	TPC229	610*610*19	SQ	10	3.72	52	193.44	16.5	860
aiga Perforated Acoustical Ceiling	TPSR665	600*600*15	SLT	12	4.32	56	241.92	15.3	857
Taiga Perforated Acoustical Ceiling	TPSR225	610*610*15	SLT	12	4.46	56	249.98	15.8	885
aiga Perforated Acoustical Ceiling	TPCR665	600*600*15	SLT	12	4.32	56	241.92	15.3	857
aiga Perforated Acoustical Ceiling	TPCR225	610*610*15	SLT	12	4.46	56	249.98	15.8	885
Taiga Perforated Acoustical Ceiling	TPCR625	600*1200*15	SLT	8	5.76	40	230.40	27.2	1,088
aiga Perforated Acoustical Ceiling	TPCR245	610*1220*15	SLT	8	5.95	40	238.08	28.1	1,124
aiga Perforated Acoustical Ceiling	TPCR666-HNRC	600*600*16	SLT	12	4.32	52	224.64	15.3	796
aiga Perforated Acoustical Ceiling	TPCR226-HNRC	610*610*16	SLT	12	4.46	52	232.13	15.8	821
aiga Perforated Acoustical Ceiling	TPCR669	600*600*19	SLT	12	4.32	52	224.64	15.3	796
aiga Perforated Acoustical Ceiling	TPCR229	610*610*19	SLT	12	4.46	52	232.13	15.8	821
Taiga Perforated Acoustical Ceiling	TPSRF665	600*600*15	FLB	12	4.32	56	241.92	15.3	857
Taiga Perforated Acoustical Ceiling	TPSRF225	610*610*15	FLB	12	4.46	56	249.98	15.8	885
Taiga Perforated Acoustical Ceiling	TPCRF665	600*600*15	FLB	12	4.32	56	241.92	15.3	857
Taiga Perforated Acoustical Ceiling	TPCRF225	610*610*15	FLB	12	4.46	56	249.98	15.8	885
Taiga Perforated Acoustical Ceiling	TPCRF625	600*1200*15	FLB	8	5.76	40	230.40	27.2	1,088
		C10*100*1F	FLD	8	5.95	40	238.08	28.1	1,124
Taiga Perforated Acoustical Ceiling Taiga Perforated Acoustical Ceiling	TPCRF245 TPCRF666-HNRC	610*1220*15 600*600*16	FLB FLB	12	4.32	52	224.64	15.3	796

Product Name	Item Code	Size (mm)	Edge	Carton Vo		Pallet V		Weight	
			Detail	Number Of Tiles Per Carton	M ² Per Carton	Number Of Carton Per Pallet	M² Per Pallet	Carton Weight Kg/Ctn	Pallet Weight Kg/Palle
Taiga Perforated Acoustical Ceiling	TPSRF669	600*600*19	FLB	10	3.60	52	187.20	16.0	832
Taiga Perforated Acoustical Ceiling	TPSRF229	610*610*19	FLB	10	3.72	52	193.44	16.5	860
Halcyon™ Acoustical Ceiling	HC669	600*600*19	SQ	10	3.60	40	144.00	7.5	300
Halcyon™ Acoustical Ceiling	HC229	610*610*19	SQ	10	3.72	40	148.80	7.8	310
Halcyon™ Acoustical Ceiling	HC629	600*1200*19	SQ	6	4.32	40	172.80	9.0	360
Halcyon™ Acoustical Ceiling	HC249	610*1220*19	SQ	6	4.46	40	178.56	9.3	372
Halcyon™ Acoustical Ceiling	HC6625	600*600*25	SQ	8	2.88	40	115.20	6.9	276
Halcyon™ Acoustical Ceiling	HC2225	610*610*25	SQ	8	2.98	40	119.04	7.1	285
Halcyon™ Acoustical Ceiling	HC6638	600*600*38	SQ	6	2.16	40	86.40	9.0	360
Halcyon™ Acoustical Ceiling	HC2238	610*610*38	SQ	6	2.23	40	89.28	9.3	372
Halcyon™ Acoustical Ceiling	HCR6625	600*600*25	SL	8	2.88	40	115.20	7.9	316
Halcyon™ Acoustical Ceiling	HCR2225	610*610*25	SL	8	2.98	40	119.04	8.2	327
lalcyon™ Acoustical Ceiling	HCR6225	600*1200*25	SL	8	5.76	20	115.20	15.8	316
lalcyon™ Acoustical Ceiling	HCR2425	610*1220*25	SL	8	5.95	20	119.04	16.3	327
Halcyon™ Acoustical Ceiling	HCR6638	600*600*38	SL	6	2.16	40	86.40	9.0	360
lalcyon™ Acoustical Ceiling	HCR2238	610*610*38	SL	6	2.23	40	89.28	9.3	372
lalcyon™ Acoustical Ceiling	HCR6238	600*1200*38	SL	6	4.32	20	86.40	18.0	360
lalcyon™ Acoustical Ceiling	HCR2438	610*1220*38	SL	6	4.46	20	89.28	18.6	372
łalcyon™ Acoustical Ceiling	HCRF6625	600*600*25	FL	8	2.88	40	115.20	8.2	328
lalcyon™ Acoustical Ceiling	HCRF2225	610*610*25	FL	8	2.98	40	119.04	8.5	339
Ialcyon™ Acoustical Ceiling	HCRF6225	600*1200*25	FL	8	5.76	20	115.20	8.5	170
łalcyon™ Acoustical Ceiling	HCRF2425	610*1220*25	FL	8	5.95	20	119.04	8.8	176
lalcyon™ Acoustical Ceiling	HCRF6638	600*600*38	FL	6	2.16	40	86.40	9.0	360
lalcyon™ Acoustical Ceiling	HCRFDC669	600*600*19	D-BESK	10	3.60	32	115.20	10.3	328
lalcyon™ Acoustical Ceiling	HCRFDC629	600*1200*19	D-BESK	6	4.32	32	138.24	12.3	394
lalcyon™ Acoustical Ceiling	HCRFDC6625	600*600*25	D-BESK	8	2.88	32	92.16	10.8	346
lalcyon™ Acoustical Ceiling	HCRFDC6225	600*1200*25	D-BESK	8	5.76	32	184.32	21.6	691
lalcyon™ Acoustical Ceiling	HCRFDC6638	600*600*38	D-BESK	6	2.16	32	69.12	12.3	394
lalcyon™ Acoustical Ceiling	HCRFDC6238	600*1200*38	S-BESK	6	4.32	32	138.24	24.6	787
łalcyon™ Acoustical Ceiling	HCDSC6625	600*600*25	S-BESK	8	2.88	32	92.16	10.8	346
lalcyon™ Acoustical Ceiling	HCDSC6225	600*1200*25	S-BESK	8	5.76	32	184.32	21.6	691
lalcyon™ Healthcare Acoustical Ceiling	НС669-НС	600*600*19	SQ	10	3.60	40	144.00	7.5	300
lalcyon™ Healthcare Acoustical Ceiling	НС229-НС	610*610*19	SQ	10	3.72	40	148.80	7.8	310
lalcyon™ Healthcare Acoustical Ceiling	НС629-НС	600*1200*19	SQ	6	4.32	40	172.80	9.0	360
lalcyon™ Healthcare Acoustical Ceiling	НС249-НС	610*1220*19	SQ	6	4.46	40	178.56	9.3	372
lalcyon™ Healthcare Acoustical Ceiling	HC6625-HC	600*600*25	SQ	8	2.88	40	115.20	6.9	276
lalcyon™ Healthcare Acoustical Ceiling	HC2225-HC	610*610*25	SQ	8	2.98	40	119.04	7.1	285
lalcyon™ Healthcare Acoustical Ceiling	HC6225-HC	600*1200*25	SQ	8	5.76	20	115.20	13.8	276
lalcyon™ Healthcare Acoustical Ceiling	HC2425-HC	610*1220*25	SQ	8	5.95	20	119.04	14.3	285
lalcyon™ Healthcare Acoustical Ceiling	HC6638-HC	600*600*38	SQ	6	2.16	40	86.40	8.5	340
lalcyon™ Healthcare Acoustical Ceiling	HC2238-HC	610*610*38	SQ	6	2.23	40	89.28	8.8	351
lalcyon™ Healthcare Acoustical Ceiling	HC6238-HC	600*1220*38	SQ	6	4.32	20	86.40	17.0	340
lalcyon™ Healthcare Acoustical Ceiling	HC2238-HC	610*1220*38	SQ	6	4.46	20	89.28	17.6	351
lalcyon™ Healthcare Acoustical Ceiling	HCRF6625-HC	600*600*25	FL	8	2.88	40	115.20	6.9	276
lalcyon™ Healthcare Acoustical Ceiling	HCRF2225-HC	610*610*25	FL	8	2.98	40	119.04	7.1	285
lalcyon™ Healthcare Acoustical Ceiling	HCRF6225-HC	600*1200*25	FL	8	5.76	20	115.20	13.8	276
łalcyon™ Healthcare Acoustical Ceiling	HCRF2425-HC	610*1220*25	FL	8	5.95	20	119.04	14.3	285
lalcyon™ Healthcare Acoustical Ceiling	HCR6625-HC	600*600*25	SL	8	2.88	40	115.20	6.9	276
lalcyon™ Healthcare Acoustical Ceiling	HCR2225-HC	610*610*25	SL	8	2.98	40	119.04	7.1	285
lalcyon™ Healthcare Acoustical Ceiling	HCR6225-HC	600*1200*25	SL	8	5.76	20	115.20	13.8	276
lalcyon™ Healthcare Acoustical Ceiling	HCR2425-HC	610*1220*25	SL	8	5.95	20	119.04	14.3	285
alcyon™ Black Acoustical Ceiling	HC669B	600*600*19	SQ	10	3.60	40	144.00	7.5	300
alcyon™ Black Acoustical Ceiling	HC229B	610*610*19	SQ	10	3.72	40	148.80	7.8	310
alcyon™ Black Acoustical Ceiling	HC629B	600*1200*19	SQ	6	4.32	40	172.80	9.0	360
alcyon™ Black Acoustical Ceiling	HC249B	610*1220*19	SQ	6	4.46	40	178.56	9.3	372
alcyon™ Black Acoustical Ceiling	HC6625B	600*600*25	SQ	8	2.88	40	115.20	6.9	276
alcyon™ Black Acoustical Ceiling	HC2225B	610*610*25	SQ	8	2.98	40	119.04	7.1	285
lalcyon™ Black Acoustical Ceiling	HC6238B	600*1200*38	SQ	6	4.32	20	86.40	10.4	207
alcyon™ Black Acoustical Ceiling	HC2438B	610*1220*38	SQ	6	4.46	20	89.28	10.7	214
lalcyon™ Black Acoustical Ceiling	HC6638B	600*600*38	SQ	6	2.16	40	86.40	8.5	340
lalcyon™ Black Acoustical Ceiling	HC2238B	610*610*38	SQ	6	2.23	40	89.28	8.8	351
lalcyon™ Black Acoustical Ceiling	HCE6240B-AF*	600*1200*40	SQ	6	4.32	20	86.40	17.0	340
INCOMING ACOUSTICAL CENTER	I ICLOZTOD-AI	1000 1200 40	50	1 ~	1.JZ	140	100.40	1 17.0	J J-TU

Product Name	Item Code	Size (mm)	Edge	Carton Vo	olume	Pallet V	Pallet Volume		Weight	
			Detail	Number Of Tiles Per Carton	M ² Per Carton	Number Of Carton Per Pallet	M² Per Pallet	Carton Weight Kg/Ctn	Pallet Weight Kg/Pal	
Halcyon™ Black Acoustical Ceiling	HCE6640B-AF*	600*600*40	SQ	8	2.88	40	115.20	6.9	276	
Halcyon™ Black Acoustical Ceiling	HCE2240B-AF*	610*610*40	SQ	8	2.98	40	119.04	7.1	285	
Halcyon™ Black Acoustical Ceiling	HCE6650B	600*600*50	SQ	4	1.44	40	57.60	7.9	316	
Halcyon™ Black Acoustical Ceiling	HCE2250B	610*610*50	SQ	4	1.49	40	59.52	8.2	327	
Halcyon™ Black Acoustical Ceiling	HCE6250B	600*1200*50	SQ	4	2.88	20	57.60	15.8	317	
Halcyon™ Black Acoustical Ceiling	HCE2450B	610*1220*50	SQ	4	2.98	20	59.52	16.4	327	
Louna™ Elegant Acoustical Ceiling	LC669	600*600*19	SQ	10	3.60	40	144.00	7.5	300	
Louna™ Elegant Acoustical Ceiling	LC229	610*610*19	SQ	10	3.72	40	148.80	7.8	310	
Louna™ Elegant Acoustical Ceiling	LC6625	600*600*25	SQ	8	2.88	40	115.20	6.9	276	
Louna™ Elegant Acoustical Ceiling	LC2225	610*610*25	SQ	8	2.98	40	119.04	7.1	285	
Louna™ Elegant Acoustical Ceiling	LC3225	300*1200*25	SQ	8	2.88	40	115.20	6.9	276	
Louna™ Elegant Acoustical Ceiling	LC1425	310*1220*25	SQ	8	3.03	40	121.02	7.2	290	
_ouna™ Elegant Acoustical Ceiling	LC6625-AF*	600*600*25	SQ	8	2.88	40	115.20	7.5	300	
_ouna™ Elegant Acoustical Ceiling	LC2225-AF*	610*610*25	SQ	8	2.98	40	119.04	7.8	310	
Louna™ Elegant Acoustical Ceiling	LC6638-AF*	600*600*38	SQ	6	2.16	40	86.40	8.5	340	
Louna™ Elegant Acoustical Ceiling	LC2238-AF*	610*610*38	SQ	6	2.23	40	89.28	8.8	351	
ouna™ Elegant Acoustical Ceiling	LCR669	600*600*19	SL	10	3.60	40	144.00	10.3	410	
Louna™ Elegant Acoustical Ceiling	LCR229	610*610*19	SL	10	3.78	40	151.28	10.8	431	
ouna™ Elegant Acoustical Ceiling	LCR6625	600*600*25	SL	8	2.88	40	115.20	10.8	432	
ouna™ Elegant Acoustical Ceiling	LCR2225	610*610*25	SL	8	2.98	40	119.04	11.2	446	
ouna™ Elegant Acoustical Ceiling	LCR3225	300*1200*25	SL	8	2.88	40	115.20	10.8	432	
ouna™ Elegant Acoustical Ceiling	LCR1425	310*1220*25	SL	8	3.03	40	121.02	11.3	454	
ouna™ Elegant Acoustical Ceiling	LCR6225	600*1200*25	SL	8	5.76	20	115.20	21.6	432	
ouna™ Elegant Acoustical Ceiling	LCR2425	610*1220*25	SL	8	5.95	20	119.04	22.3	446	
ouna™ Elegant Acoustical Ceiling	LCRF669	600*600*19	FL	10	3.60	40	144.00	10.3	412	
ouna™ Elegant Acoustical Ceiling	LCRF229	610*610*19	FL	10	3.72	40	148.80	10.6	426	
ouna™ Elegant Acoustical Ceiling	LCRF6625	600*600*25	FL	8	2.88	40	115.20	10.8	432	
ouna™ Elegant Acoustical Ceiling	LCRF2225	610*610*25	FL	8	2.98	40	119.04	11.2	446	
ouna™ Elegant Acoustical Ceiling	LCRF6225	600*1200*25	FL	8	2.88	20	57.60	10.8	216	
_ouna™ Elegant Acoustical Ceiling	LCRF2425	610*1220*25	FL	8	2.98	20	59.52	11.2	223	
ouna™ Elegant Acoustical Ceiling	LCRF3225	300*1200*25	FL	8	2.88	40	115.20	10.8	432	
ouna™ Elegant Acoustical Ceiling	LCRF1425	310*1220*25	FL	8	3.03	40	121.02	11.4	454	
ouna™ Elegant Acoustical Ceiling	LCRFDC669	600*600*19	D-BESK		3.60	32	115.20	10.3	330	
_ouna™ Elegant Acoustical Ceiling	LCRFDC6625	600*600*25	D-BESK		3.72	32	119.04	10.6	341	
Louna™ Elegant Acoustical Ceiling	LCRFDC6638	600*600*38	D-BESK		2.16	32	69.12	12.3	394	
Louna™ Elegant Acoustical Ceiling	LCDSC6625	600*600*25	S-BESK	8	2.88	32	92.16	10.8	346	
ouna™ Elite Acoustical Ceiling	LEC669	600*600*19	SQ	10	3.60	40	144.00	10.3	412	
ouna™ Elite Acoustical Ceiling	LEC229	610*610*19	SQ	10	3.72	40	148.80	10.6	426	
ouna™ Elite Acoustical Ceiling	LEC629	600*1200*19	SQ	6	4.32	40	172.80	12.4	494	
ouna™ Elite Acoustical Ceiling	LEC249	610*1220*19	SQ	6	4.46	40	178.56	12.8	511	
Louna™ Elite Acoustical Ceiling	LEC6625	600*600*25	SQ	8	2.88	40	115.20	10.8	432	
ouna™ Elite Acoustical Ceiling	LEC2225	610*610*25	SQ	8	2.98	40	119.04	11.2	446	
Louna™ Elite Acoustical Ceiling	LEC6225	600*1200*25	SQ	8	5.76 5.95	20	115.20 119.04	21.6	432	
ouna™ Elite Acoustical Ceiling	LEC2425	610*1220*25	SQ	8		20		22.3	446	
ouna™ Elite Acoustical Ceiling	LECR669	600*600*19	SL	10	3.60 3.72	40	144.00 148.80	10.3	412	
ouna™ Elite Acoustical Ceiling	LECR229	610*610*19	SL	10	4.32	40	148.80	10.6	426	
ouna™ Elite Acoustical Ceiling	LECR629	600*1200*19	SL	6	4.32	40	172.80	12.4	511	
ouna™ Elite Acoustical Ceiling	LECR249	610*1220*19	SL	6 8	2.88	40	115.20	12.8	432	
ouna™ Elite Acoustical Ceiling	LECR6625	600*600*25	SL	8	2.88	40	115.20		432	
ouna™ Elite Acoustical Ceiling	LECR2225	610*610*25	SL	8	5.76	20	119.04	11.2	440	
ouna™ Elite Acoustical Ceiling	LECR6225	600*1200*25	SL	8	5.95	20	115.20	21.6	432	
ouna™ Elite Acoustical Ceiling	LECR2425	610*1220*25	SL		3.60		144.00		440	
ouna™ Elite Acoustical Ceiling	LECRF669	600*600*19 610*610*10	FL	10	3.60	40	144.00	10.3	412	
ouna™ Elite Acoustical Ceiling	LECRF229	610*610*19	FL	10 6	4.32	40	148.80	10.6	426	
ouna™ Elite Acoustical Ceiling	LECRF629	600*1200*19	FL	6	4.52	40	172.80		511	
Louna™ Elite Acoustical Ceiling	LECRF249	610*1220*19	FL		2.88	40	115.20	12.8		
Louna™ Elite Acoustical Ceiling	LECRF6625	600*600*25 610*610*25	FL	8	2.88	40	115.20	10.8	432	
Louna™ Elite Acoustical Ceiling	LECRF2225	610*610*25	FL	-	5.76		119.04		440	
Louna™ Elite Acoustical Ceiling	LECRF6225	600*1200*25	FL	8	5.95	20	119.04	21.6	432	
Louna™ Elite Acoustical Ceiling	LECRF2425	610*1220*25	FL	12	4.32	40	172.80	6.5	259	
_ouna™ Natural Acoustical Ceiling _ouna™ Natural Acoustical Ceiling	LNC665	600*600*15	SQ	12	4.32	40	172.00		259	
	LNC225	610*610*15	SQ	12	4.40	4U	00.011	6.7	∠UŎ	

Þ
U
$\mathbf{\underline{\vee}}$
0
Þ
π
\sim
l u l
in
$\tilde{}$
20
õ
<u> </u>
LU
S
U
⋗
O
<u> </u>
x
(1)
7
(೧)

Product Name	Item Code	Size (mm)	Edge			Pallet V	olume	Weight	
			Detail	Number Of Tiles Per Carton	M ² Per Carton	Number Of Carton Per Pallet		Carton Weight Kg/Ctn	Pallet Weight Kg/Pallet
_ouna™ Natural Acoustical Ceiling	LNC245	610*1220*15	SQ	8	5.95	40	238.08	8.9	357
_ouna™ Natural Acoustical Ceiling	LNC669	600*600*19	SQ	10	3.60	40	144.00	6.5	260
_ouna™ Natural Acoustical Ceiling	LNC229	610*610*19	SQ	10	3.72	40	148.80	6.7	269
ouna™ Natural Acoustical Ceiling	LNC629	600*1200*19	SQ	6	4.32	40	172.80	7.8	312
ouna™ Natural Acoustical Ceiling	LNC249	610*1220*19	SQ	6	4.46	40	178.56	8.1	322
ouna™ Hygiene Acoustical Ceiling	LC669H	600*600*19	SQ	10	3.60	40	144.00	6.5	260
_ouna™ Hygiene Acoustical Ceiling	LC229H	610*610*19	SQ	10	3.72	40	148.80	6.7	269
_ouna™ Hygiene Acoustical Ceiling	LC6625H	600*600*25	SQ	8	2.88	40	115.20	7.2	288
ouna™ Hygiene Acoustical Ceiling	LC2225H	610*610*25	SQ	8	2.98	40	119.04	7.4	298
_ouna™ Hygiene Acoustical Ceiling	LC3225H	300*1200*25	SQ	8	2.88	40	115.20	7.2	288
_ouna™ Hygiene Acoustical Ceiling	LC1425H	310*1220*25	SQ	8	3.03	40	121.02	7.6	303
ouna™ Hygiene Acoustical Ceiling	LC6625-AFH*	600*600*25	SQ	8	2.88	40	115.20	7.2	288
ouna™ Hygiene Acoustical Ceiling	LC2225-AFH*	610*610*25	SQ	8	2.98	40	119.04	7.4	298
ouna™ Hygiene Acoustical Ceiling	LC6638-AFH*	600*600*38	SQ	6	2.16	40	86.40	8.2	328
ouna™ Hygiene Acoustical Ceiling	LC2238-AFH*	610*610*38	SQ	6	2.23	40	89.28	8.5	339
ouna™ Hygiene Acoustical Ceiling	LCR669H	600*600*19	SL	10	3.60	40	144.00	10.3	410
ouna™ Hygiene Acoustical Ceiling	LCR229H	610*610*19	SL	10	3.72	40	148.80	10.6	424
ouna™ Hygiene Acoustical Ceiling	LCR6625H	600*600*25	SL	8	2.88	40	115.20	10.8	432
ouna™ Hygiene Acoustical Ceiling	LCR2225H	610*610*25	SL	8	2.98	40	119.04	11.2	446
ouna™ Hygiene Acoustical Ceiling	LCR3225H	300*1200*25	SL	8	2.88	40	115.20	10.8	432
_ouna™ Hygiene Acoustical Ceiling	LCR1425H	310*1220*25	SL	8	3.03	40	121.02	11.3	452
_ouna™ Hygiene Acoustical Ceiling	LCR6225H	600*1200*25	SL	8	5.76	20	115.20	21.6	432
ouna™ Hygiene Acoustical Ceiling	LCR2425H	610*1220*25	SL	8	5.95	20	119.04	22.3	446
ouna™ Hygiene Acoustical Ceiling	LCRF669H	600*600*19	FL	10	3.60	40	144.00	10.3	410
ouna™ Hygiene Acoustical Ceiling	LCRF229H	610*610*19	FL	10	3.72	40	148.80	10.6	424
ouna™ Hygiene Acoustical Ceiling	LCRF6625H	600*600*25	FL	8	2.88	40	115.20	10.8	432
ouna™ Hygiene Acoustical Ceiling	LCRF2225H	610*610*25	FL	8	2.98	40	119.04	11.2	446
ouna™ Hygiene Acoustical Ceiling	LCRF6225H	600*1200*25	FL	8	2.88	20	57.60	10.8	216
ouna™ Hygiene Acoustical Ceiling	LCRF2425H	610*1220*25	FL	8	3.03	20	60.51	11.3	226
ouna™ Hygiene Acoustical Ceiling	LCRF3225H	300*1200*25	FL	8	2.88	40	115.20	10.8	432
_ouna™ Hygiene Acoustical Ceiling	LCRF1425H	310*1220*25	FL	8	3.03	40	121.02	11.4	454
ouna™ Hygiene Acoustical Ceiling	LCRFDC669H	600*600*19	D-BESK	10	3.60	32	115.20	10.3	328
_ouna™ Hygiene Acoustical Ceiling	LCRFDC6625H	600*600*25	D-BESK	10	3.72	32	119.04	10.8	346
ouna™ Hygiene Acoustical Ceiling	LCRFDC6638H	600*600*38	D-BESK	6	2.16	32	69.12	12.3	394
Louna™ Hygiene Acoustical Ceiling	LCDSC6625H	600*600*25	S-BESK	8	2.88	32	92.16	16.4	525
Louna™ Hi CAC Acoustical Ceiling	LCX6643-MF	600*600*43	SQ	4	1.44	40	57.60	10.2	406
Louna™ Hi CAC Acoustical Ceiling	LCX2243-MF	610*610*43	SQ	4	1.49	40	59.52	10.5	420
-ouna™ Hi CAC Acoustical Ceiling	LCX6243-MF	600*1200*43	SQ	4	2.88	20	57.60	20.3	406
ouna™ Hi CAC Acoustical Ceiling	LCX2443-MF	610*1220*43	SQ	4	2.98	20	59.52	21.0	420
_ouna™ Hi CAC Acoustical Ceiling	LCXX6253-MF	600*600*53	SQ	4	1.44	40	57.60	16.4	655 677
ouna™ Hi CAC Acoustical Ceiling	LCXX2453-MF	610*610*53	SQ	4	1.49	40	59.52	16.9	
Louna™ Hi CAC Acoustical Ceiling	LCXX6253-MF	600*1200*53	SQ	4	2.88	20	57.60	32.8	655
Louna™ Hi CAC Acoustical Ceiling	LCXX2453-MF	610*1220*53	SQ	4	2.98	20	59.52	32.8	655
ouna™ Hi CAC Acoustical Ceiling	LCXRF6643-MF	600*600*43	FL	4	1.44	40	57.60	10.9	435
ouna™ Hi CAC Acoustical Ceiling	LCXRF2243-MF	610*1220*43	FL	4	2.98	20	59.52 57.60	22.5	449 435
ouna™ Hi CAC Acoustical Ceiling	LCXRF6243-MF	600*1200*43	FL	4	2.00	20	59.52	22.5	435
ouna™ Hi CAC Acoustical Ceiling	LCXRF2443-MF	610*1220*43	FL	4	1.44	20	57.60	16.4	655
ouna™ Hi CAC Acoustical Ceiling	LCXXRF6253-MF	600*600*53	FL		2.98	40	59.52	33.9	677
ouna™ Hi CAC Acoustical Ceiling ouna™ Hi CAC Acoustical Ceiling	LCXXRF2453-MF	610*1220*53	FL	4	2.98	20	57.60	32.8	655
	LCXXRF6653-MF	600*1200*53		4	2.00	20	59.52	33.9	677
ouna™ Hi CAC Acoustical Ceiling	LCXXRF2253-MF	610*1220*53	FL		1.44		57.60	10.2	406
ouna™ Hi CAC Black Acoustical Ceiling	LCX6643B-MF	600*600*43	SQ SO	4	1.44	40	59.52	10.2	406
ouna™ Hi CAC Black Acoustical Ceiling	LCX2243B-MF	610*610*43	SQ	4	2.88			20.3	420
ouna™ Hi CAC Black Acoustical Ceiling	LCX6243B-MF	600*1200*43 610*1220*47	SQ	4	2.88	20	57.60 59.52	20.3	406
ouna™ Hi CAC Black Acoustical Ceiling	LCX2443B-MF	610*1220*43	SQ	4	1.44		57.60	16.4	655
ouna™ Hi CAC Black Acoustical Ceiling	LCXX6653B-MF	600*600*53	SQ			40			
ouna™ Hi CAC Black Acoustical Ceiling	LCXX2253B-MF	610*610*53	SQ	4	1.49 2.88	40	59.52 57.60	16.4	655 328
ouna™ Hi CAC Black Acoustical Ceiling	LCXX6253B-MF	600*1200*53	SQ	4	2.88	20	57.60	16.4	328
ouna™ Hi CAC Black Acoustical Ceiling	LCXX2453B-MF	610*1220*53	SQ	4		20		16.4	
Painted Gypsum Ceiling	GT-BS6609	600*600*9.5	SQ	8	2.88	64	184.32	20.5	1,312
Painted Gypsum Ceiling	GT-BS2209	610*610*9.5	SQ	6	2.98	64	190.46	21.2	1,356
Painted Gypsum Ceiling	GT-BS662	600*600*12.5	SQ	6	2.16	64	138.24	21.0	1,344

Product Name	Item Code	Size (mm)	Edge	Carton Vol	ume	Pallet Volume		Weig	ght
			Detail	Number Of Tiles Per Carton	Carton	Number Of Carton Per Pallet	M ² Per Pallet	Carton Weight Kg/Ctn	Pallet Weight Kg/Palle
Painted Gypsum Ceiling	GT-BS622	600*1200*12.5	SQ	6	4.32	32	138.24	42.0	1,344
Painted Gypsum Ceiling	GT-BS242	610*1220*12.5	SQ	6	4.46	32	142.85	43.4	1,389
Painted Gypsum Ceiling	GT-BSR662	600*600*12.5	SL	6	2.16	64	138.24	21.0	1,344
Painted Gypsum Ceiling	GT-BSR222	610*610*12.5	SL	6	2.23	64	142.85	21.7	1,389
Painted Gypsum Ceiling	GT-BSR622	600*1200*12.5	SL	6	4.32	32	138.24	42.0	1,344
Painted Gypsum Ceiling	GT-BSR242	610*1220*12.5	SL	6	4.46	32	142.85	43.4	1,389
Painted Gypsum Ceiling	GT-BSRF662	600*600*12.5	FL	6	2.16	64	138.24	21.0	1,344
Painted Gypsum Ceiling	GT-BSRF222	610*610*12.5	FL	6	2.23	64	142.85	21.7	1,389
Painted Gypsum Ceiling	GT-BSRF622	600*1200*12.5	FL	6	4.32	32	138.24	42.0	1,344
Painted Gypsum Ceiling	GT-BSRF242	610*1220*12.5	FL	8	4.46	32	142.85	43.4	1,389
Shades Gypsum Ceiling	LG-SP6609	600*600*9.5	SQ	8	2.88	64	184.32	20.5	1,312
Shades Gypsum Ceiling	LG-SP2209	610*610*9.5	SQ	8	2.98	64	190.46	21.2	1,356
Shades Gypsum Ceiling	LG-SP662	600*600*12.5	SQ	6	2.16	64	138.24	18.5	1,184
Shades Gypsum Ceiling	LG-SP222	610*610*12.5	SQ	6	2.23	64	142.85	19.1	1,223
Shades Gypsum Ceiling	LG-SP622	600*1200*12.5	SQ	6	4.32	32	138.24	42.0	1,344
Shades Gypsum Ceiling	LG-SP242	610*1220*12.5	SQ	6	4.46	32	142.85	43.4	1,389
Shades Gypsum Ceiling	LG-SPR662	600*600*12.5	SL	6	2.16	64	138.24	21.0	1,344
Shades Gypsum Ceiling	LG-SPR222	610*610*12.5	SL	6	2.23	64	142.85	21.7	1,389
Shades Gypsum Ceiling	LG-SPRF662	600*600*12.5	FL	6	2.16	64	138.24	21.0	1,344
Shades Gypsum Ceiling	LG-SPRF222	610*610*12.5	FL	6	2.23	64	142.85	21.7	1,389
Shades Gypsum Ceiling	LG-SPR622	600*1200*12.5		6	4.32	32	138.24	42.0	1,344
Shades Gypsum Ceiling	LG-SPR242	610*1220*12.5	FL	6	4.46	32	142.85	43.4	1,389
Shades Gypsum Ceiling	LG-SPRF622	600*1200*12.5		6	4.32	32	138.24	42.0	1,344
Shades Gypsum Ceiling	LG-SPRF242	610*1220*12.5	FL	6	4.46	32	142.85	43.4	1,389
Soundblock Gypsum Ceiling - R6	GT-PS6609-R6	600*600*9.5	SQ	8	2.88	64	184.32	19.0	1,216
Soundblock Gypsum Ceiling - R6	GT-PS2209-R6	610*610*9.5	SQ	8	2.98	64	190.46	19.6	1,257
Soundblock Gypsum Ceiling - R6	GT-PS662-R6	600*600*12.5	SQ	6	2.16	64	138.24	18.5	1,184
Soundblock Gypsum Ceiling - R6	GT-PS662-R6	610*610*12.5	SQ	6	2.10	64	142.85	19.1	1,104
Soundblock Gypsum Ceiling - R6	GT-PS222-R6	600*1200*12.5		6	4.32	32	138.24	37.0	1,223
Soundblock Gypsum Ceiling - R6	GT-PS622-R6	610*1200*12.5	SQ	6	4.32	32	142.85	38.2	1,104
	-			8	2.88	64	184.32	19.0	1,225
Soundblock Gypsum Ceiling - R6	LG-SP6609-R6	600*600*9.5	SQ	8	2.98	64	190.46	19.0	1,210
Soundblock Gypsum Ceiling - R6	LG-SP2209-R6	610*610*9.5	SQ	6	2.90	64	138.24	19.6	1,257
Soundblock Gypsum Ceiling - R6	LG-SP662-R6	600*600*12.5	SQ	6	2.10	64	138.24	18.5	1,184
Soundblock Gypsum Ceiling - R6	LG-SP222-R6	610*610*12.5	SQ	-	4.32	64 32	142.85	37.0	1,223
Soundblock Gypsum Ceiling - R6	LG-SP622-R6	600*1200*12.5		6					····· ′
Soundblock Gypsum Ceiling - R6	LG-SP242-R6	610*1220*12.5	SQ	6	4.46	32	142.85	38.2	1,223
Soundblock Gypsum Ceiling - R6	GT-PSR662-R6	600*600*12.5		6	2.16	64	138.24	18.5	1,184
Soundblock Gypsum Ceiling - R6	GT-PSR622-R6	600*1200*12.5		6	4.32	32	138.24	38.2	1,223
Soundblock Gypsum Ceiling - R6	LG-SPR662-R6	600*600*12.5	SL	6	2.16	64	138.24	18.5	1,184
Soundblock Gypsum Ceiling - R6	LG-SPR622-R6	600*1200*12.5		6	4.32	32	138.24	38.2	1,223
Soundblock Gypsum Ceiling - R6	GT-PSRF662-R6	600*600*12.5	FL	6	2.16	64	138.24	18.5	1,184
Soundblock Gypsum Ceiling - R6	GT-PSRF622-R6	600*1200*12.5	FL	6	4.32	32	138.24	38.2	1,223
Soundblock Gypsum Ceiling - R6	LG-SPRF662-R6	600*600*12.5	FL	6	2.16	64	138.24	18.5	1,184
Soundblock Gypsum Ceiling - R6	LG-SPRF622-R6	600*1200*12.5	FL	6	4.32	32	138.24	38.2	1,223
Soundblock Gypsum Ceiling - R8-15-20	GT-PS6609-R8-15-20	600*600*9.5	SQ	8	2.88	64	184.32	16.7	1,069
Soundblock Gypsum Ceiling - R8-15-20	GT-PS662-R8-15-20	600*600*12.5	SQ	6	2.16	64	138.24	16.4	1,052
Soundblock Gypsum Ceiling - R8-15-20	GT-PS622-R8-15-20	600*1200*12.5		6	4.32	32	138.24	32.9	1,052
Soundblock Gypsum Ceiling - R8-15-20	LG-SP6609-R8-15-20	600*600*9.5	SQ	8	2.88	64	184.32	16.7	1,069
Soundblock Gypsum Ceiling - R8-15-20		600*600*12.5	SQ	6	2.16	64	138.24	16.4	1,052
Soundblock Gypsum Ceiling - R8-15-20	LG-SP622-R8-15-20	600*1200*12.5		6	4.32	32	138.24	32.9	1,052
Soundblock Gypsum Ceiling - R8-15-20	GT-PSR662-R8-15-20	600*600*12.5	SL	6	2.16	64	138.24	16.7	1,069
Soundblock Gypsum Ceiling - R8-15-20		600*1200*12.5		6	4.32	32	138.24	33.4	1,069
Soundblock Gypsum Ceiling - R8-15-20	LG-SPR662-R8-15-20	600*600*12.5	SL	6	2.16	64	138.24	16.7	1,069
Soundblock Gypsum Ceiling - R8-15-20	LG-SPR622-R8-15-20	600*1200*12.5		6	4.32	32	138.24	33.4	1,069
Soundblock Gypsum Ceiling - R8-15-20	GT-PSRF662-R8-15-20	600*600*12.5		6	2.16	64	138.24	16.7	1,069
				6	4.32	32	138.24	33.4	1,069
Soundblock Gypsum Ceiling - R8-15-20	GT-PSRF622-R8-15-20	600*1200*12.5		6	2.16	32 64	138.24	16.7	1,069
Soundblock Gypsum Ceiling - R8-15-20	LG-SPRF662-R8-15-20	600*600*12.5	FL			+			
Soundblock Gypsum Ceiling - R8-15-20		600*1200*12.5		6	4.32	32	138.24	33.4	1,069
Soundblock Gypsum Ceiling - Q3	GT-PS6609-Q3	600*600*9.5	SQ	8	2.88	64	184.32	18.5	1,184
Soundblock Gypsum Ceiling - Q3	GT-PS662-Q3	600*600*12.5	SQ	6	2.16	64	138.24	18.7	1,197
Soundblock Gypsum Ceiling - Q3	GT-PS622-Q3	600*1200*12.5	SQ	6	4.32	32	138.24	37.4	1,197
Soundblock Gypsum Ceiling - Q3	LG-SP6609-Q3	600*600*9.5	SQ	8	2.88	64	184.32	18.5	1,184
Soundblock Gypsum Ceiling - Q3	LG-SP662-Q3	600*600*12.5	SQ	6	2.16	64	138.24	18.7	1,197

Product Name	Item Code	Size (mm)	Edge	Carton Volu	ıme	Pallet V	olume	Weig	ght
			Detail	Number Of Tiles Per Carton	M ² Per Carton	Number Of Carton Per Pallet	M ² Per Pallet	Carton Weight Kg/Ctn	Pallet Weight Kg/Pallet
Soundblock Gypsum Ceiling - Q3	LG-SP622-Q3	600*1200*12.5	SQ	6	4.32	32	138.24	37.4	1,197
Soundblock Gypsum Ceiling - Q3	GT-PSR662-Q3	600*600*12.5	SL	6	2.16	64	138.24	18.7	1,197
Soundblock Gypsum Ceiling - Q3	GT-PSR622-Q3	600*1200*12.5	SL	6	4.32	32	138.24	37.4	1,197
Soundblock Gypsum Ceiling - Q3	LG-SPR662-Q3	600*600*12.5	SL	6	2.16	64	138.24	18.7	1,197
Soundblock Gypsum Ceiling - Q3	LG-SPR622-Q3	600*1200*12.5	SL	6	4.32	32	138.24	37.4	1,197
Soundblock Gypsum Ceiling - Q3	GT-PSRF662-Q3	600*600*12.5	FL	6	2.16	64	138.24	18.7	1,197
Soundblock Gypsum Ceiling - Q3	GT-PSRF622-Q3	600*1200*12.5	FL	6	4.32	32	138.24	37.4	1,197
Soundblock Gypsum Ceiling - Q3	LG-SPRF662-Q3	600*600*12.5	FL	6	2.16	64	138.24	18.7	1,197
Soundblock Gypsum Ceiling - Q3	LG-SPRF622-Q3	600*1200*12.5	FL	6	4.32	32	138.24	37.4	1,197
Soundblock Gypsum Ceiling - Q9	GT-PS6609-Q9	600*600*9.5	SQ	8	2.88	64	184.32	17.6	1,126
Soundblock Gypsum Ceiling - Q9	GT-PS662-Q9	600*600*12.5	SQ	6	2.16	64	138.24	18.0	1,152
Soundblock Gypsum Ceiling - Q9	GT-PS622-Q9	600*1200*12.5	SQ	6	4.32	32	138.24	36.0	1,152
Soundblock Gypsum Ceiling - Q9	LG-SP6609-Q9	600*600*9.5	SQ	8	2.88	64	184.32	17.6	1,126
Soundblock Gypsum Ceiling - Q9	LG-SP662-Q9	600*600*12.5	SQ	6	2.16	64	138.24	18.0	1,152
Soundblock Gypsum Ceiling - Q9	LG-SP622-Q9	600*1200*12.5	SQ	6	4.32	32	138.24	36.0	1,152
Soundblock Gypsum Ceiling - Q9	GT-PSR662-Q9	600*600*12.5	SL	6	2.16	64	138.24	18.0	1,152
Soundblock Gypsum Ceiling - Q9	GT-PSR622-Q9	600*1200*12.5	SL	6	4.32	32	138.24	36.0	1,152
Soundblock Gypsum Ceiling - Q9	LG-SPR662-Q9	600*600*12.5	SL	6	2.16	64	138.24	18.0	1,152
Soundblock Gypsum Ceiling - Q9	LG-SPR622-Q9	600*1200*12.5	SL	6	4.32	32	138.24	36.0	1,152
Soundblock Gypsum Ceiling - Q9	GT-PSRF662-Q9	600*600*12.5	FL	6	2.16	64	138.24	18.0	1,152
Soundblock Gypsum Ceiling - Q9	GT-PSRF622-Q9	600*1200*12.5	FL	6	4.32	32	138.24	36.0	1,152
Soundblock Gypsum Ceiling - Q9	LG-SPRF662-Q9	600*600*12.5	FL	6	2.16	64	138.24	18.0	1,152
Soundblock Gypsum Ceiling - Q9	LG-SPRF622-Q9	600*1200*12.5	FL	6	4.32	32	138.24	36.0	1,152
Soundblock Gypsum Ceiling - Q12	GT-PS662-Q12	600*600*12.5	SQ	6	2.16	64	138.24	18.0	1,152
Soundblock Gypsum Ceiling - Q12	GT-PS622-Q12	600*1200*12.5	SQ	6	4.32	32	138.24	36.0	1,152
Soundblock Gypsum Ceiling - Q12	LG-SP662-Q12	600*600*12.5	SQ	6	2.16	64	138.24	18.0	1,152
Soundblock Gypsum Ceiling - Q12	LG-SP622-Q12	600*1200*12.5	SQ	6	4.32	32	138.24	36.0	1,152
Soundblock Gypsum Ceiling - Q12	GT-PSR662-Q12	600*600*12.5	SL	6	2.16	64	138.24	18.0	1,152
Soundblock Gypsum Ceiling - Q12	GT-PSR622-Q12	600*1200*12.5	SL	6	4.32	32	138.24	36.0	1,152
Soundblock Gypsum Ceiling - Q12	LG-SPR662-Q12	600*600*12.5	SL	6	2.16	64	138.24	18.0	1,152
Soundblock Gypsum Ceiling - Q12	LG-SPR622-Q12	600*1200*12.5		6	4.32	32	138.24	36.0	1,152
Soundblock Gypsum Ceiling - Q12	GT-PSRF662-Q12	600*600*12.5	FL	6	2.16	64	138.24	18.0	1,152
Soundblock Gypsum Ceiling - Q12	GT-PSRF622-Q12	600*1200*12.5	FL	6	4.32	32	138.24	36.0	1,152
Soundblock Gypsum Ceiling - Q12	LG-SPRF662-Q12	600*600*12.5	FL	6	2.16	64	138.24	18.0	1,152
Soundblock Gypsum Ceiling - Q12	LG-SPRF622-Q12	600*1200*12.5	FL	6	4.32	32	138.24	36.0	1,152




M	E	T/	_ (С	Ε	IL	l	Ν	G	S	T	A	N	D	

Item Code	Item Description	No Of PCS/Box	Weight/ Box (KGS/ BOX)	No Of Box/ Pallet
AC-3003006R16	Clip-in panel 300x300MM-0.50MM thick, Alum, Plain, RAL 9016	20	3.25	60
ACPA1-3003006R16	Clip-in panel 300x300MM-0.50MM thick, Alum, diagonal round hole OD 1.8, RAL 9016	20	2.75	60
AC-3003007R16	Clip-in panel 300x300MM-0.60MM thick, Alum, Plain, RAL 9016	20	4.45	60
ACPA1-3003007R16	Clip-in panel 300x300MM-0.60MM thick, Alum, diagonal round hole OD 1.8, RAL 9016	20	3.75	60
AC-6006006R16	Clip-in panel 600x600MM-0.50MM thick, Alum, Plain, RAL 9016	18	13.00	24
ACPA1-6006006R16	Clip-in panel 600x600MM-0.50MM thick, Alum, diagonal round hole OD 1.8, RAL 9016	18	11.50	24
AC-6006008R16	Clip-in panel 600x600MM-0.70MM thick, Alum, Plain, RAL 9016	18	20.00	24
ACPA1-6006008R16	Clip-in panel 600x600MM-0.70MM thick, Alum, diagonal round hole OD 1.8, RAL 9016	18	17.50	24
ALW-3003006R16	Lay-in panel 300x300MM-0.50MM thick, Alum, Plain, RAL 9016, Revealed T24	20	2.75	60
ALPA1W-3003006R16	Lay-in panel 300x300MM-0.50MM thick, Alum, diagonal round hole OD 1.8, RAL 9016,T24	20	2.45	60
ALW-3003007R16	Lay-in panel 300x300MM-0.60MM thick, Alum, Plain, RAL 9016, Revealed T24	20	3.75	60
ALPA1W-3003007R16	Lay-in panel 300x300MM-0.60MM thick, Alum, diagonal round hole OD 1.8, RAL 9016,T24	20	3.35	60
ALW-6006006R16	Lay-in panel 600x600MM-0.50MM thick, Alum, Plain, RAL 9016, Revealed T24	20	1.45	24
ALPA1W-6006006R16	Lay-in panel 600x600MM-0.50MM thick, Alum, diagonal round hole OD 1.8, RAL 9016,T24	20	9.25	24
ALW-6006008R16	Lay-in panel 600x600MM-0.70MM thick,Alum, Plain, RAL 9016, Revealed T24	20	14.45	24
ALPA1W-6006008R16	Lay-in panel 600x600MM-0.70MM thick,Alum, diagonal round hole OD 1.8, RAL 9016, T24	20	12.75	24
ALN-3003006R16	Lay-in panel 300x300MM-0.50MM thick, Alum, Plain, RAL 9016, Revealed T15	20	2.75	60
ALPA1N-3003006R16	Lay-in panel 300x300MM-0.50MM thick, Alum, diagonal round hole OD 1.8, RAL 9016, T15	20	2.45	60
ALN-3003007R16	Lay-in panel 300x300MM-0.60MM thick, Alum, Plain, RAL 9016, Revealed T15	20	3.75	60
ALPA1N-3003007R16	Lay-in panel 300x300MM-0.60MM thick, Alum, diagonal round hole OD 1.8, RAL 9016,T15	20	3.35	60
ALN-6006006R16	Lay-in panel 600x600MM-0.50MM thick, Alum, Plain, RAL 9016, Revealed T15	20	1.45	24
ALPA1N-6006006R16	Lay-in panel 600x600MM-0.50MM thick, Alum, diagonal round hole OD 1.8, RAL 9016, T15	20	9.25	24
ALN-6006008R16	Lay-in panel 600x600MM-0.70MM thick, Alum, Plain, RAL 9016, Revealed T15	20	14.45	24
ALPA1N-6006008R16	Lay-in panel 600x600MM-0.70MM thick, Alum, diagonal round hole OD 1.8, RAL 9016, T15	20	12.75	24
AC-30012009R16	Clip-in panel 300x1,200MM-0.90MM thick, Alum, Plain, RAL 9016	18	20	20.0
ACPA1-30012009R16	Clip-in panel 300x1,200MM-0.90MM thick, Alum, diagonal round hole OD 1.8, RAL 9016	18	17	20.0
AC-30015009R16	Clip-in panel 300x1,500MM-0.90MM thick, Alum, Plain, RAL 9016	18	27	20.0
ACPA1-30015009R16	Clip-in panel 300x1,500MM-0.90MM thick, Alum, diagonal round hole OD 1.8, RAL 9016	18	22	20.0
ALW-60012008R16	Lay-in panel 600x1,200MM-0.80MM thick, Alum, Plain, RAL 9016, Revealed T24	28	42	12.0
ALPA1W-60012008R16	Lay-in panel 600x1,200MM-0.80MM thick, Alum, diagonal round hole OD 1.8, RAL 9016,T24	28	38	12.0
ALW-60012009R16	Lay-in panel 600x1,200MM-0.90MM thick, Alum, Plain, RAL 9016, Revealed T24	28	47	12.0
ALPA1W-60012009R16	Lay-in panel 600x1,200MM-0.90MM thick, Alum, diagonal round hole OD 1.8, RAL 9016,T24	28	42	12.0
ALW-600120010R16	Lay-in panel 600x1,200MM-1.0MM thick, Alum, Plain, RAL 9016, Revealed T24	28	53	12.0
ALPA1W-600120010R16	Lay-in panel 600x1,200MM-1.0MM thick, Alum, diagonal round hole OD 1.8, RAL 9016,T24	28	45	12.0
AC-60012009R16	Clip-in panel 600x1,200MM-0.90MM thick, Alum, Plain, RAL 9016	18	38	12.0
ACPA1-60012009R16	Clip-in panel 600x1,200MM-0.90MM thick, Alum, diagonal round hole OD 1.8, RAL 9016	18	34	12.0
ACPA1-1200120014R16	Clip-in panel 1,200x1,200MM-1.30MM thick, Alum, diagonal round hole OD 1.8, RAL 9016	18	94	4.0
AC-1200120014R16	Clip-in panel 1,200x1,200MM-1.30MM thick, Alum, Plain, RAL 9016	18	104	4.0
SLN-6006005R16	Lay-in panel 600x600MM-0.50MM thick, Steel, Plain, RAL 9016, Revealed T15	20	30	24.0
SLW-6006005R16	Lay-in panel 600x600MM-0.50MM thick, Steel, Plain, RAL 9016, Revealed T24	20	30	24.0
SLPA1N-6006005R16	Lay-in panel 600x600MM-0.50MM thick, Steel, diagonal round hole OD 1.8, RAL 9016,T15	20	24	24.0
SLPA1W-6006005R16	Lay-in panel 600x600MM-0.50MM thick, Steel, diagonal round hole OD 1.8, RAL 9016,T24	20	24	24.0
SCPA1-6006005R16	Clip-in panel 600x600MM-0.50MM thick, Steel, diagonal round hole OD 1.8, RAL 9016	20.0	24	24.0
ST2534-45	Spring T for concealed Suspension system, 0.45 mm thick	500 PCS	/Pallet	650KGS/Pallet
ST2534-50	Spring T for concealed Suspension system, 0.50 mm thick	500 PCS	/Pallet	740KGS/Pallet
ST2534-60	Spring T for concealed Suspension system, 0.60 mm thick	500 PCS	/Pallet	845KGS/Pallet

ARD PACKAGING

SUSPENDED CEILING GRID PACKAGING

Product Name	Item Code	Total LM Per Cartoon	Total Pcs Per Cartoon	Total LM Per Pallet	Total Cartoons Per Pallet	Weight Per Pc (Kg)	Cartoon Weight (Kg)	Pallet Weight (Kg)
Main Runner								
USG ME DONN [®] Brand Acoustical Suspension System	801DX3600H33	90.0	25	3,600	40	0.924	24.4	979
DX*/DXL™ T24 Intermediate Duty 3.6m								
USG ME DONN [®] Brand Acoustical Suspension System	801DX3660H33	91.5	25	3,660	40	0.938	24.7	993
DX*/DXL™ T24 Intermediate Duty 3.66m								
USG ME DONN [®] Brand Acoustical Suspension System	801DX3600H38	90.0	25	3,600	40	1.045	27.4	1,101
DX®/DXL™ T24 Heavy Duty 3.6m								.,
USG ME DONN [®] Brand Acoustical Suspension System	801DX3660H38	91.5	25	3,660	40	1.062	27.8	1,118
DX®/DXL™ T24 Heavy Duty 3.66m								
USG ME DONN® Brand Acoustical Suspension System	801DXL3600	90.0	25	3,600	40	1.255	32.7	1,311
DX®/DXL™ T24 Heavy Duty - Fire Rated 3.6m								
USG ME DONN® Brand Acoustical Suspension System	801DXL3660	91.5	25	3,660	40	1.276	33.2	1,332
DX*/DXL™ T24 Heavy Duty - Fire Rated 3.66m								
USG ME DONN [®] Brand Acoustical Suspension System	801DXLT15-3600	72.0	20	2,880	40	1.094	23.0	926
DX®/DXL™ T15 Centricitee 3.6m								
USG ME DONN [®] Brand Acoustical Suspension System	801DXLT15-3660	73.2	20	2,928	40	1.112	23.4	941
DX®/DXL™ T15 Centricitee 3.66m								
Long Cross Tee								
USG ME DONN [®] Brand Acoustical Suspension System	803DX1200H25	90.00	75	4,320	48	0.269	20.7	1,006
DX®/DXL™ T24 Intermediate Duty 1.2m								
USG ME DONN [®] Brand Acoustical Suspension System	803DX1220H25	91.50	75	4,392	48	0.275	21.1	1,028
DX®/DXL™ T24 Intermediate Duty 1.22m								
USG ME DONN [®] Brand Acoustical Suspension System	803DX1200H38	60.00	50	2,880	48	0.349	17.9	875
DX®/DXL™ T24 Heavy Duty 1.2m								
USG ME DONN [®] Brand Acoustical Suspension System	803DX1220H38	61.00	50	2,928	48	0.355	18.2	890
DX®/DXL™ T24 Heavy Duty 1.22m								
USG ME DONN® Brand Acoustical Suspension System	803DXT15-1200H38	72.00	60	3,456	48	0.294	18.0	880
DX®/DXL™ T15 Centricitee 1.2m								
USG ME DONN® Brand Acoustical Suspension System	803DXT15-1220H38	73.20	60	3,514	48	0.299	18.3	895
DX®/DXL™ T15 Centricitee 1.22m								
Short Cross Tee								
USG ME DONN® Brand Acoustical Suspension System	804DX60025	45.00	75	4,320	96	0.131	10.3	1,006
DX [®] /DXL [™] T24 Intermediate Duty 0.6m								
USG ME DONN® Brand Acoustical Suspension System	804DX610H25	45.75	75	4,392	96	0.135	10.6	1,034
DX [®] /DXL [™] T24 Intermediate Duty 0.61m								
USG ME DONN® Brand Acoustical Suspension System	804DX600H38	30.00	50	2,880	96	0.175	9.2	901
DX®/DXL™ T24 Heavy Duty 0.6m								
USG ME DONN® Brand Acoustical Suspension System	804DX610H38	30.50	50	2,928	96	0.178	9.4	916
DX®/DXL™ T24 Heavy Duty 0.61m								
USG ME DONN [®] Brand Acoustical Suspension System	804DXT15-600H38	36.00	60	3,456	96	0.149	9.3	911
DX®/DXL™ T15 Centricitee 0.6m								
USG ME DONN [®] Brand Acoustical Suspension System	804DXT15-610H38	36.60	60	3,514	96	0.151	9.5	923
DX®/DXL™ T15 Centricitee0.61m								
Wall Angle								
Wall Angle Regular 3.6m	802MT3600	144.0	40	5,760	40	0.585	24.2	973
Wall Angle Shadowline 3.6m	802MS3600	180.0	50	4,320	24	0.765	39.5	952
Wall Angle Centricitee 3.6m	802MT15-3600	144.0	40	5,760	40	0.553	22.9	922



WARRANTY AND MAINTENANCE

Ceiling Products with 30-Year Limited Warranty

USG Middle East understands the importance of after-sales services that ensure our customers get as much use and value as possible from our systems. Our mission of being a customer-centric company continues! Happier customers are repeat customers!

USG Middle East is closer to its customers than ever before. We have real-time online support, including a WhatsApp bot, social media chat, and a hotline for instant support. Automated Customer Service Lines offer advice and solutions to both simple and complex issues and questions.

WARRANTY AND MAINTENANCE



12



TERMS & CONDITIONS

TERMS & CONDITIONS

DELIVERY OF MATERIALS

All materials shall be delivered in their original unopened packages and stored in an enclosed shelter providing protection from damage and exposure to the elements. Never open cartons and keep boards in standing position. This will increase the possibility of tile warpage.

Panels: Storage time of materials at the job site should be as short as possible. Environmental conditions STORAGE should be as close as possible to those specified for occupancy (see Environmental Conditions below). Excess humidity during storage can cause expansion of material and possible warp, sag, or poor fit after installation. Chemical changes in the mat and/or coatings can be aggravated by excess humidity and cause discoloration during storage, even in unopened cartons. Cartons should be removed from pallets and stringers to prevent distortion of material. Long-term (6-12 months) storage under uncontrolled environmental conditions should be avoided.

Suspension System: Store in manner that will prevent warping, scratches, or damage of any kind.

- Handling: Handle in such manner to ensure against racking, distortion, or physical damage of any kind. • Damaged or deteriorated materials should be removed from the premises. Immediately before installation,
- to stabilize tile and panels, store them at a location where temperature and humidity are consistent with conditions during installation and anticipated for occupancy. In this case, refer to USG Middle East's nearest sales office within three days of receiving the material (provide signed delivery documentation).

ENVIRONMENTAL CONDITIONS • Installation of acoustical panels shall not begin until building is enclosed, permanent heating and cooling equipment is in operation, and residual moisture from plaster, concrete, or terrazzo work has dissipated. • Do not use ceiling panels in extreme or continuous high humidity, or areas exposed directly to weather or water. Ceiling panels are sized and designed for use within the standard occupancy range of temperature and humidity, 15-30 °C, no more than 70% RH (relative humidity). Humidity can greatly affect product dimensional stability and sag resistance. Sag can become noticeable during periods of high humidity lasting only a few hours. ClimaPlus™ ceilings, if used with DONN® Brand Suspension Systems, can withstand temperatures from 30-40 °C and relative humidity up to 95%-100% RH. See USG ME for specific warranty information.

• Allow time for dimensional changes in ceiling panels stored at temperature/humidity conditions well outside of those recommended for service. With increases in temperature/humidity, these products expand up to 4mm/m at 30 °C/90% RH and may not fit into a fixed grid. Conversely, with decreases, these products will be undersize, but expand to normal when standard ambient conditions return. • For some pattern edge details, if perimeter panels must be cut smaller, the cut edge must be fieldrabbited, or the wall angle must be lowered by 6mm-10mm (Reveal Depth).

• Formaldehyde & VOC Classification, as tested per ASTM D5116 and according to standards established by the Collaborative for High-Performance Schools (CHPS), the California Office of Environmental Health Hazard Assessment (OEHHA), and the USGBC LEED for Schools.

Products are classified as zero- or low-emitting for formaldehyde and VOC emissions as defined: a. "Zero-Emitting"

Materials producing concentration levels below the test-chamber background level specified by the "Standard Practice for the Testing of Volatile Organic Emissions from Various Sources Using Small-Scale Environmental Chambers," including 2004 addendum. Section 3.8.4.3 states, "Background concentrations in the empty chamber ventilated at 1.0 air changes per hour shall not exceed 2 µg m-3 (1.6 ppb) for any individual VOC, including formaldehyde" and all VOCs with chronic inhalation Reference Exposure Levels adopted by California EPA COEHHA for Proposition 65 chemicals.

b. "Low-Emitting"

1. Materials passing CHPS requirements as established in the «Standard Practice for the Testing of Volatile Organic Emissions from Various Sources Using Small-Scale Environmental Chambers,» including 2004 addendum. In addition, these products produce formaldehyde concentration levels below 9 µg m-3 & contribute no more than one-half of the chronic inhalation Reference Exposure Level adopted by California EPA COEHHA for all other VOCs identified by Proposition 65.

2. Must be tested by independent lab per these standards along with product submittals.

3. Documentation of laboratory test must indicate product and item number if test results differ from other facility manufacturing location for supplied products.

QUALITY ASSURANCE

PROJECT

CONDITIONS

- supplied by more than one manufacturer are not acceptable.
- Middle East's technical department.

Source quality control:

- design must be certified by the manufacturer.
- Existing conditions: (include specific alteration work requirements for project).
- areas.
- Coordination with other work:

1. General: Coordinate with other work supported by or penetrating through the ceiling, including mechanical and electrical work and partition systems. 2. Mechanical work: Ductwork above ceiling shall be completed and permanent heating and cooling systems operating to climate conditions prior to installation of ceiling components. 3. Electrical work: Installation of conduit above ceiling shall be complete before installation of ceiling components.

4. Fire protection work: Fire protection lines and/or equipment occurring above ceiling shall be completed and tested before ceiling components are installed.

• Protection:

1. Personnel: Follow good safety and industrial hygiene practices during handling and installing all products and systems. Take necessary precaution and wear appropriate personal protective equipment as needed. Read material safety data sheets and related literature for important information on products before installation. Contractor to be solely responsible for all personal safety issues during and subsequent to installation; architect, specifier, owner, and manufacturer will rely on contractor's performance in such regard.

2. Protect completed work above ceiling system from damage during installation of ceiling components.

- written report of discrepancies.
- Do not start work until unsatisfactory conditions are corrected.
- layout and installation of ceiling panels.
- Field dimensions must be verified prior to installation.
- INSTALLATION

PREPARATION

INSPECTION

- Ceiling Systems Handbook, (UL Design) and any applicable code requirement.
- accordance with manufacturer's warranty.
- Hanger Wires:

2. Limitations: Do not support wires from mechanical and/or electrical equipment, piping or other equipment occurring above ceiling.

• Single Source Responsibility: To obtain combined warranty for the DONN® Brand suspension system and the acoustical panel, color match or ceiling panel and suspension system compatibility, all acoustical panel and suspension system components shall be produced and supplied by one manufacturer. Materials

• Subcontractor gualifications: Installer shall have adequate experience in the installation of suspended ceiling systems on projects similar to those specified. They must also be gualified and approved by USG

• Requirements of regulatory agencies: Codes and regulations of authorities having jurisdiction.

• Test reports: Manufacturer will provide test certification for minimum requirements in accordance with applicable industry standards and/or to meet performance standards specified by various agencies. • Changes from system: System performance following any substitution of materials or change in assembly

• Environmental requirements for interior installation: Building shall be enclosed with windows and exterior doors in place and glazed. Roof must be watertight before installation of ceiling system and related ceiling components. Climatic Condition Range for panels used on this project are as follows: 1. ClimaPlus™ Ceilings: 15-30 °C with a max 99% RH. ClimaPlus™ ceilings used with DONN® Brand Suspension Systems can be used when building is not enclosed and in higher temperature and humid

• Examine areas to receive ceiling panels for conditions that will adversely affect installation. Provide

• Work to be concealed: Verify work above ceiling is completed and installed in manner that will not affect

· Beginning of installation shall signify acceptance of conditions in areas to receive ceiling panels.

• Standard reference: Install ceiling panels and suspension system, including necessary hangers, grillage, splines, and other supporting hardware, in accordance with ASTM C636, 2006 IBC (2007 CBC), CISCA

• Manufacturer's reference: Install ceiling panels in exposed grid systems, supported on all edges, in

• Drawing reference: Install ceiling panels in accordance with approved shop drawings.

1. Spacing: Space hanger wires on main tees not more than 1200mm o.c. a maximum of 1200mm o.c., attaching hangers directly to the structure above, or as required to support loads.

TERMS & CONDITIONS

• Ceiling Perimeter: Install edge moldings (50mm minimum) and trim of type indicated at perimeter of acoustical ceiling area and where necessary to conceal acoustical panel edges.

1. Tee ends shall be tied together with USG ME specified accessories or other approved means to prevent the tees from spreading apart.

2. Mechanically attach the terminal ends of the ceiling suspension members to the perimeter molding of two adjoining walls using pop-rivets or other approved means.

3. Maintain a 20mm clearance between the opposite ends of the suspension members and the wall. The unattached ends of the suspension members shall rest upon and be free to slide perpendicularly to the perimeter molding.

• Alternate Perimeter Attachment: When required by local code, install 22mm edge molding with ACM7 Seismic Clip.

• Accessories: Install accessories as applicable to meet project requirements.

1. Install edge moldings and trim of type indicated at perimeter of acoustical ceiling area and where necessary to conceal acoustical tile edges.

2. Install suspension system runners so they are square and securely interlocked with one another. Remove and replace dented, bent, or kinked members.

Install acoustical tiles in coordination with suspension system.

1. Fit adjoining tile to form flush, tight joints. Scribe and cut tile for accurate fit at borders and around penetrations through tile.

2. Remove and replace any damaged tiles.

• Lighting Fixtures:

1. All light fixtures shall be mechanically attached to the suspension system per NEC 410-16 (two per fixture unless the fixture is independently supported).

2. Support of rigid lay-in or can light fixtures:

a. Each fixture less than 4.5 Kg shall have a single wire (wire may be slack) attached from the fixture to structure.

b. Each fixture that weighs between 4.5 and 25 Kg shall have two wires (wires may be slack) attached at diagonal corners of the fixture to structure.

c. Each fixture greater than 25 Kg shall be directly supported to structure by approved hangers.

d. Pendant light fixtures shall be directly supported from structure with 9-gauge wire (or approved alternative).

• Air Terminals:

1. Air terminals less than 9 Kg shall be positively attached to the suspension system

2. Air terminals that weigh between 9 Kg and 25 Kg shall be mechanically attached to the suspension system. Two slack wires shall be attached from the housing to structure.

3. Air terminals in excess of 25kg. shall be directly supported to structure by approved hangers.

• Sprinkler heads and other penetrations shall have 10mm clearance on all sides.

WHAT IS COVERED?

USG Middle East warrants that the following ceiling products will be free from defects in materials and workmanship at the time of manufacture:

USG Middle East Donn[®] Brand and Quadra suspension systems **USG Middle East ceiling panels**

USG Middle East Celebretto Specialty Ceiling range

- independent laboratory. USG ME Donn[®] Suspension System ("Sag Warranty").
- ("Mold and Mildew Warranty").
- ("USG Radar™ Corrosive Chemical Warrantv").

HOW LONG DOES COVERAGE LAST?

which run from the date of original purchase:

Defects in Materials and Workmanship at Time of Manufacture

USG ME Donn[®] Brand Suspension System and USG ME Sof panels with ClimaPlus™ performance, when used together

USG ME Donn[®] Brand Suspension System and USG ME Gy

panels or Skynest Wood Wool panels, when used together

USG ME Donn[®] Brand Suspension System and Quadra Saf

USG ME panels with *ClimaPlus*[™] performance *alone*

USG ME Celebretto Specialty Ceilings and USG ME Acousti

Rust Warranty for USG ME Donn® Brand Suspension System

Sag Warranty for panels with ClimaPlus™ performance wh USG ME Donn[®] Brand Suspension System

Mold and Mildew Warranty for USG ME ceiling panels with performance

USG Radar[™] Corrosive Chemical Warranty

WHO IS COVERED?

subsequent owner of the building during the applicable warranty period.

WHAT WILL USG ME DO?

products under warranty. Replacement of nonconforming products under warranty shall constitute the sole and total obligation of USG ME. USG ME shall not be responsible for any labor charges or other installation or replacement costs or for incidental or consequential damages of any nature whatsoever.

WHAT ARE THE CONDITIONS OF THIS WARRANTY? • All products must be installed and maintained in accordance with current USG ME written instructions in effect at the time of installation and with best industry practice, including the CISCA Handbook and ASTM C636, Standard Practice for Installation of Metal Ceiling Suspension Systems for Acoustical Tile and Lay-In Panels. Refer to quality assurance mentioned previously under USG Middle East Terms and conditions. • The products must always be protected from vibration, direct contact with water (including condensation), exposure to chemical fumes, excessive humidity, and excessive dust or dirt buildup, both before and after installation. Please note that USG ME Radar Ceramic ceiling panels with ClimaPlus™ performance can

- withstand exposure to chemical fumes.
- ME's written literature at the time of installation.
- installation that are outside the following limitations:

CEILING PRODUCTS 30-YEAR LIMITED WARRANTY

In addition, USG ME provides the following performance warranties for these products: • USG ME Donn® Suspension Systems are applied with a four-step coating process that outperforms in paint adhesion and corrosion resistance, as proven by industry-standard salt spray tests conducted by an

• USG ME ceiling panels and tiles with ClimaPlus™ performance shall not show visible sag when installed in a

• USG ME ceiling panels with ClimaPlus[™] performance shall be free from the growth of mold and mildew

• USG Radar[™] Ceramic ceiling panels with ClimaPlus[™] performance will withstand corrosive chemical fumes

The warranty periods vary depending upon whether the USG ME Donn[®] Suspension System is used with USG ME ceiling panels, or the products are used separately. Below are the periods of coverage,

	Panel or Tile	Suspension System
oft Fiber or Mineral Fiber	30 years	30 years
/psum Ceiling r	1 year	30 years
fe Ceiling Carrier alone	_	10 years
	10 years	_
tical Drywall Ceiling alone	5 years	_
em	_	30 years
nen used in a	30 years	-
h ClimaPlus™	30 years	_
	30 years	_

This limited warranty covers the original owner of the building at the time of installation and any

USG ME's liability under this limited warranty shall be, at USG ME's election, to replace the nonconforming

• The products may not be used in exterior applications unless and to the extent explicitly permitted in USG

• The products may not be exposed to temperature or humidity conditions prior to, during, and after

CEILING PRODUCTS 30-YEAR LIMITED WARRANTY

CEILING PRODUCTS 30-YEAR LIMITED WARRANTY

Product	Environmental Limitations
USG ME Radar™ Ceramic	16-40°C up to 100% RH*
ClimaPlus™ Performance Ceilings	16-40°C up to 95% RH
Standard Commercial Ceilings and Celebretto Specialty Ceilings	16-29°C up to 70% RH
USG Donn [®] Brand suspension system	16-40°C up to 95% RH
USG Donn® Brand AX™, ZXLA™ and the USG Drywall Suspension System	16-40°C up to 100% RH

*Please note that the Radar™ Ceramic Acoustical Ceiling Panels with ClimaPlus™ performance can withstand the referenced humidity conditions and exposure to steam so long as the product is installed with either AX™ or AXCE™ suspension systems.

For swimming pools, install only with AX™ or AXCE™ suspension systems. For outdoor soffits, canopies and parking garages, install with AXCE[™] suspension system (wind uplift should be considered).

- Ceiling panels must not be used to support any material, including insulation. Where insulation must be used, it should be no heavier than the following:
- 12.7 kg/m² for USG Sheetrock[®] and USG ME Skyrock Gypsum Panels Lay-In Gypsum Ceiling Panels
- 1.3 kg/m² for all other USG ME panels
- · Application of insulation should follow USG ME recommendations. Insulation must be applied perpendicular to the suspension cross tees with the suspension system supporting the weight of the insulation. Insulation is also not recommended for use in Firecode® applications unless specified and permitted by Underwriters Laboratories, Inc. Mold or mildew growth on insulation is not covered by this warranty.
- For all ceiling tiles with ClimaPlus™ performance (excluding USG Clean Room™ which is not covered by the Mold and Mildew Warranty), the ceilings must be maintained to avoid excessive dirt or dust buildup that would provide a medium for microbial growth on these panels or tiles. Microbial protection does not extend beyond the treated surface as received from the factory, and does not protect other materials that contact the treated surface such as insulation materials.
- You must make a warranty claim within the time limits and manner described in the here after "How Do I Make A Warranty Claim?"

WHAT IS NOT COVERED?

- Damage or loss due to the failure to follow the terms and conditions of this limited warranty.
- USG Sheetrock[®] and USG ME Skyrock Gypsum Panels used with the USG ME Drywall Suspension System are not covered.
- Except for the Mold and Mildew Warranty on USG ME ceiling tiles and panels with ClimaPlus[™]
- performance, the growth of mold or bacteria is not covered by this warranty and is not the responsibility of USG ME. USG ME Clean Room and USG Sheetrock® and USG ME Skyrock Gypsum lay-in panels are not covered under the Mold and Mildew Warranty.
- Damage or loss caused by fire, water, accident, or by any form of abuse except normal wear and tear.
- · Damage or loss from vibrations or chemical fumes or where moisture comes in contact with the ceiling panel or tile as a result of a leaking roof, a sweating pipe, a leaking radiator, a flood, condensation on windows, other sources of condensation where dew points are reached, humidified air from the HVAC system, or any other similar causes.
- Rusting that occurs from building leaks or condensation.

Other important information about the Sag Warranty for panels and tile with ClimaPlus™ performance when used in a USG ME Donn[®] Suspension System: Sag resistance is measured under Standard Test Method for Strength Properties of Pre-fabricated Architectural Acoustical Tile or Lay-In Ceiling Panels (ASTM C367-05). The Test Method cautions (Section 17.3) that it "is not designed to establish the expected performance of the ceiling panels under field conditions of use, but only the sag properties for the specific temperature, humidity, exposure time and mounting conditions used in the test."

Neither this Test Method nor any other laboratory test we are aware of can predict long-term sag resistance. We do know that the higher the relative humidity and temperature, and the longer the time these conditions prevail, the more susceptible the ceiling panels are to sag. Nevertheless, USG ME has offered sag resistant ceiling panels for more than 10 years. This excellent field performance is expected because the formulations of both core and/or backing, depending on the particular panel, inherently impart sag resistance. Avoidance of extreme temperature and humidity conditions and regular cleaning will enhance sag resistance and all other performance attributes of the ceiling panels.

HOW DO I MAKE A WARRANTY CLAIM?	later than 3 days from the da should have been discovered applicable warranty period r warranty claim should includ receipts, invoices, or other ir information to Factory Of US Dammam 3426-4201, Kingdo Except to the extent express	ate the claimed problem or d. In addition, no claim may regardless of the date of dis de a brief description of the offormation indicating the da SG Middle East LTD. Co. 741 om of Saudi Arabia / market sly inconsistent with the term ect buyer of the products, ir	give USG ME written notice of your warranty claim no defect was discovered or by reasonable inspection be brought more than 3 days after the end of the covery of the alleged problem or defect. Your written problem, photographs if available, and any sales ate of purchase and installation. Please send this 0 (Wasil), Street #23, Cross 76, 2nd Industrial City, sting@usgme.com, info@usgme.com ms of this limited warranty, USG ME's terms and ncluding without limitation, any arbitration provision, this limited warranty.
WARRANTY	This warranty applies to pro Kingdom of Saudi Arabia.	ducts manufactured by Fac	tory of USG Middle East that are used in the
WARRANTY INFORMATION FOR PRODUCTS USED OUTSIDE OF THE KINGDOM OF SAUDI ARABIA	with any USG ME product w International Chamber of Co Saudi Arabia. All arbitrations	arranty shall be settled with ommerce. The seat of the ar s shall be conducted in Arak aty does not apply to USG N	IE products that are sold to, delivered to, or used by
PROJECTS DETAILS	Project Details:		
	Project Name:		
	Address:		
	country.		
	Products: Ceiling Panels		- Grids
	Date of Installation:		
	Ceiling System Contractor D	etails:	
	Name:		
	Address:		
	Date:	Signature	
	Factory of USG Middle East		
	Name:		
	Date:		

CEILING PANEL MAINTENANCE GUIDE

Choosing the best ceiling for your project can make all the difference. When maintenance is necessary, certain procedures should be followed to protect the appearance and high performance of acoustical panels.

CLEANING AND MAINTENANCE

CELEBRETTO METAL CEILING SOLUTIONS

PRODUCTS	CLEANING AND MAINTENANCE
Hook-On Corridor System - Hook On Island Hook On Intersecto Linear Track Torsion Spring Strip Ceiling Paraline Metal Baffles Crossing Baffles Quadra Cell Metal Canopies Expanded Metal Mesh ceilings Snap-In (Hinge Down) Geometrix Lay-In Metal Ceiling Clip-In Metal Ceiling	Panel can be cleaned easily with microfiber feather dust brush or vacuum to remove the visible dust. Use clean cloth and mild detergent and little water. Remove any obvious dirt before applying liquid cleaner. After cleaning each tile with the solution, the tile should be quickly dried with a dry and clean cloth before moving to the next tile. Do not clean with a damp sponge, and do not use acetate ammonia or highly concentrated chlorine, bromide or other harsh chemicals.

ACOUSTICAL DRYWALL CEILING

PRODUCTS	CLEANING AND MAINTENANCE
Ensemble™	General cleaning of dust and loose dirt may be easily achieved using a soft
Monosilent	brush or vacuum cleaner. Panels can be cleaned with an art gum eraser or
Skyrock Ecoblock - R6	dampened cloth or sponge containing as little water as possible.
Skyrock Ecoblock - R12	Panels should never be soaked or immersed in water.
Skyrock Ecoblock - R8-15-20	Cleaning can also be carried out by specialist contractors using proprietary
Skyrock Ecoblock - Q9	methods and chemicals. It is strongly recommended that a trial area be
Skyrock Ecoblock - Q12	cleaned to ensure that there is no detrimental effect on the ceiling panel.

SOFT FIBER PANEL LAMINATED WITH FACTORY APPLIED PAINTED FIBERGLASS SCRIM

PRODUCTS	CLEANING AND MAINTENANCE
Halcyon [™] Canopies	Panel can be cleaned easily with a soft brush or vacuum. To clean panel,
Tranquille	use a clean, white cloth with warm water or a mild detergent and wipe
Halcyon™	panel surface.
Louna™ Elite	Do not use acetate ammonia or highly concentrated chlorine, bromide or other harsh chemicals.
Louna™ Natural	
Louna™ Hi CAC	

SOFT FIBER PANEL LAMINATED WITH PREPAINTED FIBERGLASS SCRIM

PRODUCTS	CLEANING AND MAINTENANCE
Halcyon™ Black Louna™ Baffle Louna™ Elegant	Panel can be cleaned easily with a soft brush or vacuum. To clean panel, use HEPA vacuum filter to minimize air borne dust during the cleaning process. Care must be taken while vacuuming to avoid excessive pressure.
Louna™ Hi CAC Black	Use a blotting action to minimize potential damage of surface texture on ceiling and wall panels.

CEILING PANEL MAINTENANCE GUIDE

WOOD WOOL PANEL FINISHED WITH FACTORY APPLIED FINISH PAINT

PRODUCTS	CLEAN
Skynest Wood Wool Baffles	Panel o cleanin
Skynest Wood Wool Canopies	Care m
Skynest Wood Wool Exposed Grid	blottin panels cleanin
Skynest Wood Wool Ceiling Direct Mounting	Ciedfilf

MINERAL FIBER PANEL FINISHED WITH FACTORY-APPLIED WATER-BASED PAINT

PRODUCTS	CLEANI
Athena	Clean w
Cross Fissured	Fiber pa
Auratone Designer Series	microfik
Favia	in one c
Favia Acoustic	ceiling p
Olympia™	in water
Olympia Micro™	soapy w
Omni	remainii
Radar™ Skvlite Acoustic	
Taiga Taiga Perforated	

MINERAL FIBER PANEL LAMINATED WITH FIBERGLASS MEMBRANE AND FINISHED WITH FACTORY-APPLIED LATEX PAINT

PRODUCTS	CLEANI
Sonata	Panel ca a clean, surface.

MINERAL FIBER PANEL LAMINATED WITH EMBOSSED VINYL-FACED MEMBRANE

PRODUCTS	CLEANI
Sparta	Clean w ammoni May be mild soa possible off with

CERAMIC BONDED MINERAL FIBER PANEL FINISHED WITH FACTORY-APPLIED WATER-BASED PAINT

PRODUCTS	CLEANI
Radar™ Ceramic	Radar™ (repeated soft brus Fiber pai microfibe

NING AND MAINTENANCE

I can be cleaned easily with a soft brush or vacuum. Do not use liquid ing solution as it may harm the wood wool fiber.

must be taken while vacuuming to avoid excessive pressure. Use a ng action to minimize potential damage of surface texture on ceiling s. Use HEPA vacuum filter to minimize airborne dust during the ing process.

ING AND MAINTENANCE

with a soft brush or vacuum gently. Any dusting concerns for Mineral banels caused by punched perforations can be resolved by using a iber feather dust brush. Be certain to clean the mineral fiber panels direction only. This will prevent rubbing dust into the surface of the panel. May be cleaned with a moist cloth or a sponge dampened er containing mild soap. The cloth or sponge should contain as little water solution as possible. After washing panel face, any moisture ning should be wiped off with a dry cloth.

ING AND MAINTENANCE

an be cleaned easily with a soft brush or vacuum. To clean panel, use , white cloth with warm water or a mild detergent and wipe panel

ING AND MAINTENANCE

vith a damp sponge, mild detergent and water. Do not use acetate nia or highly concentrated chlorine, bromide or other harsh chemicals. cleaned with a moist cloth or a sponge dampened in water containing ap. The cloth or sponge should contain as little soapy water solution as e. After washing panel face, any moisture remaining should be wiped a dry cloth.

NG AND MAINTENANCE

Ceramic panels are less affected by moisture and will withstand d washings with mild detergents or germicidal cleaners. Clean with a Ish or vacuum gently. Any dusting concerns for Ceramic Bonded Mineral anels caused by punched perforations can be resolved by using a per feather dust brush.

CAST MINERAL FIBER WITH FACTORY APPLIED FINISH PAINT

PRODUCTS	CLEANING AND MAINTENANCE
Glacier™	Clean with a soft brush or vacuum gently. Any dusting concerns for Cast Mineral Fiber panels caused by punched perforations can be resolved by using a microfiber feather dust brush.
Sandrift™	Care must be taken while vacuuming to avoid excessive pressure. Use a blotting action to minimize potential damage of surface texture on ceiling panels.

GYPSUM CEILING PANEL FINISHED WITH FACTORY-APPLIED WATER-BASED PAINT

PRODUCTS	CLEANING AND MAINTENANCE
Painted	Clean with a damp sponge, mild detergent and water. Do not use acetate
Soundblock - R6	ammonia or highly concentrated chlorine, bromide or other harsh chemicals.
Soundblock - R8-15-20	
Soundblock - Q3	
Soundblock - Q9	
Soundblock - Q12	

GYPSUM CEILING PANEL LAMINATED WITH EMBOSSED VINYL-FACED MEMBRANE

PRODUCTS	CLEANING AND MAINTENANCE
Shades Soundblock -R6	Clean with a damp sponge, mild detergent and water. Do not use acetate
Soundblock - R8-15-20	ammonia or highly concentrated chlorine, bromide or other harsh chemicals. May be cleaned with a moist cloth or a sponge dampened in water containing
Soundblock - Q3 Soundblock - Q9	mild soap. The cloth or sponge should contain as little soapy water solution as possible. After washing panel face, any moisture remaining should be wiped
Soundblock - Q12	off with a dry cloth.

HEALTHCARE CEILINGS

PRODUCTS	CLEANING AND MAINTENANCE
Clean Room™ Skylite Clean	Remove any obvious dirt before applying liquid cleaner. Panel can be disinfected by lightly spraying the surface and wiping with a clean white
Taiga Hygiene	cloth. Acceptable colorless disinfectants include Hydrogen peroxide,
Halcyon™ Healthcare	Isopropyl alcohol, quaternary ammonium or sodium hypochlorite.
Sonata Healthcare	instructions.
Louna™ Hygiene	Do not use acetate ammonia or highly concentrated chlorine, bromide or other harsh chemicals. Always follow the EPA's and CDC's latest Release Guidance for Cleaning and
	Disinfecting ceilings panels for healthcare applications.

SUSPENDED CEILING SYSTEM

PRODUCTS	CLEANING AND MAINTENANCE
DONN® Brand Acoustical Suspension System	Remove panel material and perform any necessary cleaning maintenance with non-solvent based commercial cleaner.
Quadra Safe Ceiling Carrier	Immediately remove any corrosive substances or chemicals that would harm painted finishes (i.e. wallpaper adhesives). Clean with a damp sponge, mild detergent and water. Do not use acetate ammonia or highly concentrated chlorine, bromide or other harsh chemicals.

CEILING PANEL MAINTENANCE GUIDE

PAINTING AND PANELS: RETOUCHING

Ceiling panels may be touched-up by spraying a thinned, non-bridging vinyl-acrylic flat wall paint. However, USG ME cannot be responsible for the finished appearance or performance for the field-painted ceiling's panels. USG ME cannot guarantee that the published surface burning characteristics, fire resistance ratings, acoustical performance, dimensional stability, sag, or light reflectance performance will remain the same after repainting.

All warranties will be voided by field painting. When painting acoustical materials, the painter should be very careful not to close up the perforations or fissures in the material. It is through these openings in the surface that sound waves enter the body of the acoustical material and are absorbed. Care should be taken that these perforations are not clogged. Spray painting will result in a more uniform coating on embossed or irregular surfaces.

Field painting of vinyl-faced products is not recommended. Please consult the USG ME Technical Department for expert advice and recommendations.

GRIDS AND SUSPENSIONS:

Touch up all minor scratches and spots, as acceptable, or replace damaged sections when touch-up is not permitted. Repainting of suspension member shall be with a high-quality solvent base enamel paint and applied as recommended by paint manufacturer.

DISCLAIMER

- product for use and efficacy.
- the ceiling tiles.
- Cleaning is only recommended for the finished face of the board.
- integrity.
- cleaner and cleaning equipment.

• Cleaning conditions and aesthetics may be impacted by additional site conditions. These instructions pertain only to the maintenance of the aesthetics and integrity of USG Middle East ceiling systems. Please consult the manufacturer's instructions and guidance regarding any cleaning product or disinfectant

• It is recommended that only clear cleaners be used, as dyed liquids can permanently discolor the finish of

• The panels should never be soaked in water or other liquids, as this can have an adverse effect on board

• Use the safety recommendations for gloves and eye protection that are given by the manufacturer of the





/usgme



Hannan and a state of the state

FIND US ON FACEBOOK /usgme

FOLLOW US ON INSTAGRAM /usg_me



 \overline{O}

FOLLOW US ON TWITTER /usg_me



SEE US ON YOUTUBE /USG Middle East



MESSAGE US ON WHATSAPP /+966 92 003 5672

FACTORY OF USG MIDDLE EAST LTD. CO.

7410 (Wasil), Street #23, Cross 76 2nd Industrial City, Dammam 34326-4201 Kingdom of Saudi Arabia

CUSTOMER SERVICE

t +966 13 812 0995 +966 13 812 1029 f info@usgme.com www.usgme.com

WEBSITE

www.usgme.com



WHATSAPP +966 92 003 5672

